



Count of Women

591

Count of Men

889

Average Age

36,92

Average Monthly
Income

6,50K

Count of Employee

1480

Attrition Rate(%)

0,16

Attrition Count

238


High Performer Attrition

37

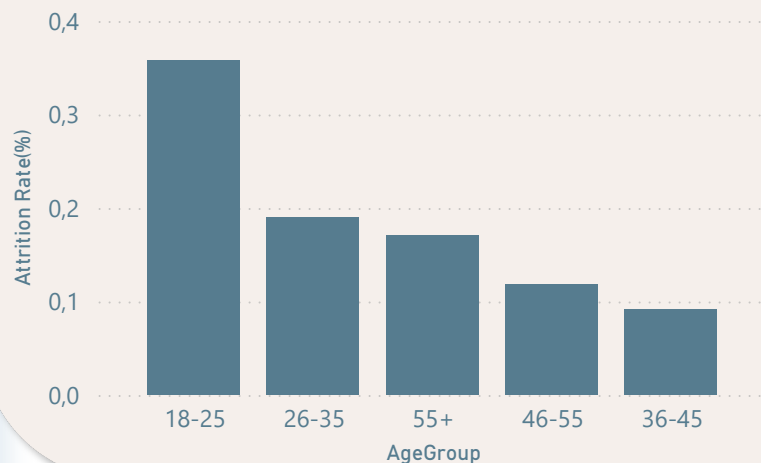
Age

18

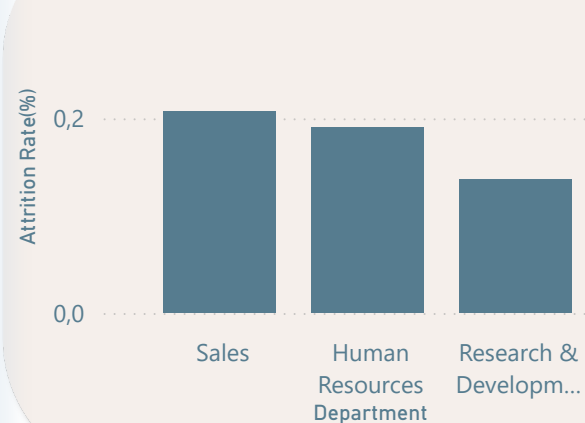
60



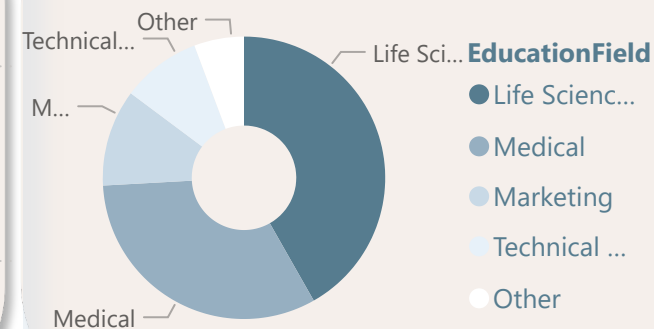
Attrition Rate (%) by Age Group



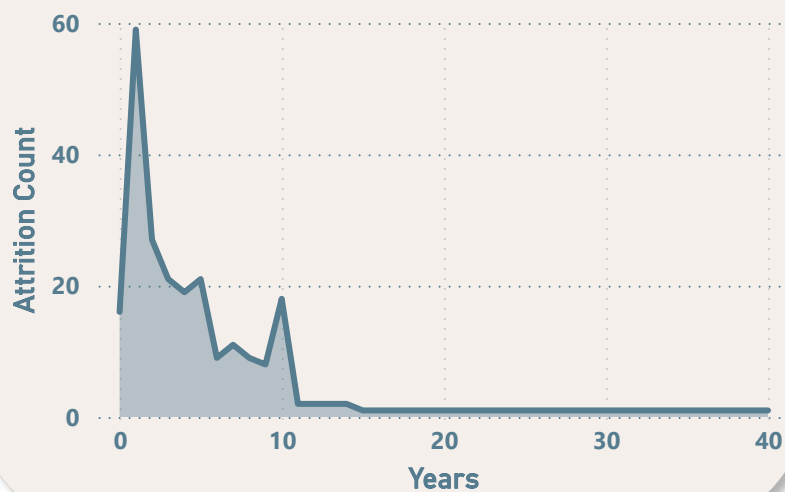
Attrition Rate(%) by Department



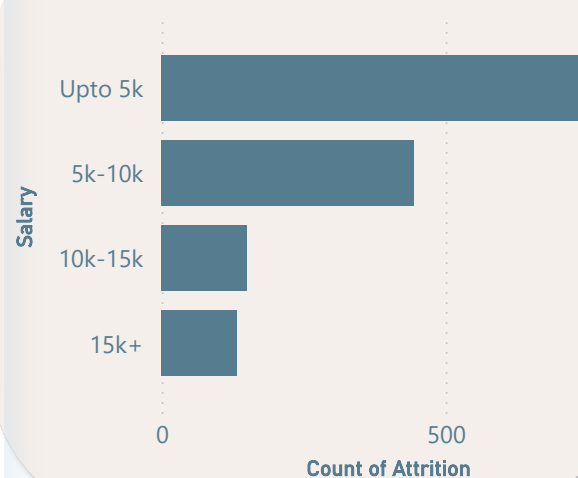
Count of Attrition by Education



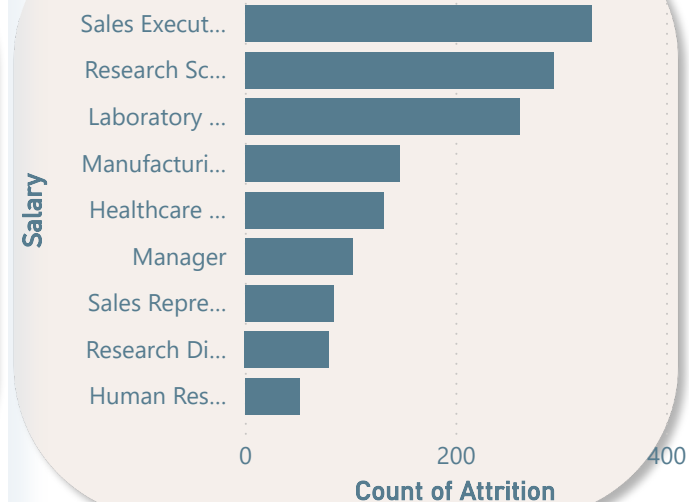
Attrition Count by Years at Company



Count of Attrition by Salary



Count of Attrition by Job Role





Count of Women

591

Count of Men

889

Average Age

36,92

Average Monthly
Income

6,50K

Count of Employee

1480

Attrition Rate(%)

0,16

Attrition Count

238

High Performer Attrition

37

Age

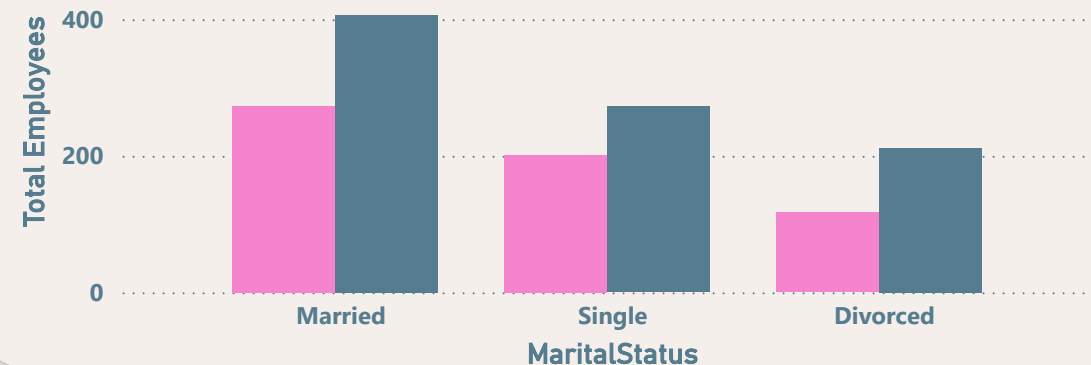
18

60

Job Role	1	2	3	4	Total
Healthcare Representative	27	19	43	43	132
Human Resources	10	16	13	13	52
Laboratory Technician	56	48	76	81	261
Manager	21	21	27	33	102
Manufacturing Director	27	33	49	38	147
Research Director	15	16	27	22	80
Research Scientist	55	53	90	95	293
Sales Executive	70	55	91	113	329
Sales Representative	12	21	28	23	84
Total	293	282	444	461	1480

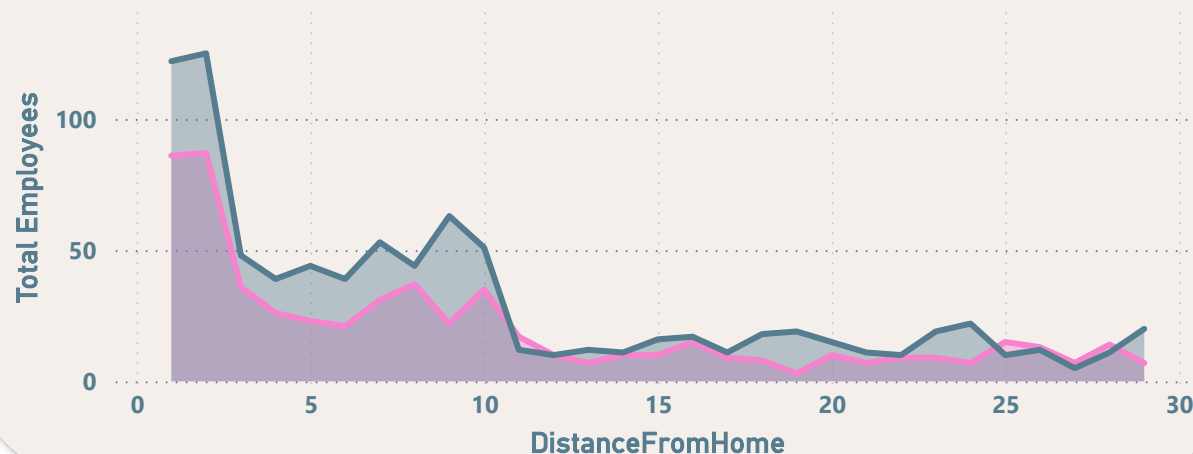
Total Employees by MaritalStatus and Gender

Gender ● Female ● Male



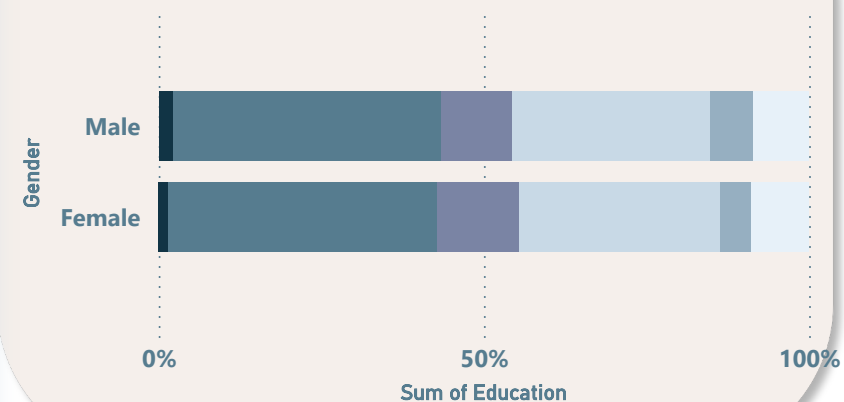
Total Employees by DistanceFromHome and Gender

Gender ● Female ● Male



Sum of Education by Gender and EducationField

EducationField ● Human Re... ● Life Scien... ● Marketing ● Medical



6,50K

Average Monthly Income

17K

Sum of TotalWorkingYears

Total Employees by Gender

