



FIIX - Hướng dẫn tạo trang Fiix Free Version

Avenue – Fiix Team

fiix

A ROCKWELL AUTOMATION COMPANY

I. GIỚI THIỆU

Đây là tài liệu hướng dẫn tạo 1 hệ thống Fiix CMMS phiên bản dùng thử.
Nếu cần giải đáp thắc mắc, vui lòng liên hệ theo thông tin ở trang cuối.

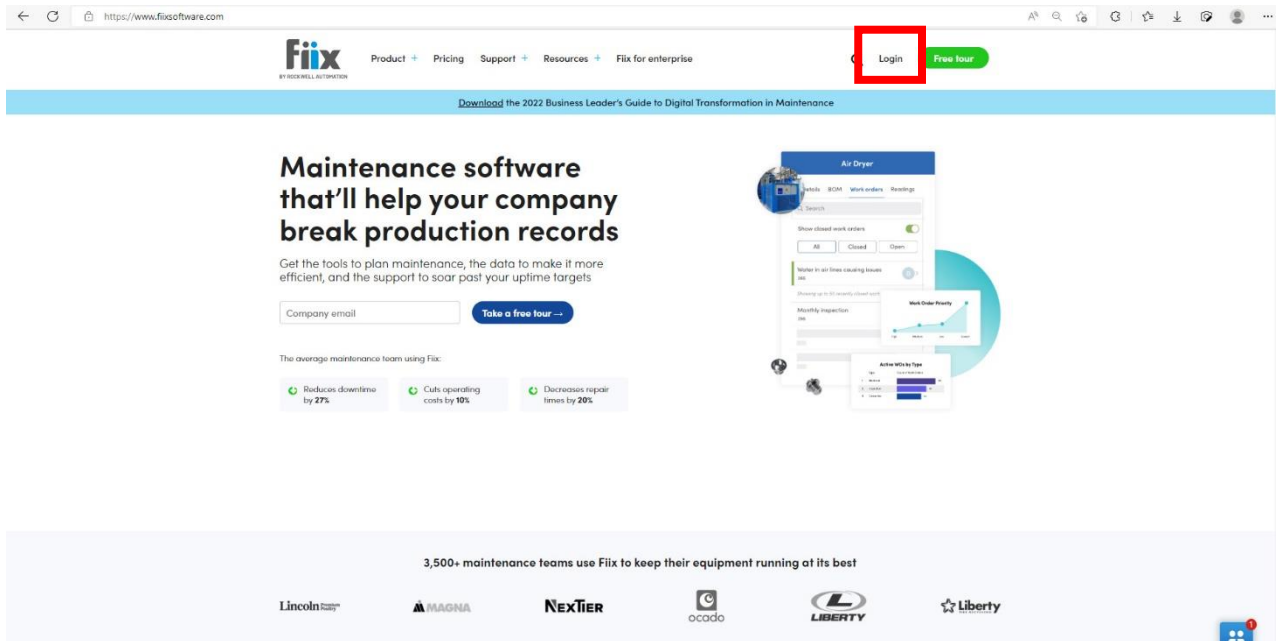
II. CHUẨN BỊ

Trước khi thực hiện cài đặt, hãy đảm bảo máy tính của bạn đạt được các điều kiện theo đường dẫn sau:

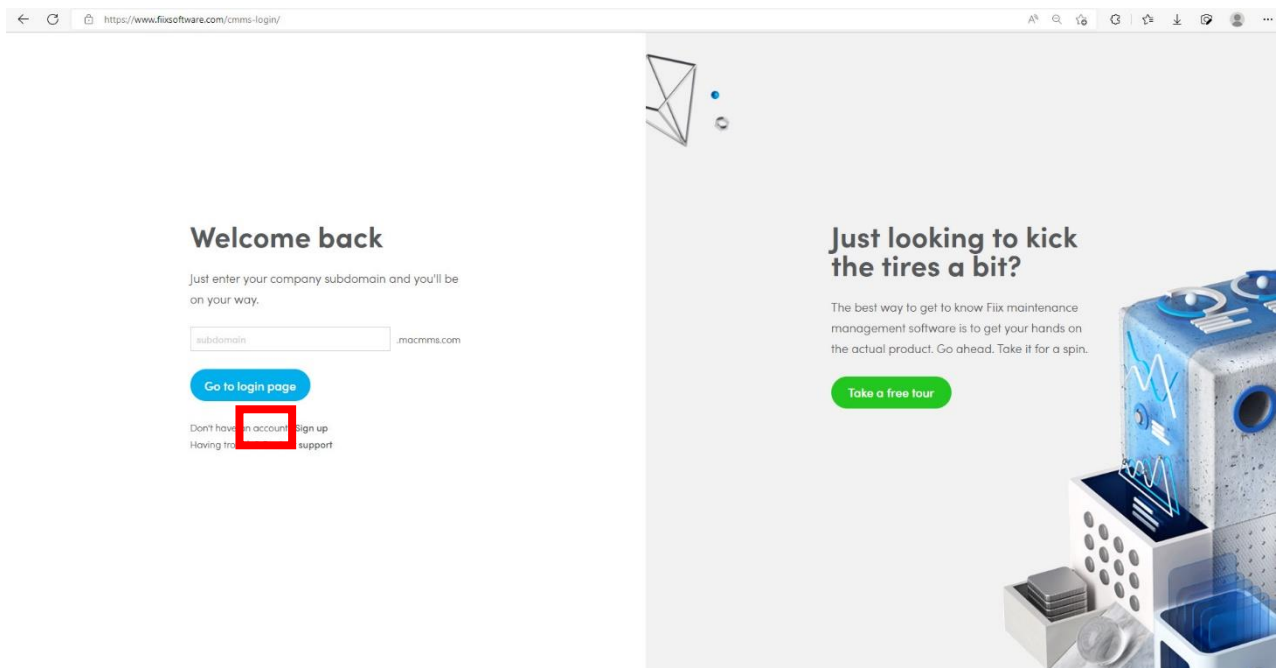
[Technical requirements – Help Center \(fiixsoftware.com\)](https://fiixsoftware.com/help-center/technical-requirements)

III. THỰC HIỆN

1. Truy cập vào <https://www.fiixsoftware.com/>
2. Chọn Login



3. Chọn Sign up



4. Chọn Sign up

The screenshot shows the Fiix pricing page with the following details:

- Free Plan:** \$0. Features include 25 active PMs, unlimited service requests, work orders, downtime tracking, asset management, mobile app, inventory, parts, supplies, and calendar. A red box highlights the "Sign up" button.
- Basic Plan:** \$45. Features include unlimited PMs, reports, report schedule, user certification, tracking, access to success team, email support, phone support, and pass/fail inspection.
- Professional Plan:** \$75. Features include multi-site management, fix forecast, purchasing & RFQs, nested PMs, multi-asset work orders, inventory cycle counts, advanced notifications, custom analytics & reports.
- Enterprise Plan:** Custom Pricing. Features include failure codes, customizable interface, customized workflow, fix integration hub, custom API integrations, E-Signatures, audit log, and single sign-on.

Below the plans is a table for "Work order management" features:

Feature	Free	Basic	Professional	Enterprise
Unlimited work requests	✓	✓	✓	✓
Unlimited work orders	✓	✓	✓	✓
Preventive maintenance scheduler	✓	✓	✓	✓

5. Điền đầy đủ các thông tin vào form. Chọn Continue to your free CMMS

The screenshot shows the Fiix sign-up form with the following fields:

- First name: Trong
- Last name: Ha
- Email: trong.ha@avenue-net.com
- Phone number: 0941410361
- Company name: Avenue
- City: Ho Chi Minh
- State / province:
- Zip / postal code: 70000
- Country: United States
- How many people are on your maintenance team?: 4-5
- Captcha: mb8wc

A red box highlights the entire form area, and a green box highlights the "Continue to your free CMMS" button at the bottom.

6. Điền đầy đủ các thông tin vào form. Chọn **Finish your setup**

fiix BY ROCKWELL AUTOMATION

Set up your CMMS
We just need a few details to finish this up.

1. Create your CMMS home address
This is where you will be going to log in to your CMMS. We suggest you use your company name.
fiix-avenue-demo .macmms.com

2. Localize your CMMS
Time Zone: GMT+7:00 Indochina Time (ICT)
Language: English (en-us)

3. Choose your password
Your login name will be ngthiaphan091299@gmail.com
Password: [input] Confirm Password: [input]
Password strength: [progress bar] That's not bad

Finish your setup

7. Bạn đã đăng ký thành công. Chọn **Get started** để tiếp tục

8. Đăng nhập với Email đã nhập ở bước 5 và mật khẩu ở bước 7

fiix BY ROCKWELL AUTOMATION

Congrats you're ready to go!

Your CMMS is now set up and localized. Just login with the button below using your username (ngthiaphan091299@gmail.com) and the password you've chosen. We will also send you an email with this information in case you forget. It's that easy.

Get started

fiix BY ROCKWELL AUTOMATION

Log in to Avenue

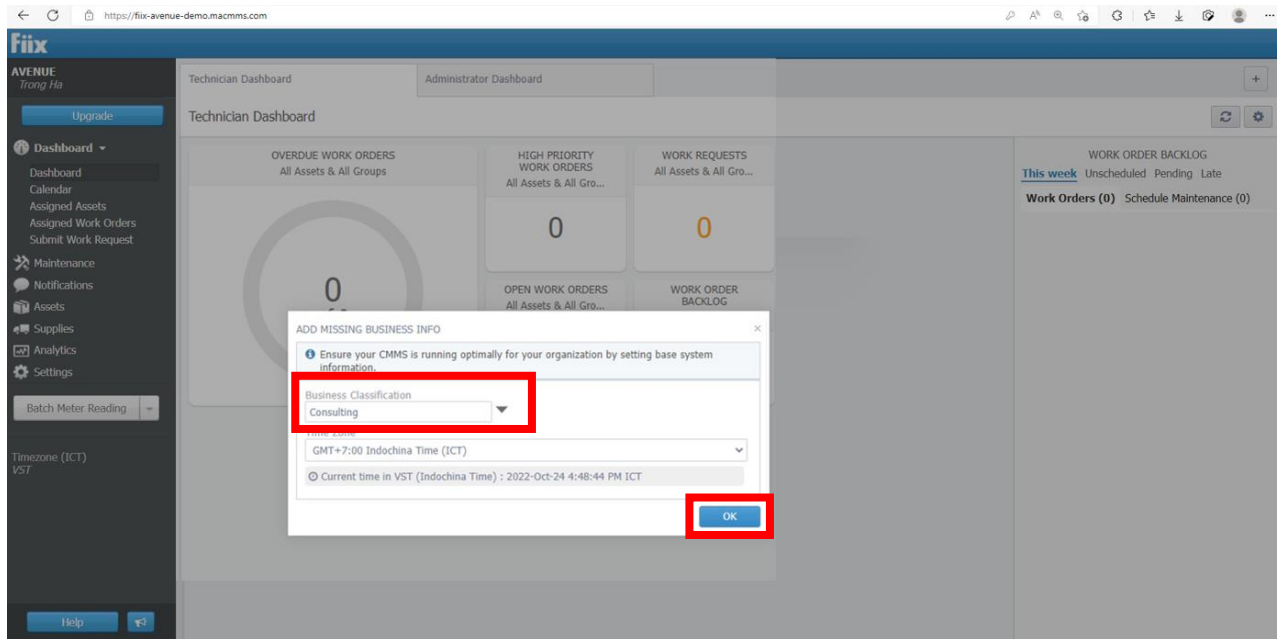
Email *
trong.ha@avenue-net.com

Password *
[input]

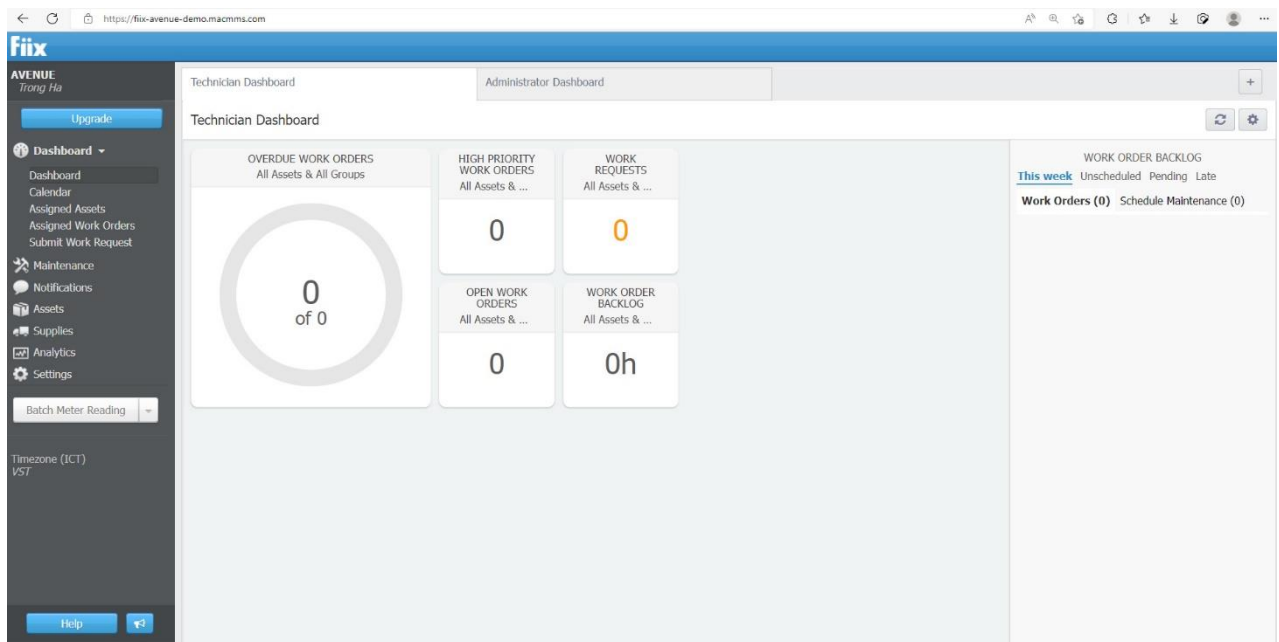
Continue

[Forgot your password?](#)

9. Lần đầu đăng nhập vào hệ thống, bạn cần chọn loại hình kinh doanh của mình (có thể bỏ qua và bổ sung sau)



Hoàn thành. Bạn đã tạo Fiix CMMS thành công



LIÊN HỆ HỖ TRỢ

Gửi email tới: [**fiix@avenue-net.com**](mailto:fiix@avenue-net.com)

Xem thêm về chúng tôi : [**https://avenue-net.com**](https://avenue-net.com)

[**https://fiixsoftware.com**](https://fiixsoftware.com)

Hoặc quét mã QR bên dưới:

