

RETAIL TRANSACTION DASHBOARD

category

payment_met...

Pilih rentang tan...

Revenue

8,7 M

Customer

4,0 rb

Profit

\$2,03 M

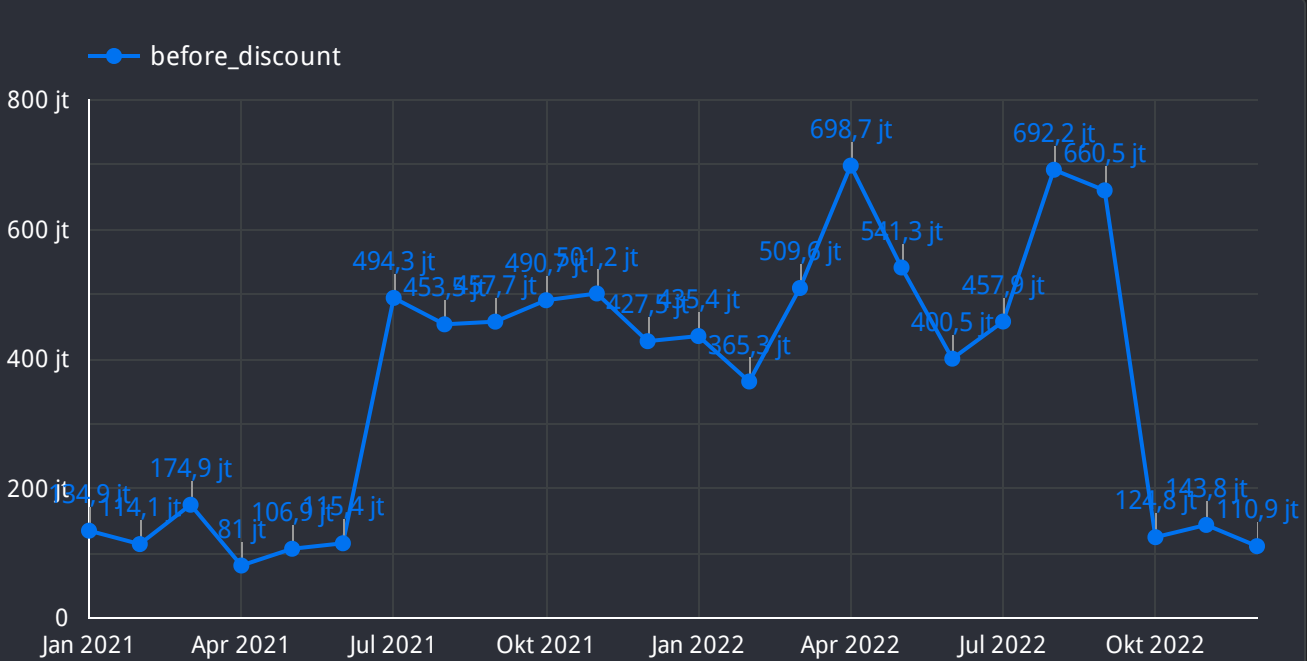
Discount

\$33,83 jt

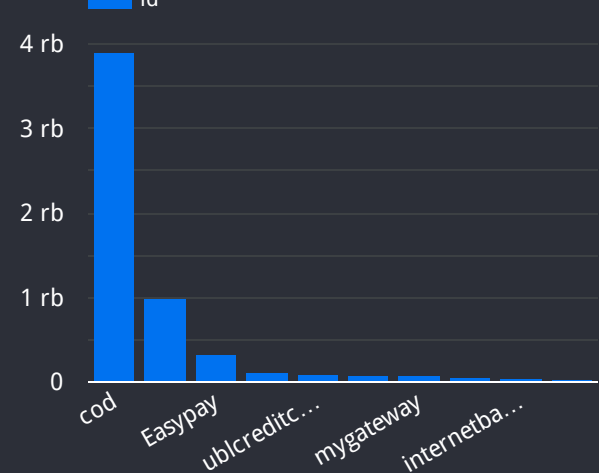
Quantity

13,6 rb

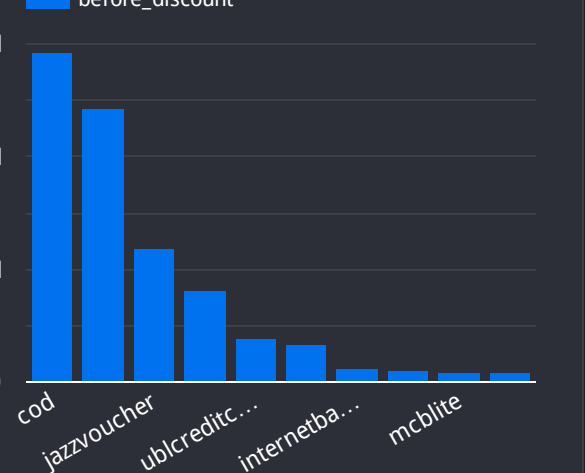
Revenue Tren



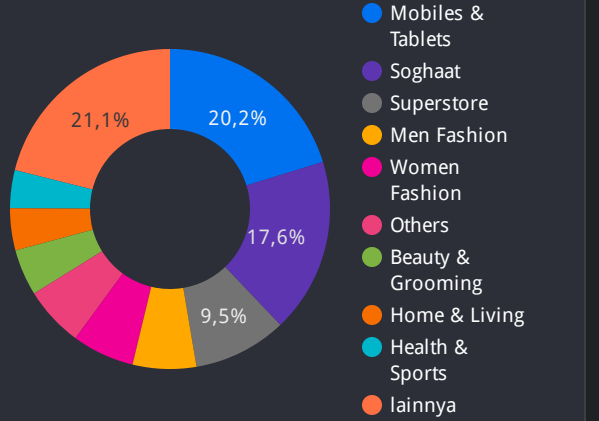
Payment metode usage



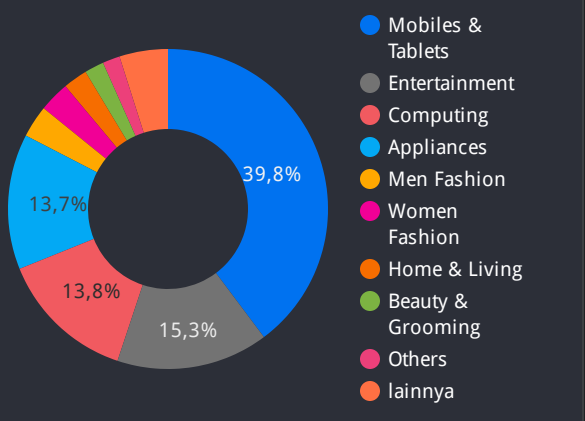
Revenue by payment metode



Revenue by category



Quantity sold by category



Revenue againts by profit by category

Semua											
Mobiles & Tablets					Entertainment		Computing		Appliances		
IDROID_BALRX7-Gold	sam...	Ap...	iP...	A...	Appl...	samsun...	Sam...	MACBOOK...	Ap...	A...	yamah...
					iPho...	GMZV_P...	S...	MAC...			R...
	H...	Leno...	Ap...	Apple i...	cc...	Sam...	S...	MAC...			clo...
	ipho...	Hu...	A...	cc...	Sa...	Sa...	PS...	le...			A...
samsungG...	Sa...	Sam...	iP...	I...	sa...	Sa...		HP_M...	I...	I...	AP...
Apple iPho...	cc...	cc...	C...	i...	Sa...	Sa...		len...			Men F...
	I...	H...	Ap...	i...	C...			Ap...			Others
	s...	s...	S...	S...	S...	so...		le...			Wome...
iphone_7-	ipho...	infi...	S...	In...	C...	S...		H...			Beau...
											Home...
											Healt...
											Sup...

Prouduct details summary

	sku_name	revenue ▾	qty_order...	discount_amo...	profit
1.	IDROID_BALRX7-Gold	1.037.504.000	2.000	0	132.240.000
2.	samsungGALAXY S-7 EDGE 32G...	188.106.238	41	440.800	21.687.360
3.	MACBOOK PRO 15-INCH 2.2G...	177.190.000	13	0	63.788.400
4.	iphone_7-128GB-wof-Matt Black	130.456.732	23	58.000	16.720.356
5.	Apple iPhone 6S Plus 16GB Silver	129.997.720	26	0	24.619.608
6.	iphone_7-128GB-wof-Jet Black	118.927.086	21	0	20.374.704
—	-----	-----	--		
				1 - 100 / 3202	< >

Customer details summary

	customer_id	revenue ▾	qty_ordered	discount_amo...	profit
1.	C206125L	520.122.250	1.010	0	66.519.620
2.	C460487L	518.752.000	1.000	0	66.120.000
3.	C378684L	122.152.408	33	0	31.572.474
4.	C492850L	114.752.710	47	440.800	29.353.162
5.	C374672L	109.412.998	71	0	26.888.858
6.	C200115L	102.398.478	33	0	24.867.442
—	-----	-----	--		
				1 - 100 / 3998	< >