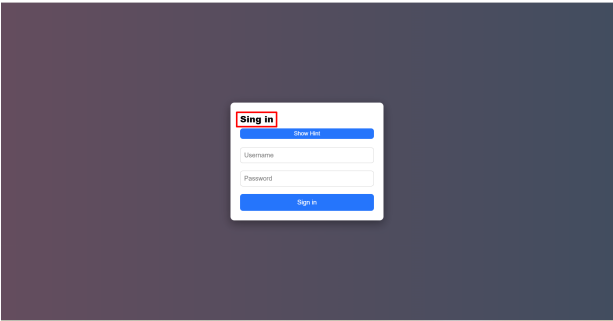
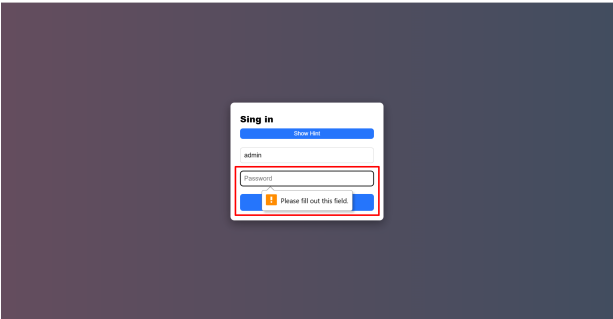
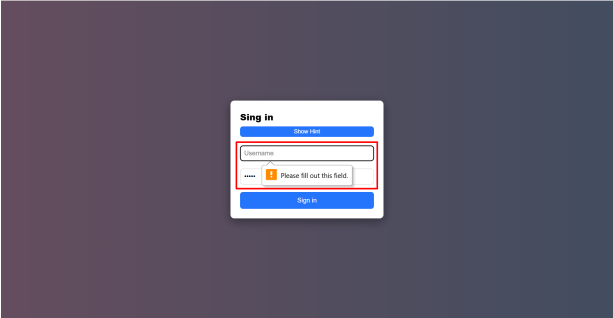
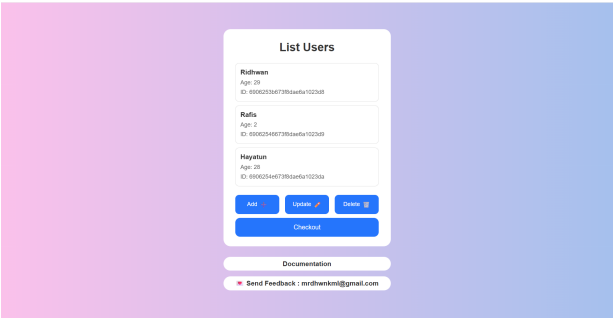
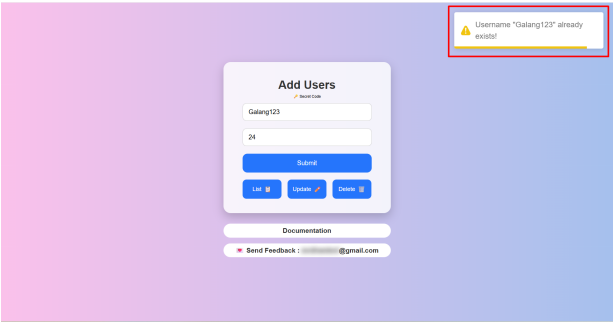


No	Menu	Scenario	Start Date (DD/MM/YYYY)	End Date (DD/MM/YYYY)	Status	Capture
TC 001	Login	Pengecekan Header pada halaman Login	04/12/2025	04/12/2025	Bug	
TC 002	Login	Input Username dengan Alfanumerik	04/12/2025	04/12/2025	Done	
TC 003	Login	Login tanpa mengisi Password	04/12/2025	04/12/2025	Done	

TC 004	Login	Login tanpa mengisi Username	04/12/2025	04/12/2025	Done	
TC 005	Login	Login dengan menggunakan Username dan Password yang benar	04/12/2025	04/12/2025	Done	
TC 006	Login	Login dengan menggunakan Username dan Password yang salah	04/12/2025	04/12/2025	Done	

TC 007	Add Users	Input Username dengan Alfanumerik	04/12/2025	04/12/2025	Bug	
TC 008	Add Users	Input Age dengan Alfabet	04/12/2025	04/12/2025	Done	
TC 009	Add Users	Input Age dibawah angka 0	04/12/2025	04/12/2025	Bug	

TC 010	Add Users	Submit tanpa mengisi Username	04/12/2025	04/12/2025	Done	
TC 011	Add Users	Submit tanpa mengisi Age	04/12/2025	04/12/2025	Done	
TC 012	Add Users	Submit dengan mengisi Username dan Age	04/12/2025	04/12/2025	Done	

TC 013	Add Users	Tambah User dengan Username yang sudah terdaftar	04/12/2025	04/12/2025	Done	 The screenshot shows a web application interface with a pink-to-blue gradient background. In the center is a white 'Add Users' form. The form has a title 'Add Users' with a small orange icon. Below the title are two input fields: the first contains 'Galang123' and the second contains '24'. There is a blue 'Submit' button below the inputs. At the bottom of the form are three smaller buttons: 'List', 'Update', and 'Delete', each with a small icon. Below the form is a 'Documentation' section with a link 'Send Feedback : @gmail.com'. In the top right corner of the screenshot, a red rectangular box highlights a yellow error message that says 'Username "Galang123" already exists!'.
--------	-----------	--	------------	------------	------	--