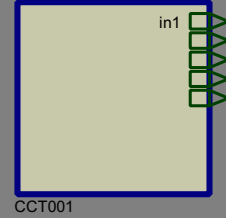
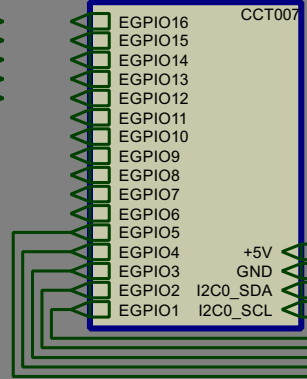


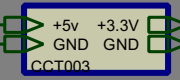
## SENSORS



## GPIO EXTENSION



## LDO CIRCUIT



## MPU-6050 CIRCUIT



J16



J14



J17



J15



J18



J23



J22



J1



J6



J2



J7



J3



J8



J4



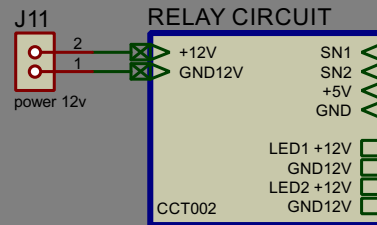
J9



J10



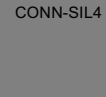
## RELAY CIRCUIT



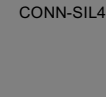
J11



J26



J21



J12



J13

