

Nama : Fina Tri Lestari
Kelas : TI.18.D6
Nim : 311810124

TUGAS PERTEMUAN KE-14 (Teknologi Web)

1. Table user

The screenshot displays the phpMyAdmin interface for the 'latihantekweb1' database. The 'Table: user' structure is shown with the following columns:

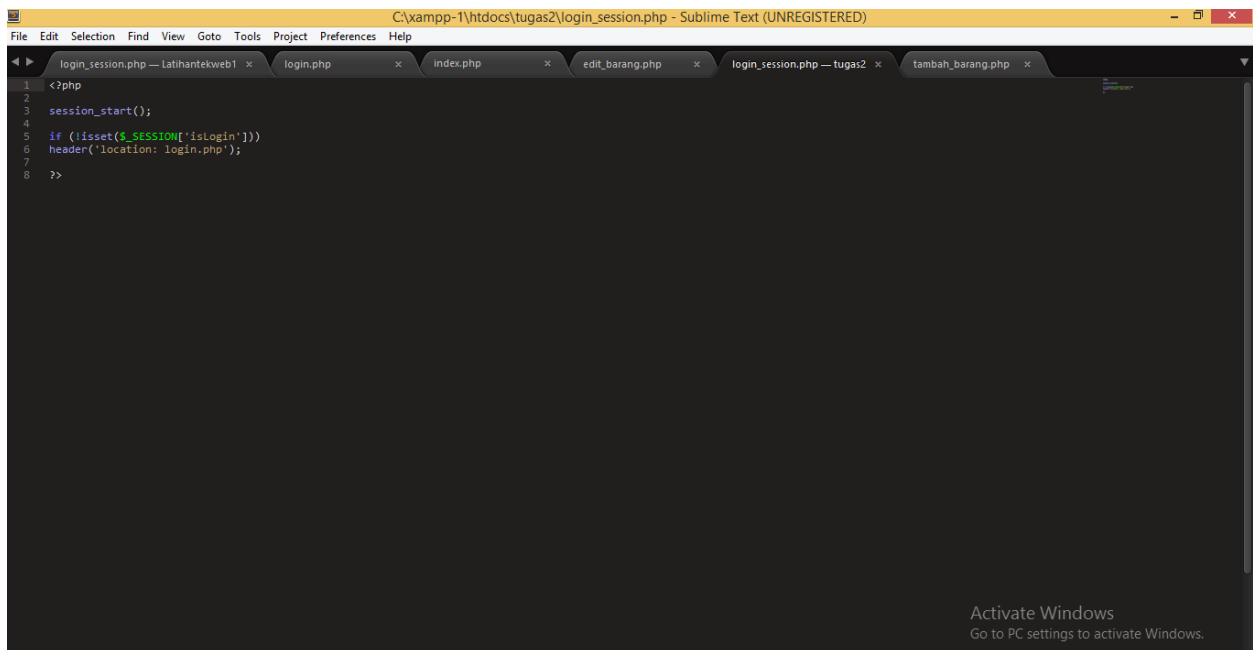
#	Name	Type	Collation	Attributes	Null	Default	Comments	Extra	Action
1	id	int(10)			No	None			Change Drop More
2	username	varchar(50)	utf8mb4_general_ci		No	None			Change Drop More
3	password	int(50)			No	None			Change Drop More

The 'id' column is marked as the primary key. Below the column list, there are options to 'Check all', 'With selected', 'Browse', 'Change', 'Drop', 'Primary', 'Unique', 'Index', 'Fulltext', and 'Add to central columns'. The 'Indexes' section shows a primary index on the 'id' column.

Activate Windows
Go to PC settings to activate Windows

2. Login_session.php

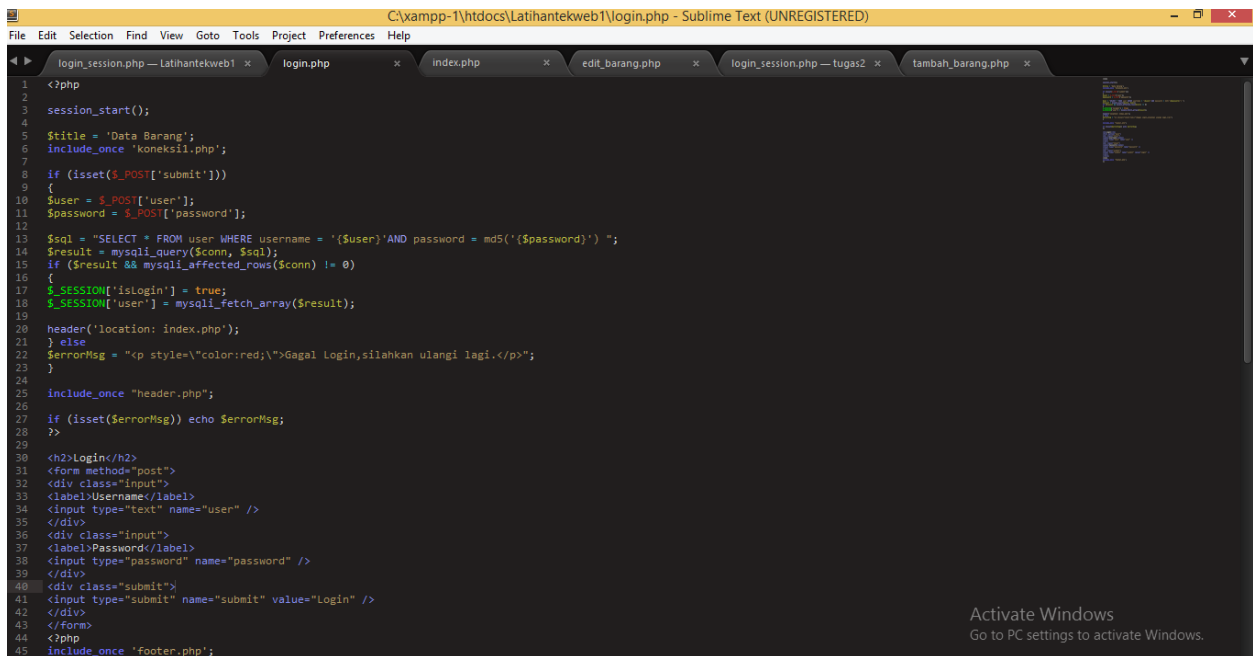
Input :



```
1 <?php
2
3 session_start();
4
5 if (!isset($_SESSION['islogin']))
6 header('location: login.php');
7
8 ?>
```

3. Login.php

Input :



```
1 <?php
2
3 session_start();
4
5 $title = 'Data Barang';
6 include_once 'koneksi.php';
7
8 if (isset($_POST['submit']))
9 {
10 $user = $_POST['user'];
11 $password = $_POST['password'];
12
13 $sql = "SELECT * FROM user WHERE username = '{$user}' AND password = md5('{$password}') ";
14 $result = mysqli_query($conn, $sql);
15 if ($result && mysqli_affected_rows($conn) != 0)
16 {
17 $_SESSION['islogin'] = true;
18 $_SESSION['user'] = mysqli_fetch_array($result);
19
20 header('location: index.php');
21 } else
22 $errorMsg = "<p style='color:red;'>Gagal login, silahkan ulangi lagi.</p>";
23 }
24
25 include_once "header.php";
26
27 if (isset($errorMsg)) echo $errorMsg;
28
29
30 <h2>Login</h2>
31 <form method="post">
32 <div class="input">
33 <label>Username</label>
34 <input type="text" name="user" />
35 </div>
36 <div class="input">
37 <label>Password</label>
38 <input type="password" name="password" />
39 </div>
40 <div class="submit">
41 <input type="submit" name="submit" value="Login" />
42 </div>
43 </form>
44
45 <?php
46 include_once "footer.php";
```

Output :

localhost/latihantekweb1/login.php 90%

Data Barang

Login

Username

Password

Login

Activate Windows
Go to PC settings to activate Windows.

Input username dan password :

localhost/latihantekweb1/login.php 90%

Data Barang

Login

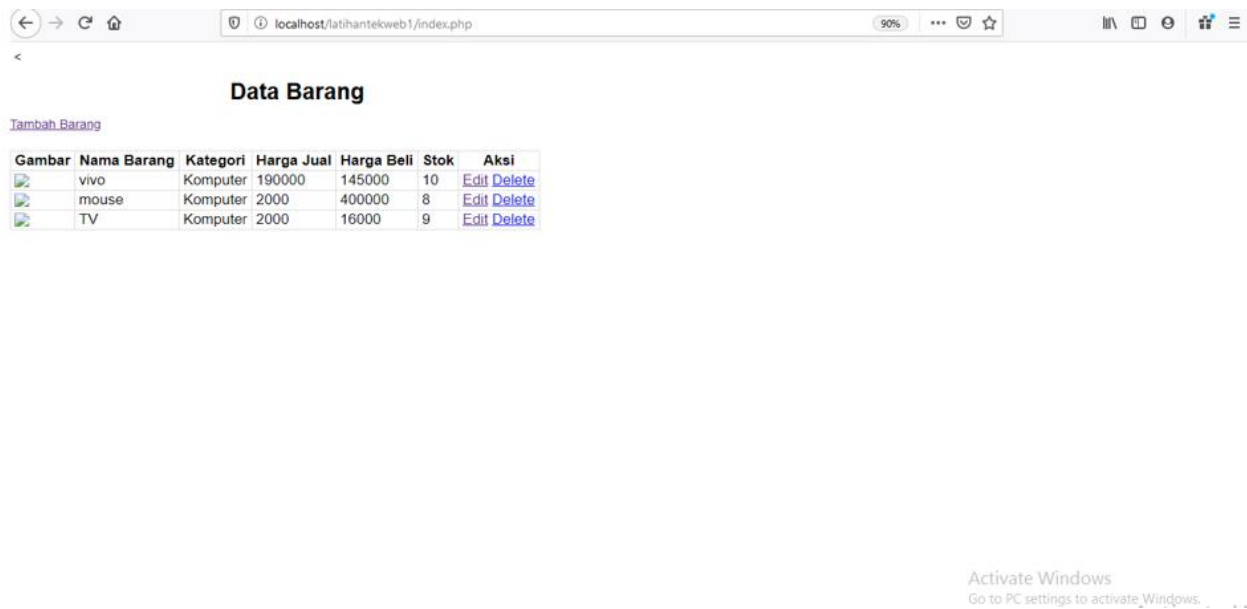
Username

Password

Login




Activate Windows
Go to PC settings to activate Windows.

Setelah input username dan password :



Data Barang

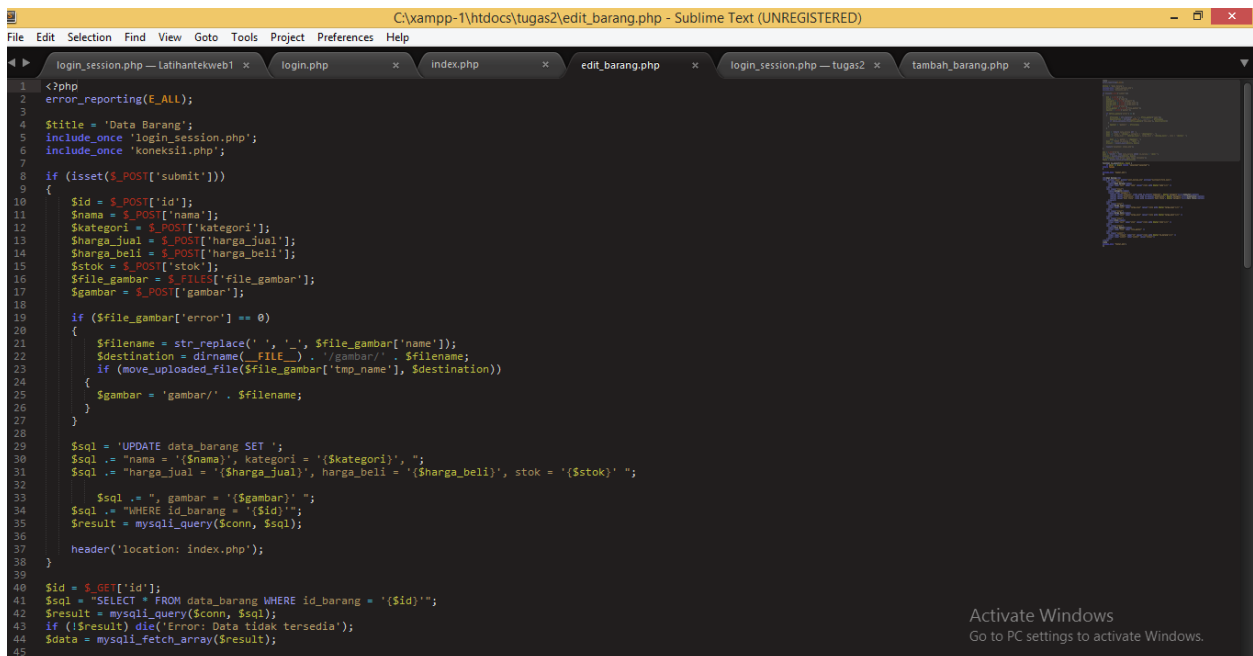
[Tambah Barang](#)

Gambar	Nama Barang	Kategori	Harga Jual	Harga Beli	Stok	Aksi
	vivo	Komputer	190000	145000	10	Edit Delete
	mouse	Komputer	2000	400000	8	Edit Delete
	TV	Komputer	2000	16000	9	Edit Delete

Activate Windows
Go to PC settings to activate Windows.

4. Edit_barang.php

Input :



```
<?php
error_reporting(E_ALL);

$title = 'Data Barang';
include_once 'login_session.php';
include_once 'koneksi.php';

if (isset($_POST['submit']))
{
    $id = $_POST['id'];
    $nama = $_POST['nama'];
    $kategori = $_POST['kategori'];
    $harga_jual = $_POST['harga_jual'];
    $harga_beli = $_POST['harga_beli'];
    $stok = $_POST['stok'];
    $file_gambar = $_FILES['file_gambar'];
    $gambar = $_POST['gambar'];

    if ($file_gambar['error'] == 0)
    {
        $filename = str_replace(' ', '-', $file_gambar['name']);
        $destination = dirname($_FILE_) . '/gambar/' . $filename;
        if (move_uploaded_file($file_gambar['tmp_name'], $destination))
        {
            $gambar = 'gambar/' . $filename;
        }
    }

    $sql = 'UPDATE data_barang SET ' ;
    $sql .= "nama = '{$nama}', kategori = '{$kategori}', " ;
    $sql .= "harga_jual = '{$harga_jual}', harga_beli = '{$harga_beli}', stok = '{$stok}' " ;
    $sql .= ", gambar = '{$gambar}' " ;
    $sql .= "WHERE id_barang = '{$id}'";
    $result = mysqli_query($conn, $sql);

    header('location: index.php');
}

$id = $_GET['id'];
$sql = "SELECT * FROM data_barang WHERE id_barang = '{$id}'";
$result = mysqli_query($conn, $sql);
if (!$result) die('Error: data tidak tersedia');
$data = mysqli_fetch_array($result);
```

Activate Windows
Go to PC settings to activate Windows.

Output :

localhost/latihantekweb1/edit_barang.php

Data Barang

Ubah Barang

Nama Barang

Kategori

Harga Jual

Harga Beli

Stok

File Gambar No file chosen




Activate Windows
Go to PC settings to activate Windows.

Before edit :

localhost/latihantekweb1/index.php

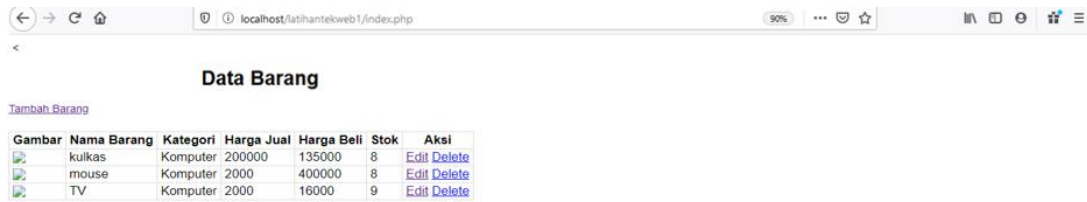
Data Barang



[Tambah Barang](#)

Gambar	Nama Barang	Kategori	Harga Jual	Harga Beli	Stok	Aksi
	vivo	Komputer	190000	145000	10	Edit Delete
	mouse	Komputer	2000	400000	8	Edit Delete
	TV	Komputer	2000	16000	9	Edit Delete

Activate Windows
Go to PC settings to activate Windows.

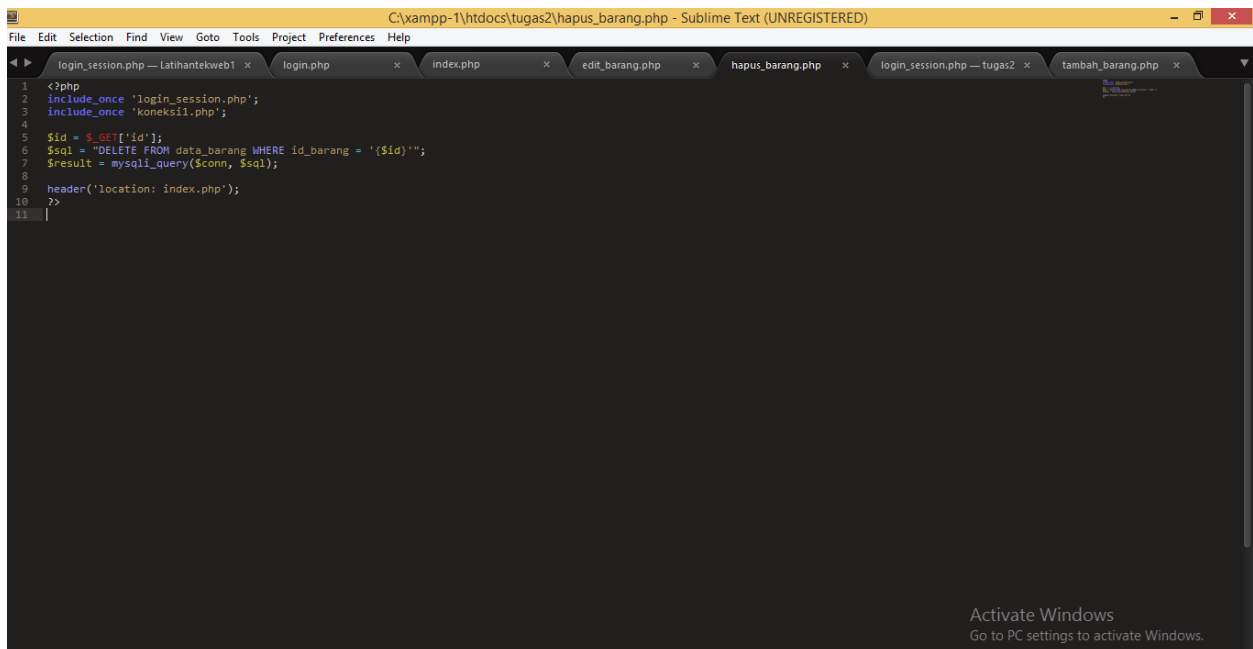
After edit :



Gambar	Nama Barang	Kategori	Harga Jual	Harga Beli	Stok	Aksi
	kulkas	Komputer	200000	135000	8	Edit Delete
	mouse	Komputer	2000	400000	8	Edit Delete
	TV	Komputer	2000	16000	9	Edit Delete

5. Hapus_barang.php

Input :



```
1 <?php
2 include_once 'login_session.php';
3 include_once 'koneksi1.php';
4
5 $id = $_GET['id'];
6 $sql = "DELETE FROM data_barang WHERE id_barang = '{$id}'";
7 $result = mysqli_query($conn, $sql);
8
9 header('location: index.php');
10 ?>
11
```

Before hapus barang :

Data Barang

[Tambah Barang](#)

Gambar	Nama Barang	Kategori	Harga Jual	Harga Beli	Stok	Aksi
	kulkas	Komputer	200000	135000	8	Edit Delete
	mouse	Komputer	2000	400000	8	Edit Delete

Activate Windows
Go to PC settings to activate Windows.

After hapus barang :

Data Barang

[Tambah Barang](#)

Gambar	Nama Barang	Kategori	Harga Jual	Harga Beli	Stok	Aksi
	kulkas	Komputer	200000	135000	8	Edit Delete

Activate Windows
Go to PC settings to activate Windows.