

Welcome To The Course



How To Use This Course



In This Video...

- Go to the Discussions in Lecture 2
- Introduce yourself.
- Let us know what your goals are!



Challenge: Say Hello!

- Go to the Discussions in this lecture.
- Introduce yourself.
- Let us know what your goals are!

@blendercourse
www.gamedev.tv/blender

Video Playback Controls



In This Video...


- Show you how to toggle HD, for Readability.
- How to listen to the lectures at a faster speed.



Introduction To Blender



Your Section Assets




Your Section Assets

- Please ensure you download these now.
- Store them in a project folder on the computer.
- They will be referred to in various lectures.



Section Notes



How To Install Blender

@blendercourse
www.gamedev.tv/blender



In This Video...

- Check which version you have
- Version 2.74 or Later
- Where to Download Blender
- Installing Blender



Challenge: Install Blender

- Go to www.blender.org
- Download the Latest Version of Blender
- Install on Your Computer



@blendercourse
www.gamedev.tv/blender

Opening Files in Blender



In This Video...

- How to open a file in Blender.
- Blender Files are “.blend” files.



Challenge: Install Blender

- Go to www.blender.org
- Download the Latest Version of Blender
- Install on Your Computer



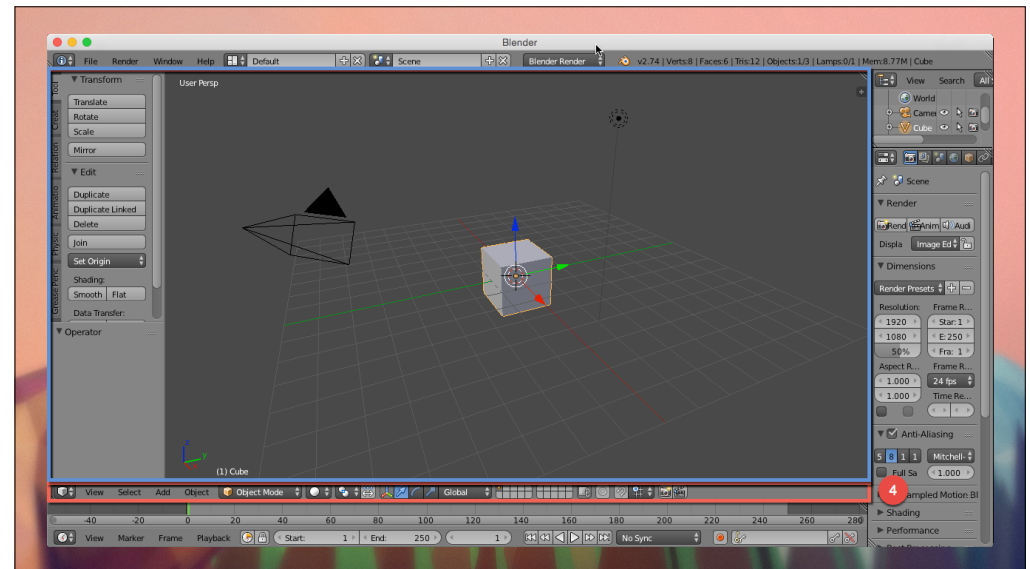
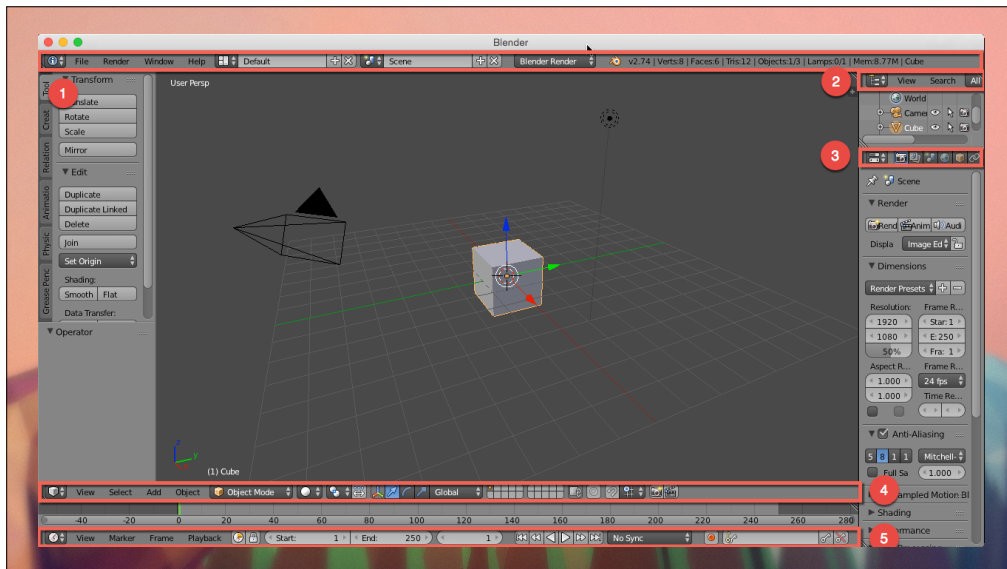
@blendercourse
www.gamedev.tv/blender

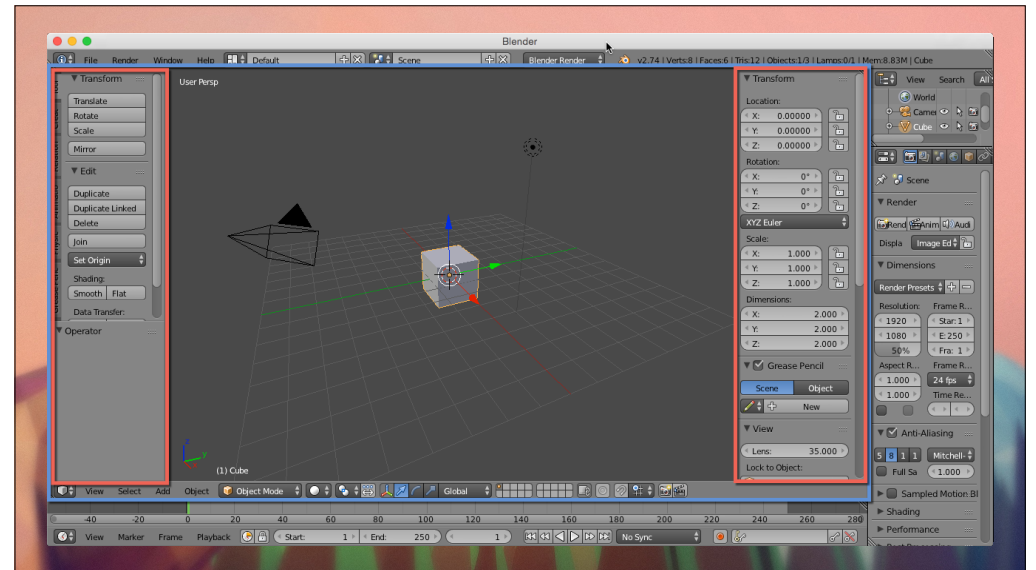
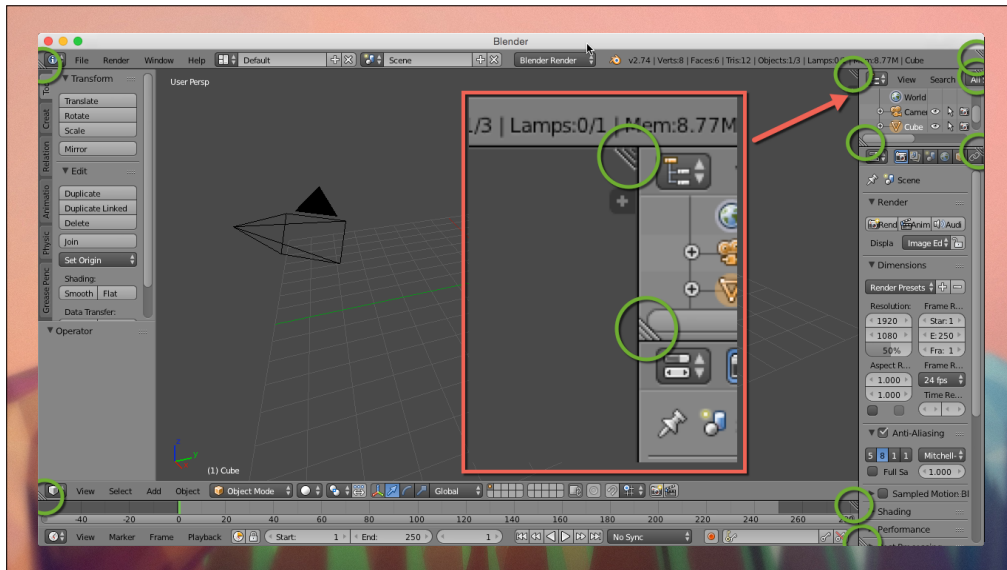
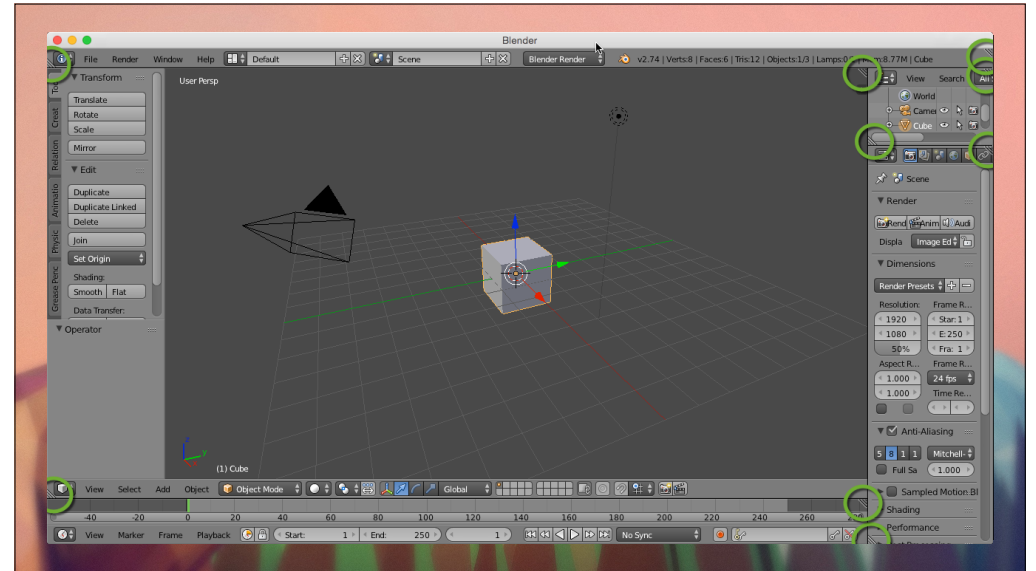
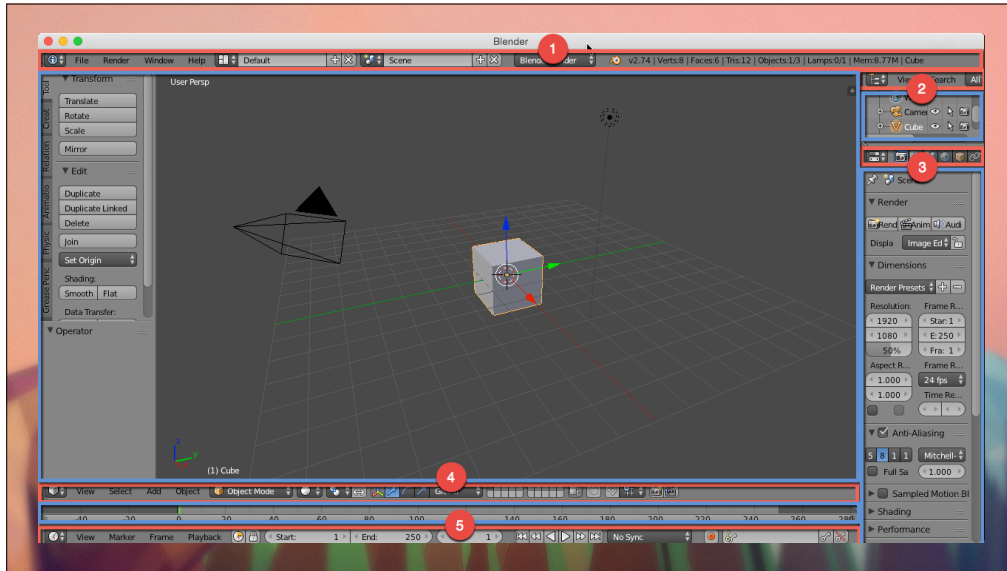
Blender Layout Overview



In This Video...

- Same On All Platforms
- The Main Sections Of The Blender interface





@blendercourse
www.gamedev.tv/blender

Changing Blender's Layout



In This Video...

- Controlling Frames.
- Removing Unwanted Frames.
- Creating New Frames.
- Changing Frame Type.



Get back to the Default Layout

- Download the "LayoutMess" from Resources
- Open This Ruined Workspace
- Get Back To The Default Layout!



@blendercourse
www.gamedev.tv/blender

Issues with Macs and Shortcut Keys



In This Video...

- Understand the short-cut issue.
- Learn where the settings are.
- Choose whether you want them on or not.



@blendercourse
www.gamedev.tv/blender

Layout Short Cuts and Dual Monitors



In This Video...

- Re-enforce Layout behaviour.
- How to effortlessly switch between layouts.
- How to use Blender on two screens.
- Prevent a common Blender layout mistake!
- Learn Shortcuts for editor types.



@blendercourse
www.gamedev.tv/blender

Setting Up Blender for the Course



In This Video...

- How to get back to the Default Configuration.
- Getting Blender Ready for this course.
- Introduction to User Preferences.



@blendercourse
www.gamedev.tv/blender

Help I Don't Have a 3 Button Mouse!



In This Video...

- How to use blender without a 3 buttoned mouse
- What to do if you only have a track pad.
- ...still highly recommend a 3 button mouse!



@blendercourse
www.gamedev.tv/blender

Using Blender Without a NumberPad



In This Video...

- How to use Blender without a number pad.
- What to watch out for if you make this change.
- ...recommend a full Keyboard if possible



@blendercourse
www.gamedev.tv/blender

Controlling The 3D Editor



In This Video...

- Rotate, Pan and Zoom your View.
- Switch between Standard View Types.
- Perspective Vs. Orthographic Projection



Your Challenge..

- Go Crazy, zoom in and out
- Try Panning and Rotating the Model



@blendercourse
www.gamedev.tv/blender

Selecting and Taking Action



In This Video...

- Understand what the RMB does.
- Understand what the LMB does.
- Why this is different from other 3D programs.
- How you can change it.



@blendercourse
www.gamedev.tv/blender

Resetting The 3D Cursor



In This Video...

- Show you how to reset the 3D Cursor.



@blendercourse
www.gamedev.tv/blender

Let's Make Something!



In This Video...

- Learn how to Scale, Rotate and Move objects.
- Understand the 3D Manipulator.
- Create a Primitive.



Your End of Section Challenge..

- Create a Cube, Cylinder and Cone.
- Place these on top of one another.
- Create 4 3D Editor Windows.
- Persp, Ortho, Front and Top.
- Take a screen shot and share in Discussions!



@blendercourse
www.gamedev.tv/blender

Lets Make Something! : Solution



In This Video...

- How to complete the End of Section Challenge



Section End QUIZ



Section Wrap-Up

