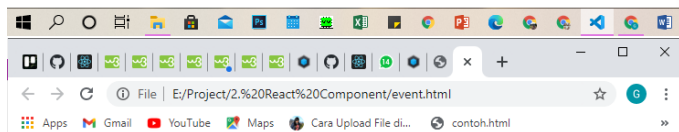
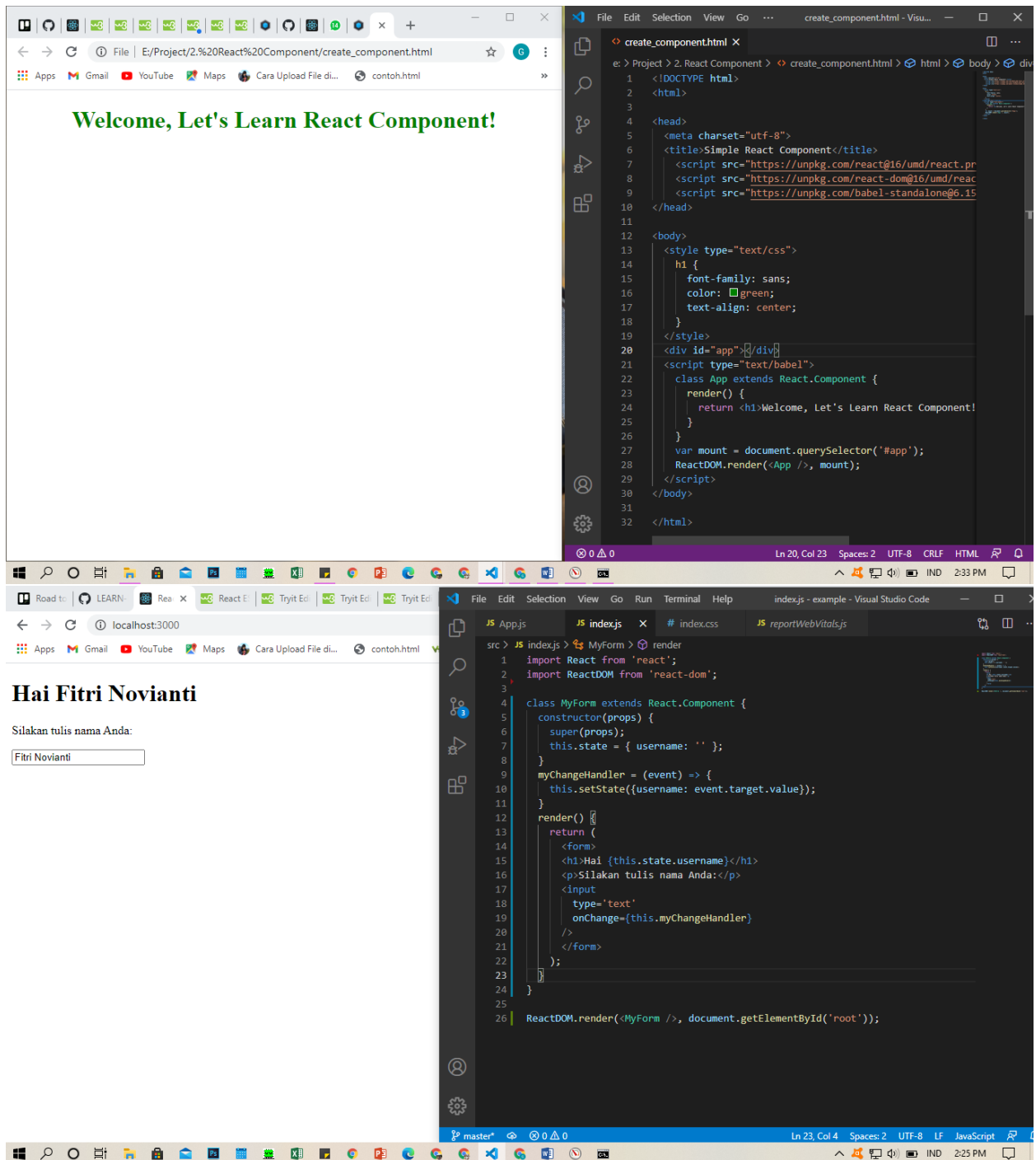


```
File Edit Selection ... ClassCounter.js - exam...
src > components > JS ClassCounter.js > ClassCounter > constructor
1 import React, { Component } from 'react'
2
3 class ClassCounter extends Component {
4   constructor(props) {
5     super(props)
6
7     this.state = {
8       count: 0
9     }
10  }
11
12  incrementCount = () => {
13    this.setState ({
14      count : this.state.count + 1
15    })
16  }
17
18  render(){
19    return (
20      <div>
21        <button onClick={this.increme
22      </div>
23    )
24  }
25 }
26
27 export default ClassCounter
```



```
File Edit Selection View Go Run ... event.html - Visual Stu...
create_component.html event.html X
e: > Project > 2. React Component > event.html > ...
1 <!DOCTYPE html>
2 <html>
3 <head>
4   <meta charset="utf-8" />
5   <title>Pengenalan Event Button Sederhana</title>
6   <script src="https://npmcdn.com/react@15.3.0/dist/re
7   <script src="https://npmcdn.com/react-dom@15.3.0/dis
8   <script src="https://npmcdn.com/babel-core@5.8.38/br
9 </head>
10 <body>
11
12   <style type="text/css">
13     p {
14       font-family: sans;
15       font-size: 25pt;
16       color: skyblue;
17       text-align: left; ;
18     }
19     button{
20       font-family: sans;
21       font-size: 15pt;
22       background-color: black;
23       color: white;
24       text-align: center;
25     }
26     h1 {
27       font-family: sans;
28       font-size: 20pt;
29       color: pink;
30       text-align: left;
31     }
32   </style>
33
```



Road to React | Trello

fitri-novianti/LEARN-REACT-JS

React App

+

localhost:3000

Apps Gmail YouTube Maps Cara Upload File di... contoh.html Membuat Layout W... Tryit Editor v3.6 Persiapan Awal unt... arisetyo/belajar-rea... Fullstack React: 30...

Hai Fitri Novianti

Silakan tulis nama Anda:

File Edit Selection View Go Run Terminal Help

index.js - example - Visual Studio C...

JS App.js JS index.js # index.css JS reportWebVitals.js


src > JS index.js > MyForm > render

```
1 import React from 'react';
2 import ReactDOM from 'react-dom';
3
4 class MyForm extends React.Component {
5   constructor(props) {
6     super(props);
7     this.state = { username: '' };
8   }
9   myChangeHandler = (event) => {
10     this.setState({username: event.target.value});
11   }
12   render() {
13     return (
14       <form>
15         <h1>Hai! {this.state.username}</h1>
16         <p>Silakan tulis nama Anda:</p>
17         <input
18           type='text'
19           onChange={this.myChangeHandler}
20         />
21       </form>
22     );
23   }
24 }
25
26 ReactDOM.render(<MyForm />, document.getElementById('root'));
```

Ln 15, Col 14 Spaces: 2 UTF-8 LF JavaScript

localhost:3000

Apps Gmail YouTube Maps Cara Upload File di... contoh.html Membuat Layout W... Tryit Editor v3.6 Persiapan Awal unt... arisetyo/belajar-rea... Fullstack React: 30...



Edit src/App.js and save to reload.

[Fitri Novianti](#)

IND 1:30 PM