

Time Schedule Web Based with Waterfall Development Method

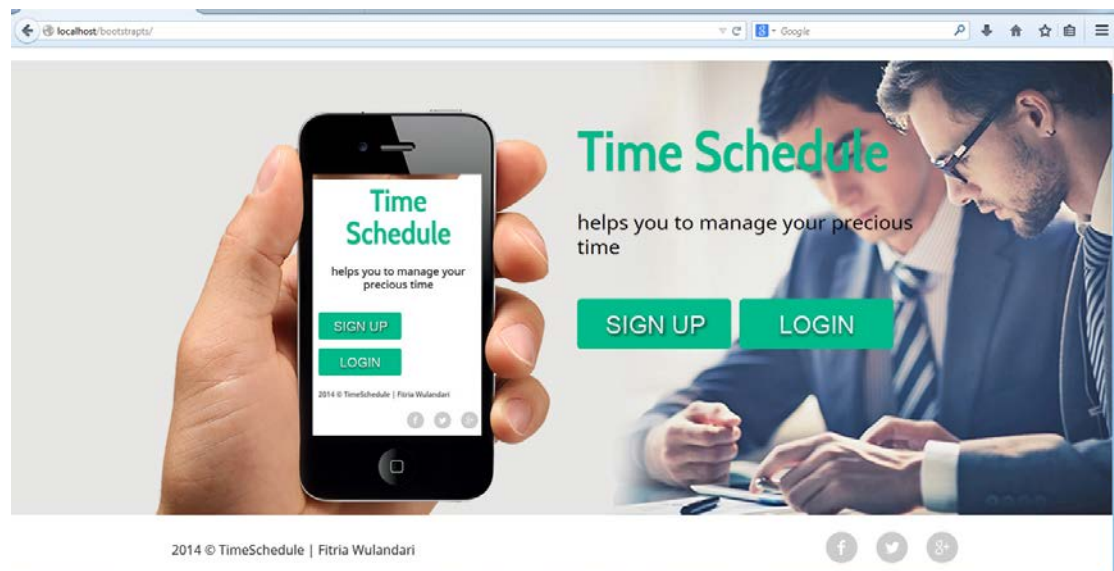
Time schedule is a web based project that was I do to the final project. Time schedule was built as background the problems that occurred in the project team work was going on where I underwent work part time during studying an undergraduate.

The function of time schedule like as a personal assistant to the agenda of work involving members of the project team. Each member of the team involved have each account to be able to access the system.

This system is built using a programming language javascript, php, html, css and server MySQL.

1. Opening Display

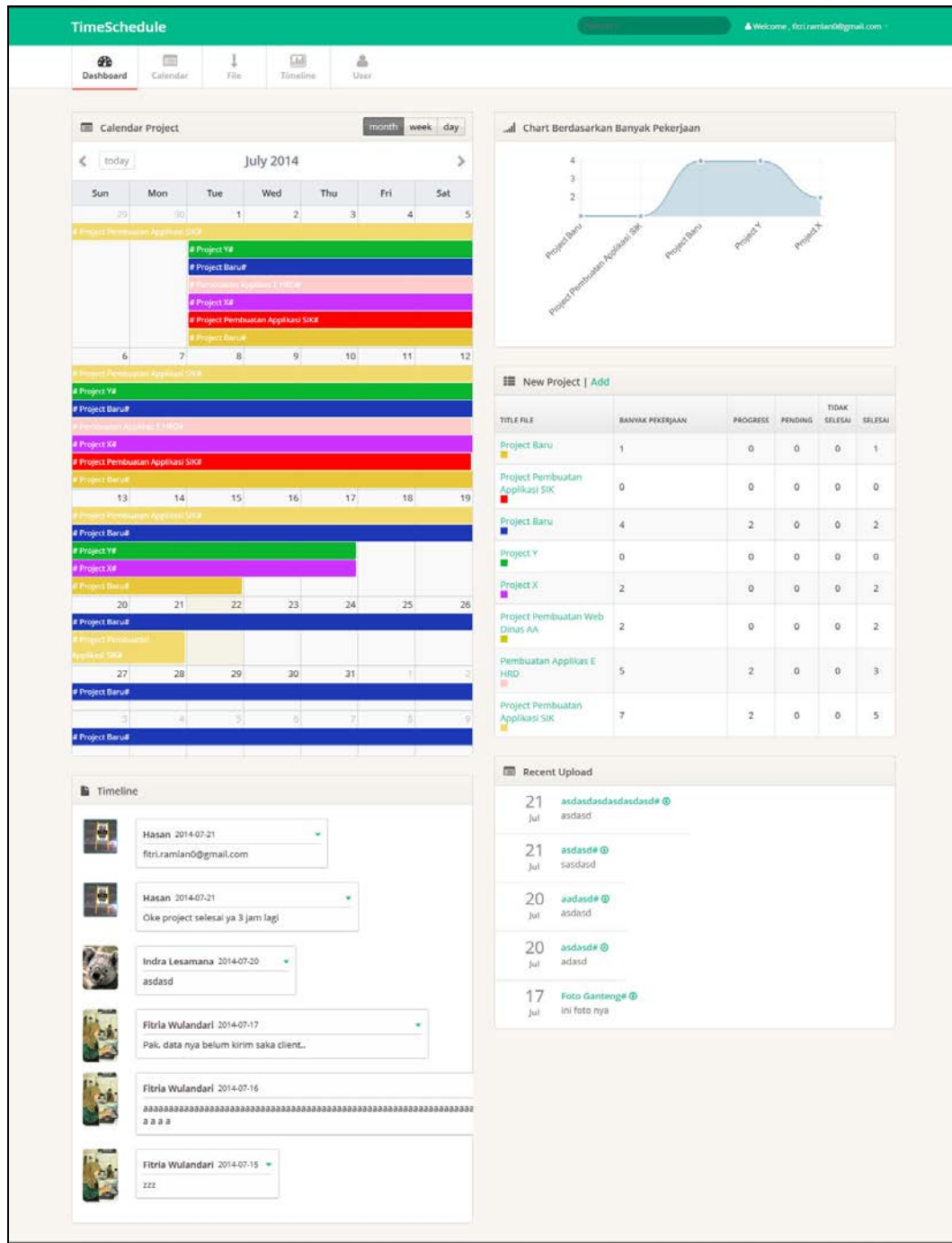
At the start screen opening (index) showing two versions of the display, which display the web PC / laptop and mobile phone display, in which this means that the system can be accessed through the display PC / laptop and via mobile phone.



Picture 1. Opening Display (index) Time Schedule

2. Dashboard Display

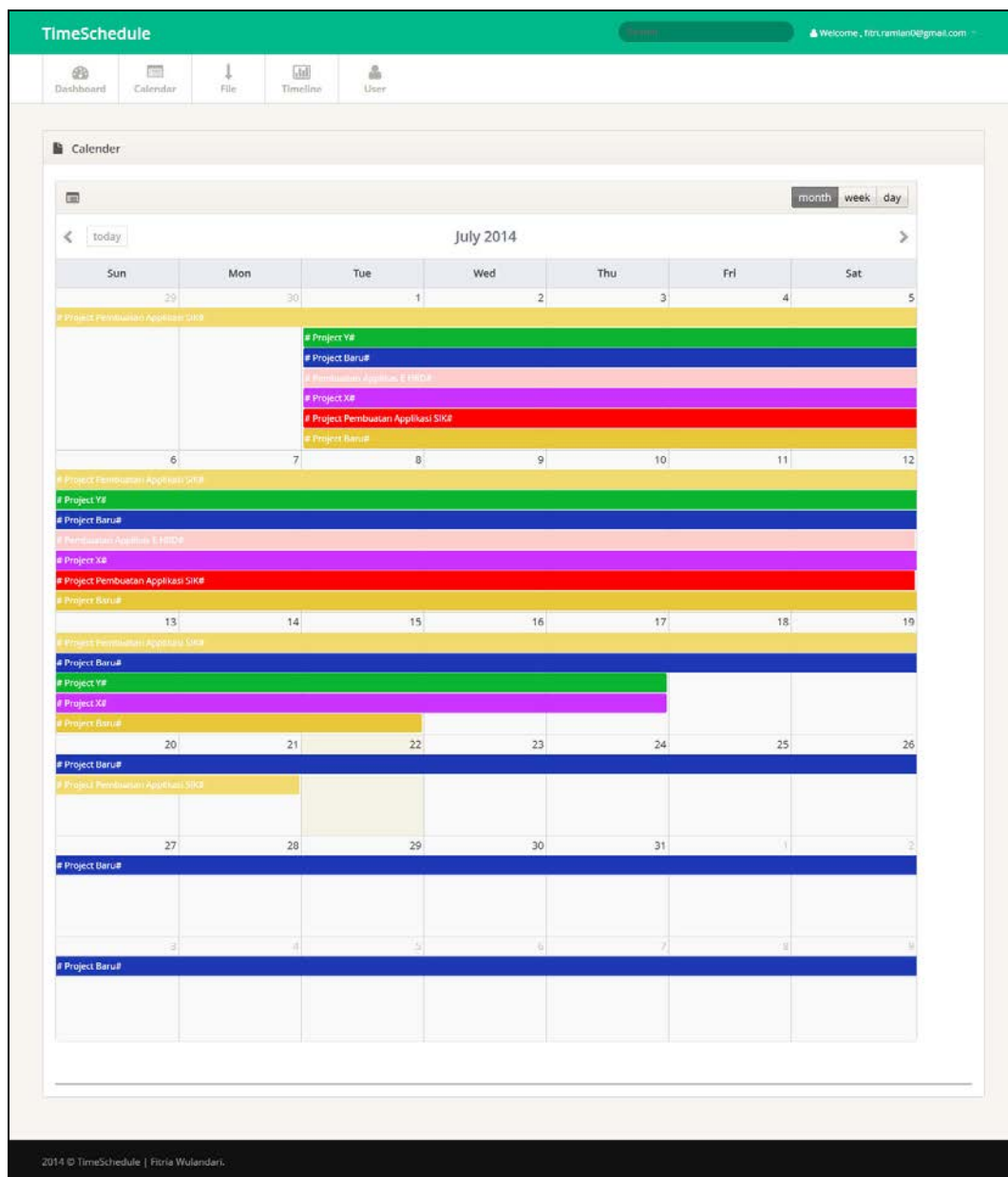
On the dashboard display is visible throughout the display of each page, such as the project calendar, chart graphs the amount of work per month, the project is being handled, timeline communication of team members, and recent upload (the latest files uploaded) by date.



Picture 2. Dashboard Member Display

3. Detailed Calendar Display

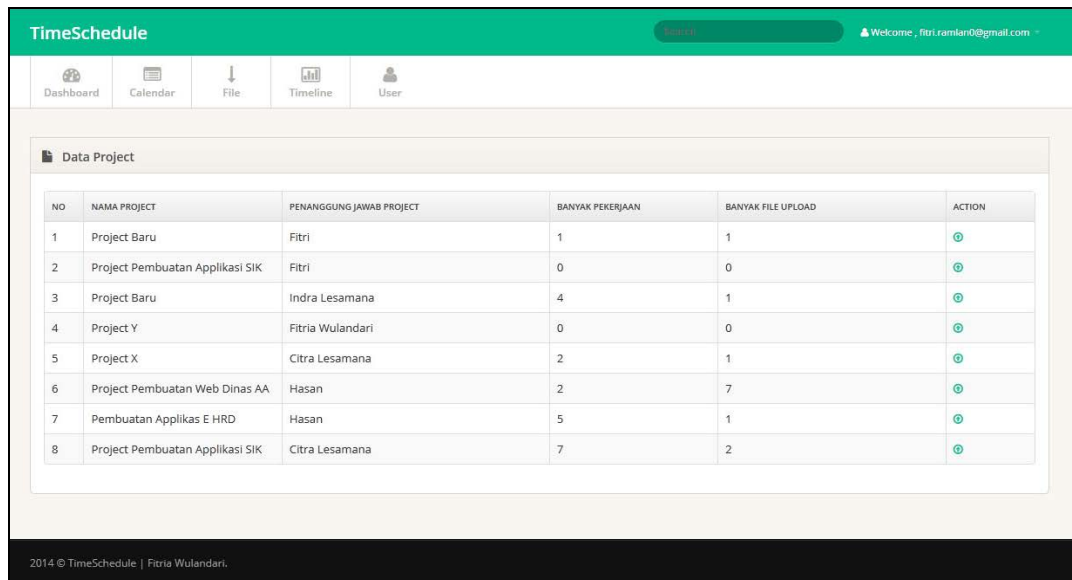
Detailed calendar display is a view of the schedule of activities the work at handled and was ongoing that can be seen by the teams involved. On this page visible line in which colors indicates projects handled various kinds.



Picture 3. Calendar Event Display

4. Download Files Display

Download files to see a page where members are involved in the project can save the file its work within the system that will be shared to other team members.



The screenshot displays the 'TimeSchedule' application interface. At the top, there is a green header bar with the title 'TimeSchedule' and a user welcome message 'Welcome, fitri.ramdan0@gmail.com'. Below the header is a navigation bar with icons for 'Dashboard', 'Calendar', 'File', 'Timeline', and 'User'. The main content area is titled 'Data Project' and contains a table with the following data:

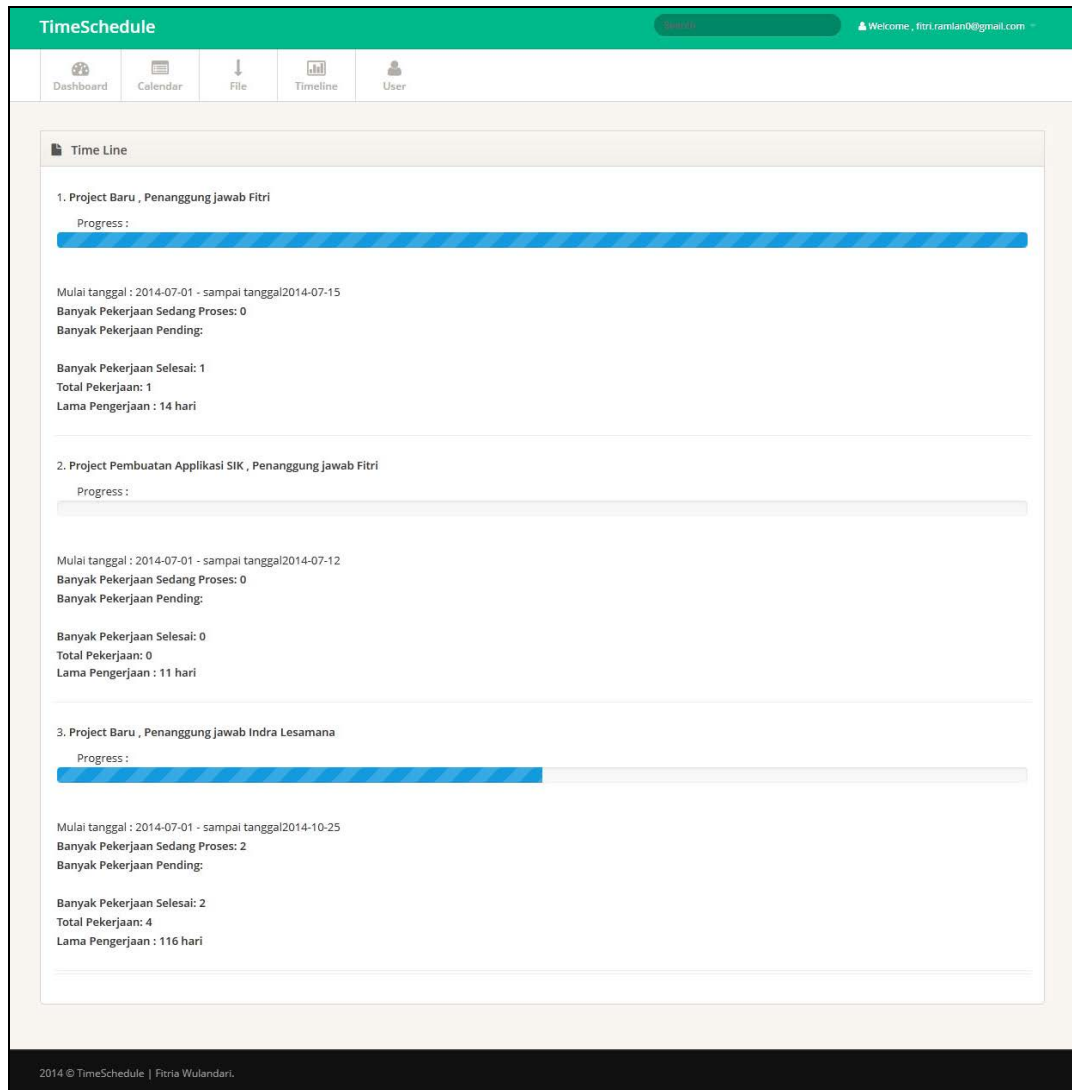
NO	NAMA PROJECT	PENANGGUNG JAWAB PROJECT	BANYAK PEKERJAAN	BANYAK FILE UPLOAD	ACTION
1	Project Baru	Fitri	1	1	
2	Project Pembuatan Aplikasi SIK	Fitri	0	0	
3	Project Baru	Indra Lesamana	4	1	
4	Project Y	Fitria Wulandari	0	0	
5	Project X	Citra Lesamana	2	1	
6	Project Pembuatan Web Dinas AA	Hasan	2	7	
7	Pembuatan Aplikasi E HRD	Hasan	5	1	
8	Project Pembuatan Aplikasi SIK	Citra Lesamana	7	2	

At the bottom of the interface, there is a footer that reads '2014 © TimeSchedule | Fitria Wulandari'.

Picture 4. Download Files Display

5. Timeline Display

Page views timeline function as information on the progress of a project, in which the page display showing comparative results are presented as a percentage of work. Starting from the beginning of the project until the project is completed, all displayed on this page.



Picture 5. Timeline Display

6. Management Member Display

Management member display is a page that can only be accessed by the project leader. This page is a page where users who register can be inserted or removed from the project team members.

TimeSchedule Welcome, fitri.ramlan0@gmail.com

Dashboard Calendar File Timeline User

Data User

User Yang Belum Di Konfirmasi

NO	NAMA	EMAIL	PASSWORD	ACTION
				Konfirmasi

[Add](#)

Data User

NO	NAMA	EMAIL	PASSWORD	JABATAN	ACTION
1	Cici	cici@yahoo.com	cici123	Programmer	✓ ✗
2	Citra Lesamana	citra@yahoo.com	cit123	Project Manager	✓ ✗
3	Dedek	dedek@yahoo.com	dedek123	Programmer	✓ ✗
4	Fitri	fitri@yahoo.com	fit123	Desainer	✓ ✗
5	Fitria Wulandari	fitri.ramlan0@gmail.com	gampang	Direktur Utama	✓ ✗
6	Hasan	hasan@yahoo.com	has123	Karyawan	✓ ✗
7	Husen	husen@yahoo.com	hus123	Programmer	✓ ✗
8	Indra Lesamana	indra@yahoo.com	indra123	Direktur Utama	✓ ✗

[Add](#)

Data Jabatan

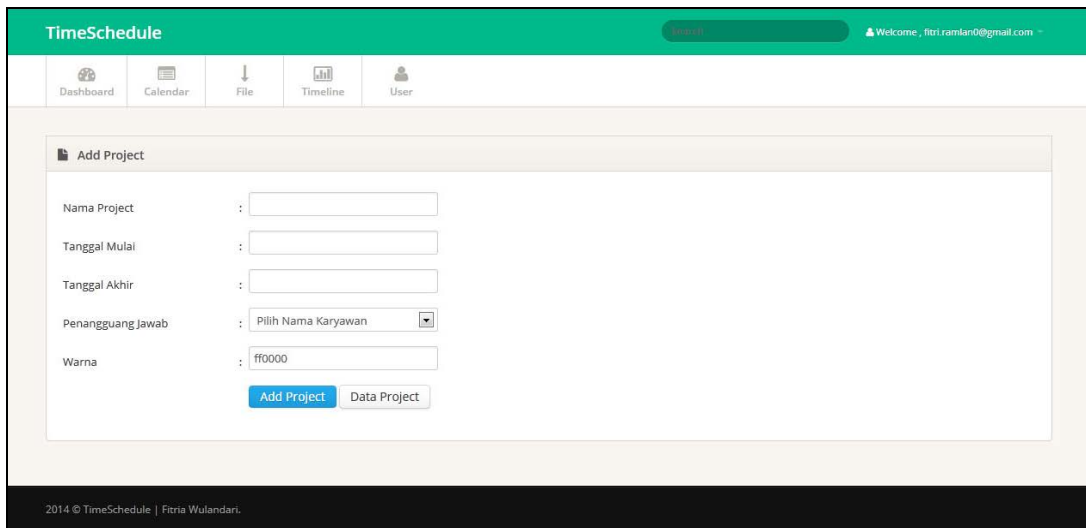
NO	JABATAN	ACTION
1	Desainer	✓
2	Direktur Utama	✓
3	Karyawan	✓
4	Programmer	✓
5	Project Manager	✓

2014 © TimeSchedule | Fitria Wulandari.

Picture 6. Management Member Display

7. Page View Add Project

Page views add project in which the project leader can perform additional work to later be distributed to team members.

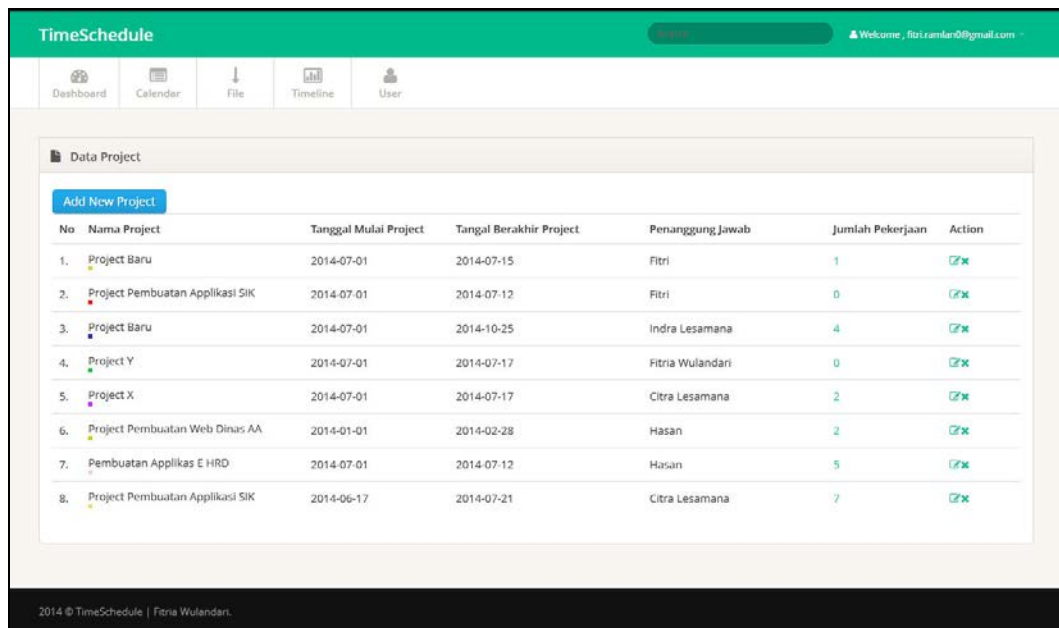


The screenshot displays the 'TimeSchedule' web application interface. At the top, a green header bar contains the application name 'TimeSchedule' on the left and a user login area on the right showing 'Welcome, fitri.ramdan@gmail.com'. Below the header is a navigation menu with five icons: Dashboard, Calendar, File, Timeline, and User. The main content area is titled 'Add Project' and contains a form with the following fields: 'Nama Project' (text input), 'Tanggal Mulai' (text input), 'Tanggal Akhir' (text input), 'Penanggung Jawab' (dropdown menu with 'Pilih Nama Karyawan' as the selected option), and 'Warna' (text input with the value 'ff0000'). At the bottom of the form are two buttons: 'Add Project' (blue) and 'Data Project' (grey). The footer of the application shows the copyright notice '2014 © TimeSchedule | Fitria Wulandari.'

Picture 7. Page View Add Project

8. Page View Project Data

Page view project data is the overall look of the project is being handled, in which the project leader who served as an admin can add or create a new project on the add project page, then all data from the project can be seen in the display of image 8.



No	Nama Project	Tanggal Mulai Project	Tanggal Berakhir Project	Penanggung Jawab	Jumlah Pekerjaan	Action
1.	Project Baru	2014-07-01	2014-07-15	Fitri	1	Edit Delete
2.	Project Pembuatan Aplikasi SIK	2014-07-01	2014-07-12	Fitri	0	Edit Delete
3.	Project Baru	2014-07-01	2014-10-25	Indra Lesamana	4	Edit Delete
4.	Project Y	2014-07-01	2014-07-17	Fitria Wulandari	0	Edit Delete
5.	Project X	2014-07-01	2014-07-17	Citra Lesamana	2	Edit Delete
6.	Project Pembuatan Web Dinas AA	2014-01-01	2014-02-28	Hasan	2	Edit Delete
7.	Pembuatan Aplikasi E HRD	2014-07-01	2014-07-12	Hasan	5	Edit Delete
8.	Project Pembuatan Aplikasi SIK	2014-06-17	2014-07-21	Citra Lesamana	7	Edit Delete

Picture 8. Page View Project Data

9. Page View Add Project

Page view add project is is detail page add project where users who are logged into the system is given the duties and responsibilities in correspond with the position through this page, such as a display that can be seen in Figure 9.

TimeSchedule Search Welcome, Fitri.ramlan0@gmail.com

Dashboard Calendar File Timeline User

Tambah Pekerjaan

Nama Project : Project Baru

Project Expired

Nama Penanggung Jawab Project : Fitri
Jabatan : Desainer

Tanggal Mulai Project : 2014-07-01
Tanggal Berakhir Project : 2014-07-15

Nama Pekerjaan

Status Progress

Nama Karyawan Pilih Nama Karyawan

Add

Data Pekerjaan Untuk Project Project Baru

NO	NAMA KARYAWAN	STATUS	NAMA PEKERJAAN	ACTION
1	Citra Lesamana	Selesai	X	✕

Form Komentar Project Project Baru

Tambah komentar

NO	NAMA KARYAWAN	KOMENTAR	TANGGAL POST	BALASAN
1				✕

Tambah komentar

Nama Karyawan : Fitri Wulandari4
Tanggal : 2014/07/22
Komentar :

Submit

2014 © TimeSchedule | Fitri Wulandari.

Picture 9. Page View Add Project

10. Profile Page View

Profile page views is a page of personal data registered of team members of this system. The view can be seen in picture 10 below.

TimeSchedule

Dashboard Calendar File Timeline User

My Profile

Profile Saya

Nama : Fitri Wulandari

Alamat : Medan

Tanggal Lahir : 2014-07-13

Email : fitri.ramlan0@gmail.com

Password : gampang

Foto : [Update Foto](#)

[Update](#)

2014 © TimeSchedule | Fitri Wulandari

Gambar 10. Tampilan Halaman Profile