


HR Dashboard

Full Insight

Total Employees


1,470



Male

882

60%



Female

588

40%

Due for promotion

72

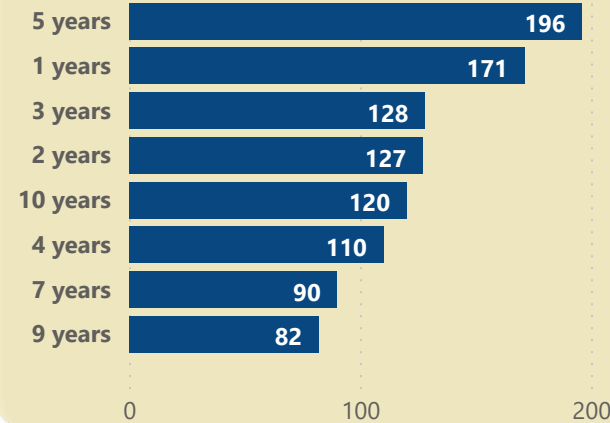
4.9%

Not due

1,398

95.1%

Service year



On service

1,353

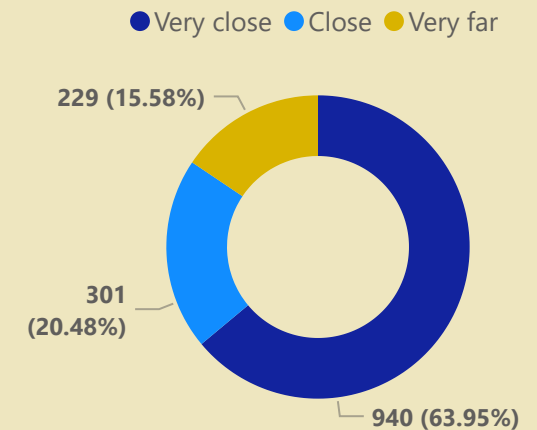
92.0%

Retrench

117

8.0%

Distance from home status



Job Levels

