



SALES DASHBOARD

SUPERMARKET SHOP

SALE TYPE

All

PAYMENT MODE

All



LeaneXcel
Solutions

Year

- ☐ 2021
☐ 2022

Month

- ☐ Jan
☐ Feb
☐ Mar
☐ Apr
☐ May
☐ Jun
☐ Jul
☐ Aug
☐ Sep
☐ Oct
☐ Nov
☐ Dec



TOTAL SALES

401K



TOTAL PROFIT

69K



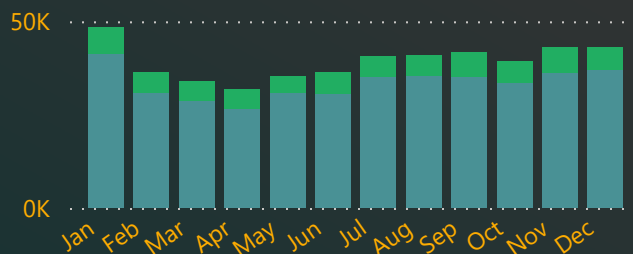
PROFIT %

21%

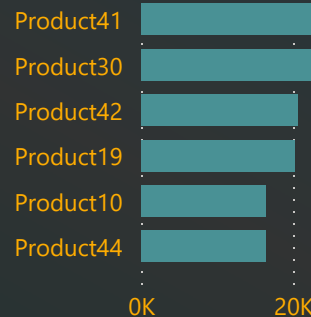


MONTHLY

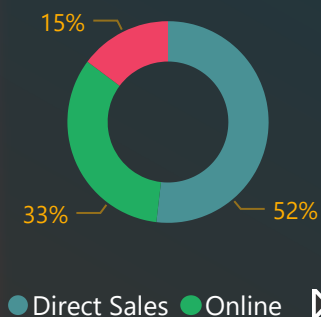
Sum of Total Selling Value Profit




PRODUCT



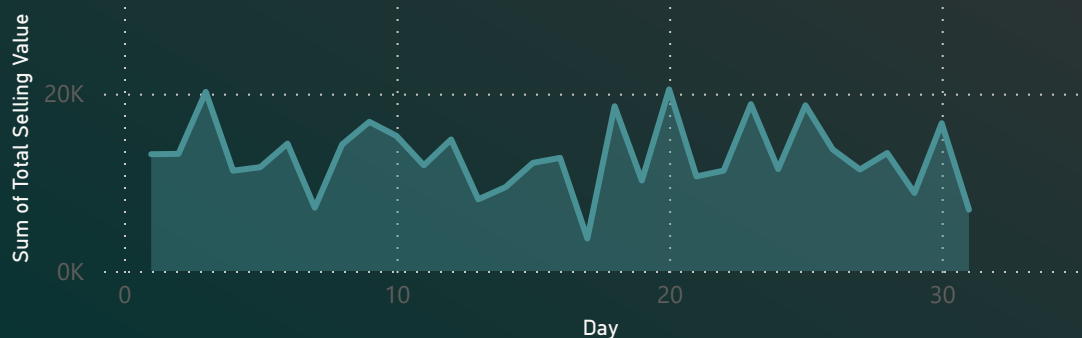
SALES TYPE



CATEGORY



DAILY



PAYMENT MODE

