



Summary

Overview

Details

State

All

Purpose

All

Grade

All

## BANK LOAN REPORT | SUMMARY

Total Loan Applications

38.6K

MTD

4.3K

MoM

6.9%

Total Funded Amount

\$435.8M

MTD

54.0M

MoM

13.0%

Total Amount Received

\$473.1M

MTD

58.1M

MoM

15.8%

Average Interest Rate

12.0%

MTD

12.4%

MoM

3.5%

Average DTI

13.3%

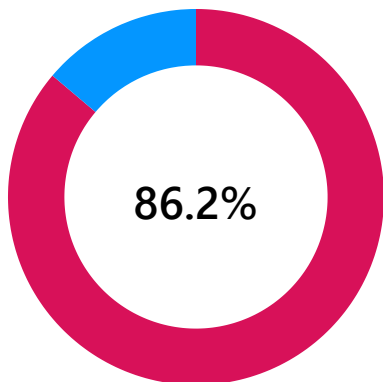
MTD

13.7%

MoM

0.2%

### GOOD LOAN



Good Loan Applications

\$33.2K

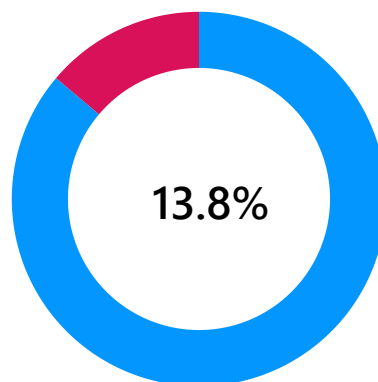
Good Loan Funded Amount

\$370.225M

Good Loan Received Amount

\$435.8M

### BAD LOAN



Bad Loan Applications

\$5.3K

Bad Loan Funded Amount

\$65.5M

Bad Loan Received Amount

\$37.3M

### LOAN STATUS

loan_status	Total Loan Applications	Total Funded Amount	Total Amount Received	MTD Funded Amount	MTD Total Amount Received	Avg Interest Rate	Avg DTI
Fully Paid	32145	\$35,13,58,350	\$41,15,86,256	41302025.0	4,78,15,851.00	11.64%	13.2%
Charged Off	5333	\$6,55,32,225	\$3,72,84,763	8732775.0	53,24,211.00	13.88%	14.0%
Current	1098	\$1,88,66,500	\$2,41,99,914	3946625.0	49,34,318.00	15.10%	14.7%
Grand Total	38576	\$43,57,57,075	\$47,30,70,933	53981425.0	5,80,74,380.00	12.05%	13.3%



Summary

Overview

Details

State

All

Good Loan vs Bad Loan

All

Grade

All

Select Measure

Total Loan Applications

## BANK LOAN REPORT | OVERVIEW

Total Loan Applications

38.6K

MTD

4.3K

MoM

6.9%

Total Funded Amount

\$435.8M

MTD

54.0M

MoM

13.0%

Total Amount Received

\$473.1M

MTD

58.1M

MoM

15.8%

Average Interest Rate

12.0%

MTD

12.4%

MoM

3.5%

Average DTI

13.3%

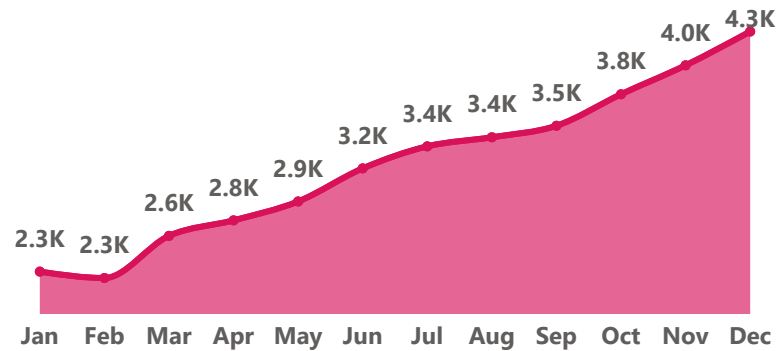
MTD

13.7%

MoM

0.2%

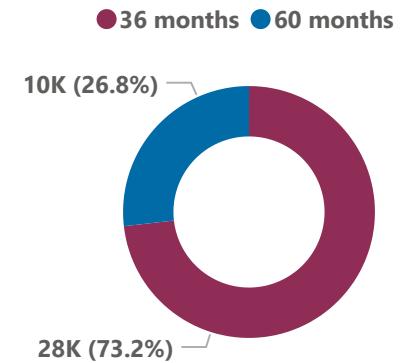
Total Loan Application By Month



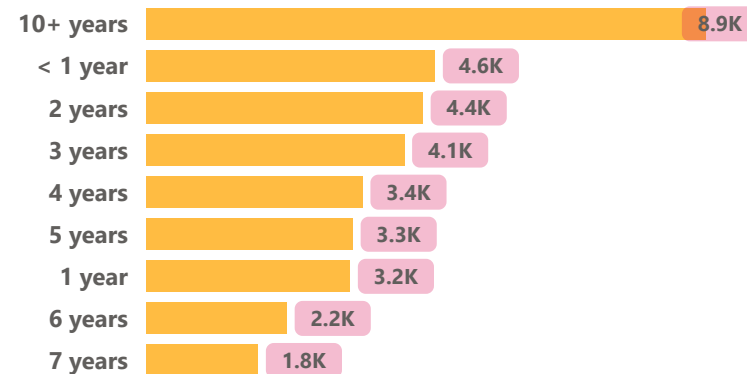
Total Loan Applications By State



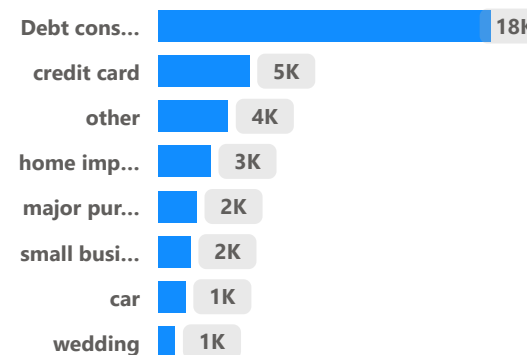
Total Loan Applications By Term



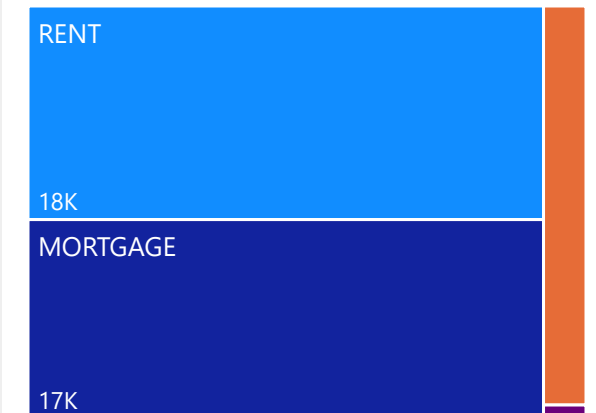
Total Loan Applications By Employee Length



Total Loan Applications By Purpose



Total Loan Applications By Home Ownership





Summary

Overview

Details

State

All

Purpose

All

Grade

All

## BANK LOAN REPORT | DETAILS

Total Loan Applications

38.6K

MTD

4.3K

MoM

6.9%

Total Funded Amount

\$435.8M

MTD

54.0M

MoM

13.0%

Total Amount Received

\$473.1M

MTD

58.1M

MoM

15.8%

Average Interest Rate

12.0%

MTD

12.4%

MoM

3.5%

Average DTI

13.3%

MTD

13.7%

MoM

0.2%

ID	Purpose	Home Ownership	Grade	Issue Date	Total Funded Amount	Interest Rate	Installment	Total Amount Received
54734	Debt consolidation	RENT	B4	09 August 2021	\$25,000	0.12	829.10	\$29,330
55742	credit card	RENT	B5	08 May 2021	\$7,000	0.11	228.22	\$8,216
57245	Debt consolidation	OWN	C2	10 March 2021	\$1,200	0.13	40.50	\$1,458
57416	Debt consolidation	RENT	C3	09 November 2021	\$10,800	0.14	366.86	\$13,208
58915	Debt consolidation	RENT	B3	08 April 2021	\$7,500	0.10	162.34	\$5,844
59006	credit card	MORTGAGE	C5	09 September 2021	\$3,000	0.14	102.92	\$3,705
61390	credit card	MORTGAGE	A5	10 February 2021	\$4,000	0.08	125.13	\$4,452
61419	Debt consolidation	RENT	D2	10 February 2021	\$5,600	0.15	194.02	\$6,475
62102	Debt consolidation	RENT	B1	10 April 2021	\$3,200	0.10	103.08	\$3,414
65426	car	MORTGAGE	B1	09 August 2021	\$4,000	0.11	131.22	\$2,755
65640	home improvement	MORTGAGE	C2	08 May 2021	\$5,000	0.11	87.19	\$3,154
66431	Debt consolidation	RENT	B5	09 February 2021	\$2,525	0.12	84.12	\$3,028
66749	Debt consolidation	MORTGAGE	C4	08 December 2021	\$10,625	0.13	360.43	\$12,975
66943	Debt consolidation	RENT	B4	10 August 2021	\$2,800	0.11	61.57	\$3,144
66964	Debt consolidation	MORTGAGE	D3	08 June 2021	\$7,500	0.13	253.58	\$9,129
67503	Debt consolidation	MORTGAGE	A4	09 October 2021	\$10,000	0.09	316.11	\$11,280
Grand Total					\$43,57,57,075	4,647.96	1,26,09,065.75	\$47,30,70,933