

UPI Transaction Data Analysis

Bank Name (Sent) ▼

All ▼

Bank Name (Received) ▼

All ▼

Transaction Type ▼

All ▼

Device Type ▼

All ▼

Gender ▼

All ▼

Age Groups ▼

All ▼

City ▼

All ▼

Payment Method ▼

All ▼

Purpose ▼

All ▼

Merchant Name ▼

All ▼

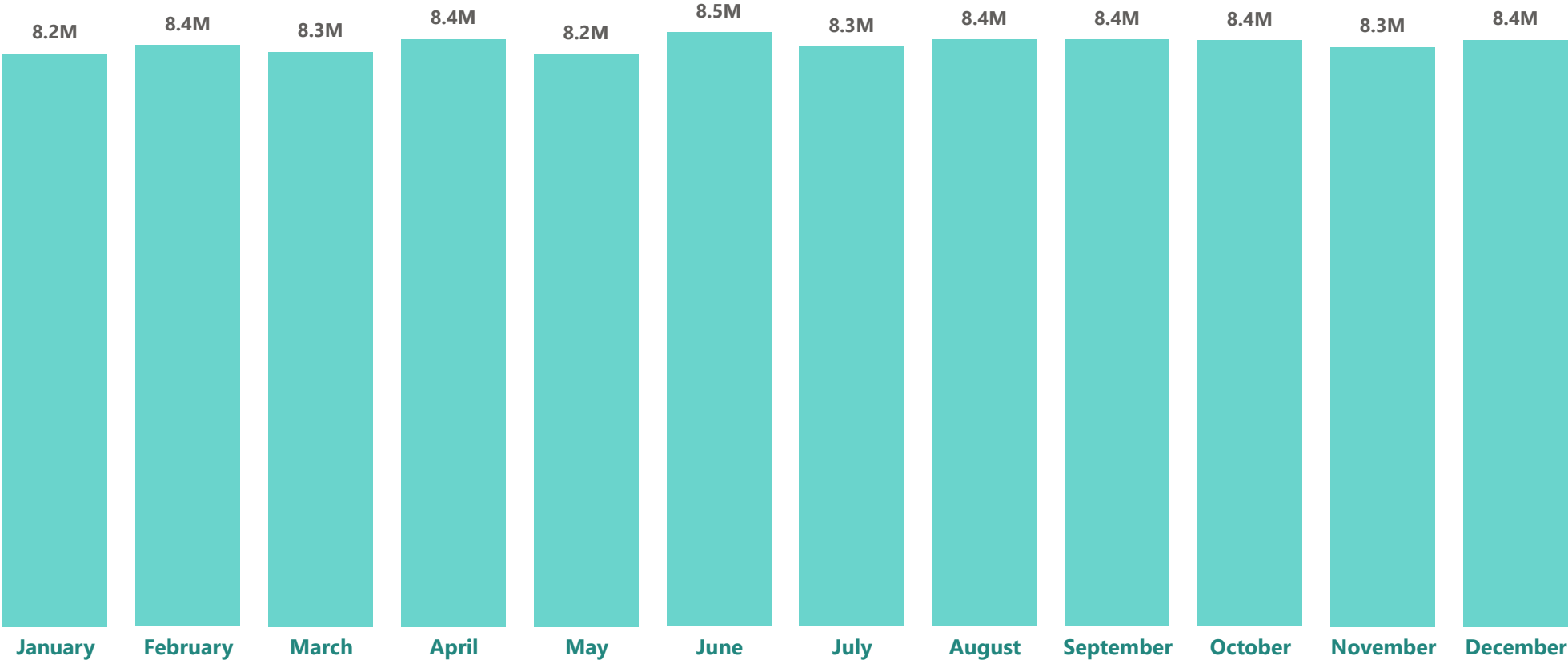
Line Chart Amounts

ColumnChart Amounts

Line Chart Balance

Column Chart Balance

Balance By Month [Column] (Year-2024)



Bank Name (Sent)▼

All▼

Bank Name (Received)▼

All▼

Transaction Type▼

All▼

Device Type▼

All▼

Gender▼

All▼

Age Groups▼

All▼

City▼

All▼

Payment Method▼

All▼

Purpose▼

All▼

Merchant Name▼

All▼



| City | Bangalore | | Delhi | | Hyderabad | | Mumbai | |
|-----------|--------------|-------------------|--------------|-------------------|--------------|-------------------|--------------|-------------------|
| Currency | EUR | | USD | | GBP | | INR | |
| Month | Amount | Remaining Balance | Amount | Remaining Balance | Amount | Remaining Balance | Amount | Remaining Balance |
| January | | | | | | | 16,78,734.80 | 82,31,686.12 |
| February | | | 16,92,737.83 | 83,52,848.73 | | | | |
| March | 16,23,693.14 | 82,51,924.50 | | | | | | |
| April | | | | | 16,62,906.93 | 84,42,456.40 | | |
| May | | | | | | | 17,06,785.86 | 82,22,006.79 |
| June | | | 16,52,588.38 | 85,35,972.29 | | | | |
| July | 16,09,833.25 | 83,30,593.50 | | | | | | |
| August | | | | | 15,98,708.63 | 84,33,286.07 | | |
| September | | | | | | | 16,67,044.26 | 84,33,148.71 |
| October | | | 16,91,412.50 | 84,21,306.76 | | | | |
| November | 16,41,809.84 | 83,26,672.41 | | | | | | |

Bank Name (Sent)▼

All▼

Bank Name (Received)▼

All▼

Transaction Type▼

All▼

Device Type▼

All▼

Gender▼

All▼

Age Groups▼

All▼

City▼

All▼

Payment Method▼

All▼


Purpose▼

All▼

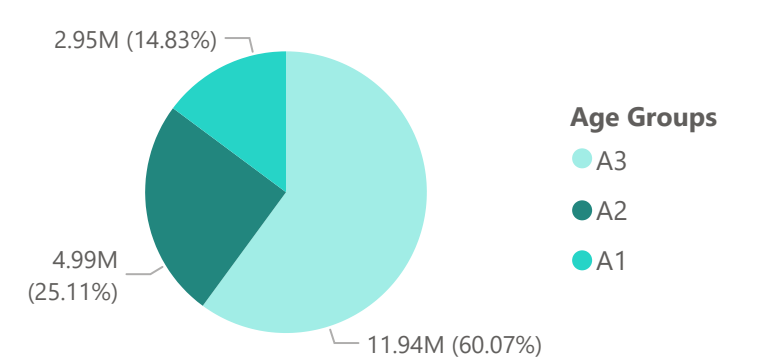
Merchant Name▼

All▼

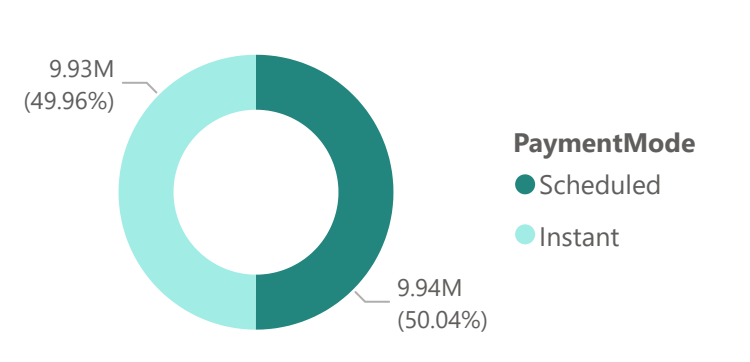
Amount By Merchant Name



Amount By Age Groups



Amount By PaymentMode



Amount By PaymentMethod

