


SSC Written Test Instructions

Start by going to the <http://members.skylinesoaring.org/INSTRUCTORS/TEST/> URL.
Select "displaytest.cgi" That's the link that's labeled "Generate a written test (and print it)"

You'll be shown a page like this, which allows you to select which subjects you want to have covered on the written test. For each subject area, you can specify how many questions you want to include. If the total is greater than 50, then the program will chop off the remaining questions at random. So if you select 59 questions in total, the program will snip out 9 questions at random.

The page where you can select the subjects for the test looks like this:



Skyline Soaring Club, Inc.

Public Site

Documents

Members only:

Restricted Docs

Membership

Biographies

Your Account

Your Flights

List Archives

Mailing Lists

Acft Stats

Students

Instructors

Badges

CrossCountry

Logsheets

Board Notes

Admin

Create a Written Test

[Return to Main](#)

Select sections for the test:

Note: The program not create a test with more than 50 questic

Area	Available	Weight
Aeronautical Information Manual	5	5 ÷
Aeromedical Factors	8	0 ÷
ASK-21 specific questions	6	0 ÷
Cirrus specific questions	2	0 ÷
Duty Officer Operations	0	N/A
Federal Regulations	14	7 ÷
Grob 103 specific questions	0	N/A
Glider Flying Technique	32	14 ÷
Glider Flying General Knowledge	10	5 ÷
SSC Ground Operations	11	0 ÷
Schweizer SGS 1-36 specific questions	18	0 ÷
Skyline Soaring Club questions	5	0 ÷
Soaring Technique	9	5 ÷
Weather	5	5 ÷
<input type="button" value="Create Test"/>		

After hitting "Create Test", you'll be taken to a page that shows you the questions that it picked for you, using the subjects that you chose, and the quantity of questions that you selected.

That page will look like this:

Review SSC Written Test	
Scramble Questions Generate New Test Print This Test 1 Edit Test Questions	
1 (53)	Proper traffic clearing procedures should always be used: A. prior to positioning on an active runway B. prior to all turns C. prior to all abnormal maneuvers D. all of the above
2 (71)	For a 'landing out', is uphill or downhill preferred? Why? A. uphill - provides steeper relative glideslope B. downhill - provides softer touch-down C. uphill- minimizes float and possibility of excessive rollout D. downhill - provides more time for fine tuning technique
3 (20)	if too much altitude is lost on the base leg to permit a safe turn to final, the best course of action is to: A. continue the pattern and land short B. land out of the base leg C. raise the nose to conserve altitude D. close the speedbrakes/spoilers to stretch the glide
4 (59)	When during the pre-landing checklist, you discover that the spoilers have frozen in the closed position. A. Use a slip to control glide path B. Extend each leg of the pattern as needed C. Select the longest runway available to you D. Use some combination of all of the above


At the top of that page, you have several options; The first is to scramble the questions again; the program will select the questions at random from the subjects you selected. One thing to note is that if you selected the maximum number of questions from subject with a small pool of questions, say 5 questions, all 5 questions will still show up, but in different places in the test.

The second button "Generate new Test" Use this in situations like... when you realize that you forgot to include ASK-21 specific questions while generating a pre-solo test for the ASK-21. It'll take you back to the beginning page, with the subject field you already selected, so you can add "5 questions for ASK-21" to the pool of questions for the test.

The third Button "Print this test"... I'll cover that in a minute.

The fourth button "Edit questions" -- Every time I see the written test, there is some question that I hate, or if you see a spelling error, or if you see somebody writing 'it's' instead of 'its' , you can go directly to editing that question from here. Just select the question number and hit the "Edit" button.

If you are satisfied with the example test that you see below, hit the "Print this Test" button. You will be taken to another page where there will be four PDFs presented to you, one with the answers -- The page will look like this.



Skyline Soaring Club, Inc.

Public Site

Documents



Members only:

- [Restricted Docs](#)
- Membership**
- [Biographies](#)
- [Your Account](#)
- [Your Flights](#)
- [List Archives](#)
- [Mailing Lists](#)
- Acft Stats**
- Students**
- Instructors**
- Badges**
- CrossCountry**
- Logsheets**
- Board Notes**
- Admin**



PDF Test Documents

[Return to Main](#)

Download each PDF here,



[Download Written Test Answers and Explanations](#)



[Test Sheet](#) [Test Sheet Answers](#)

The "Download Written Test" link is a PDF document that allows you to see the same questions in the same order that you saw in the "Review SSC Written test" page shown above. This is the "do not mark on this sheet" version of the written test.

The "Answers and Explanations" is a separate document that has all of the answers that we agreed upon, along with the explanations (sometimes sparse) as to why that answer we chose is the best one. It's kind of a big document at times.

The "Test Sheet" is the single piece of paper that the student will use to mark his answers.

The "Test Sheet Answers" contains an "X" for each question where we consider the correct answer.

Remember, this is a "written test system", which should allow us the flexibility to test on a wide range of subjects, not just a pre-solo-written test, but also gives us the ability to test incoming duty officers for their ability to do the logsheets correctly, or maybe a towpilot written test, or maybe a "how instructors teach the right way" written test for newly on-boarded instructors.