



SALES AND PROFIT DASHBOARD

Furniture

Office Supplies

Technology

Jan

Feb

Mar

Apr

May

Jun

Jul

Aug

Sep

Oct

Nov

Dec

2021

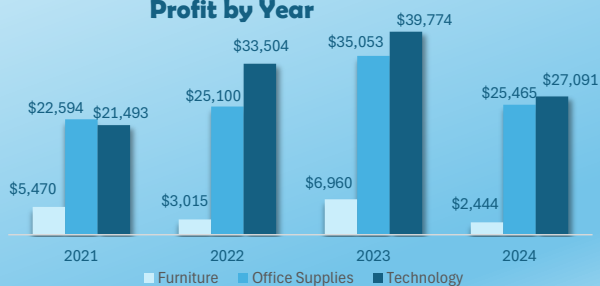
2022

2023

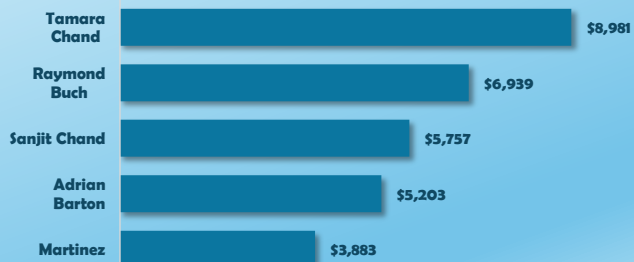
2024

**Total Sales**
\$1,928,888**Total Profit**
\$247,962

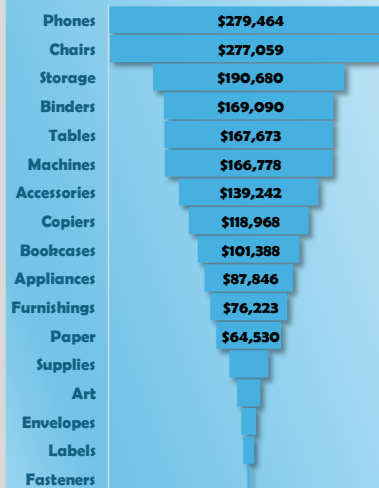
Profit by Year



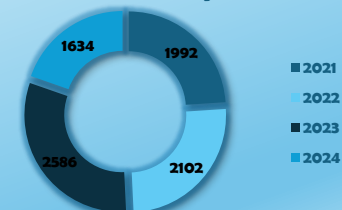
Top 5 Customers Profit



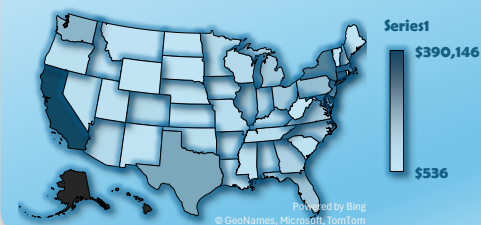
Sales by Category



Count of Customers by Year



Sales by State



Sales by Month

