

Franklin Tan

IS 218

10 May 2021

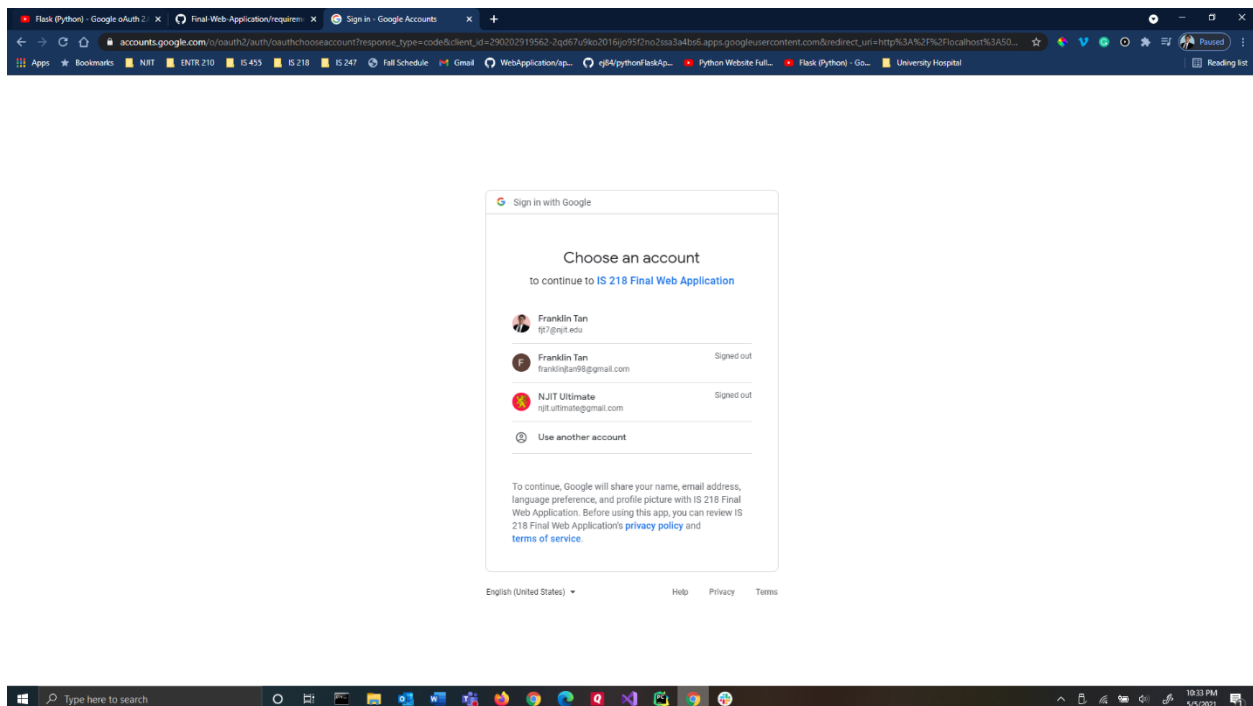
### Project Contributors:

This project was done independently with the Professor's permission to implement OAuth2 with a concept of a stock portfolio application.

### OAuth2 Login Working

As you can see, I can login with my NJIT account as well as other google accounts.

The application uses Google Developer Console to implement OAuth2. Note that only a user inside the NJIT network will be able to login.



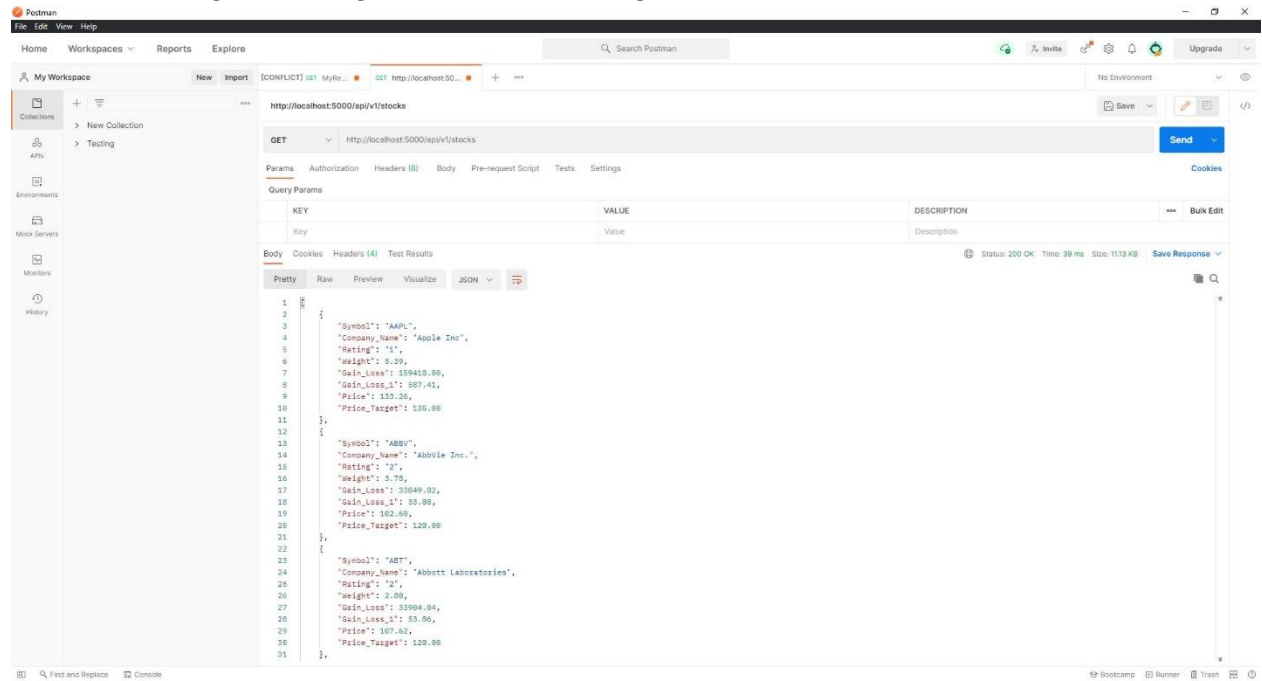
Stock Portfolio Homepage – Features Stock symbol, company ratings, weight inside the portfolio, gain/loss from total investment duration, gain/loss during the day, current stock price, and price target.

Stock Portfolio's Homepage							
Home		Raw Data		Add Stock Holdings			
Stock Symbol	Rating	Weight	Gain/Loss Total	Gain/Loss Day	Price	Price Target	
AAPL	1	5.39	159418.00	587.41	133.26	135.00	
ABBV	2	3.78	33049.02	33.80	102.60	120.00	
ABT	2	2.80	33904.04	53.86	107.62	120.00	
AMD	1	1.33	9565.95	26.12	92.38	100.00	
AMZN	2	4.61	87824.37	122.06	3195.50	3600.00	
AVGO	2	1.55	23623.43	78.34	430.22	460.00	
BA	1	2.86	21281.82	27.35	220.19	260.00	
BMY	1	3.48	7835.53	6.95	61.85	74.00	
CCI	1	3.96	-12055.85	-8.08	152.44	190.00	
COST	2	3.15	17941.46	19.71	363.27	400.00	
CRM	1	1.98	27035.09	65.14	228.46	285.00	
CVS	1	3.54	15526.59	14.51	68.08	84.00	
DD	2	4.07	34415.30	32.32	70.45	80.00	
DIS	2	2.21	26537.82	53.03	170.19	190.00	
F	1	4.35	-4956.00	-3.19	8.86	11.00	
FB	2	1.17	30933.75	320.27	270.62	300.00	
GOOGL	2	2.50	57135.20	194.49	1730.24	1850.00	
GS	2	1.83	13755.38	27.69	253.73	240.00	
HON	2	3.31	29709.59	35.00	208.35	220.00	

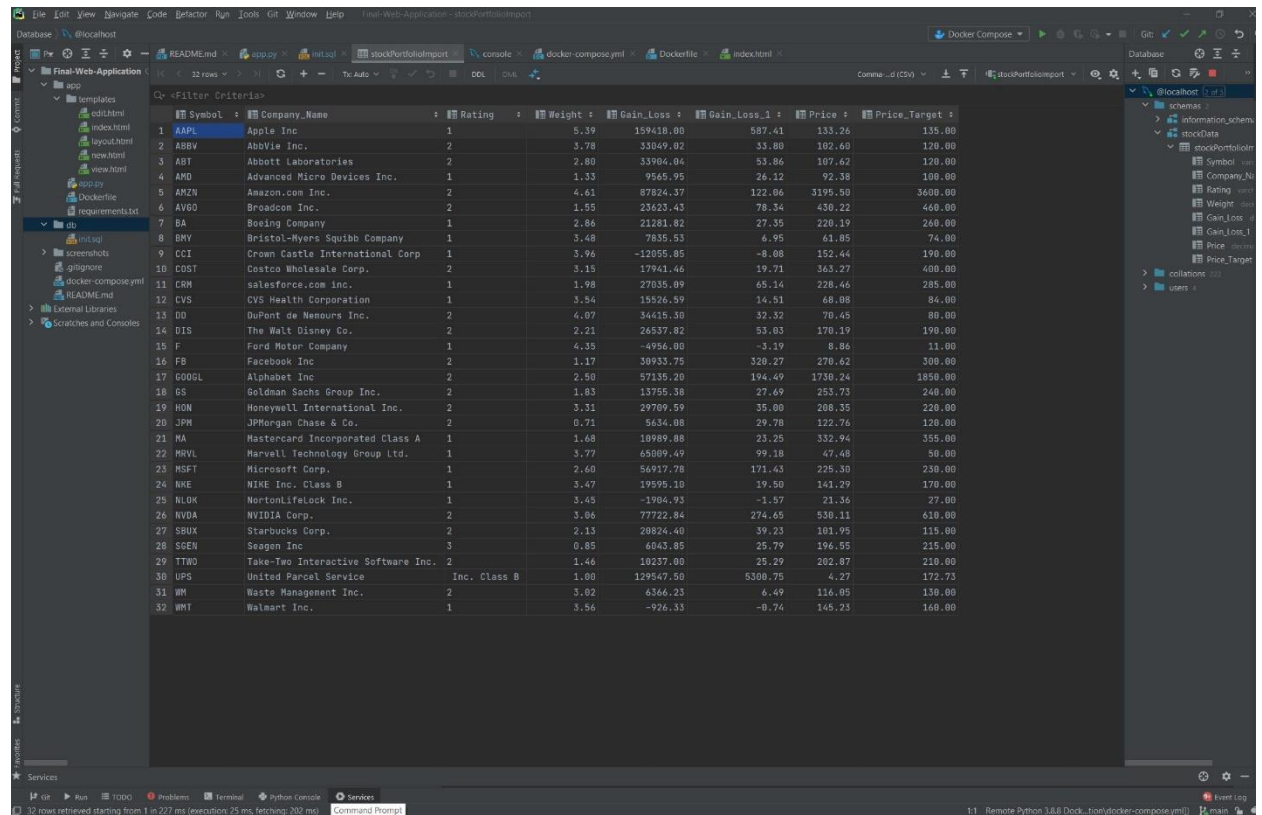
## Raw Stock Data retrieved

```
[{"Symbol": "AMPL", "CompanyName": "Amplitude Inc.", "Rating": "1", "Weight": 5.39, "GainLoss": 155810.00, "GainLoss_1": 567.41, "PriceTarget": 135.00}, {"Symbol": "ABNB", "CompanyName": "AbleVie Inc.", "Rating": "2", "Weight": 3.78, "GainLoss": 33004.00, "GainLoss_1": 50.86, "PriceTarget": 107.00}, {"Symbol": "ABB", "CompanyName": "Abbott Laboratories", "Rating": "2", "Weight": 2.80, "GainLoss": 33904.00, "GainLoss_1": 51.86, "PriceTarget": 107.00}, {"Symbol": "AMZN", "CompanyName": "Amazon.com", "Rating": "1", "Weight": 4.61, "GainLoss": 87824.37, "GainLoss_1": 122.06, "PriceTarget": 3195.50}, {"Symbol": "AVGO", "CompanyName": "Avago Technologies", "Rating": "2", "Weight": 1.55, "GainLoss": 23623.43, "GainLoss_1": 78.34, "PriceTarget": 430.22}, {"Symbol": "BA", "CompanyName": "Boeing Company", "Rating": "1", "Weight": 2.86, "GainLoss": 2161.82, "GainLoss_1": 27.35, "PriceTarget": 220.19}, {"Symbol": "BIO", "CompanyName": "BioCryst Inc.", "Rating": "1", "Weight": 3.96, "GainLoss": -12055.85, "GainLoss_1": -8.08, "PriceTarget": 152.00}, {"Symbol": "COST", "CompanyName": "Costco Wholesale Corp.", "Rating": "2", "Weight": 3.15, "GainLoss": 17941.66, "GainLoss_1": 19.71, "PriceTarget": 400.00}, {"Symbol": "CRM", "CompanyName": "Salesforce.com Inc.", "Rating": "1", "Weight": 1.98, "GainLoss": 27805.09, "GainLoss_1": 65.14, "PriceTarget": 228.46}, {"Symbol": "CVS", "CompanyName": "CVS Health Corporation", "Rating": "2", "Weight": 1.06, "GainLoss": 3586.23, "GainLoss_1": 37.50, "PriceTarget": 285.00}, {"Symbol": "DIS", "CompanyName": "The Walt Disney Co.", "Rating": "2", "Weight": 2.21, "GainLoss": 26537.82, "GainLoss_1": 53.03, "PriceTarget": 170.19}, {"Symbol": "F", "CompanyName": "Ford Motor Company", "Rating": "1", "Weight": 4.15, "GainLoss": 4956.00, "GainLoss_1": 3.19, "PriceTarget": 18.00}, {"Symbol": "FB", "CompanyName": "Facebook Inc.", "Rating": "2", "Weight": 1.17, "GainLoss": 1.17, "GainLoss_1": 0.00, "PriceTarget": 150.00}, {"Symbol": "GSK", "CompanyName": "GlaxoSmithKline plc", "Rating": "2", "Weight": 1.83, "GainLoss": 13755.38, "GainLoss_1": 27.69, "PriceTarget": 253.73}, {"Symbol": "HON", "CompanyName": "Honeywell International Inc.", "Rating": "2", "Weight": 3.31, "GainLoss": 20700.59, "GainLoss_1": 35.90, "PriceTarget": 228.00}, {"Symbol": "HWY", "CompanyName": "Harsco Corporation", "Rating": "2", "Weight": 0.67, "GainLoss": 6534.00, "GainLoss_1": 29.70, "PriceTarget": 120.00}, {"Symbol": "INTL", "CompanyName": "Intellectual Property Development Ltd.", "Rating": "1", "Weight": 3.77, "GainLoss": 65000.49, "GainLoss_1": 99.18, "PriceTarget": 47.00}, {"Symbol": "MSFT", "CompanyName": "Microsoft Corp.", "Rating": "1", "Weight": 2.60, "GainLoss": 1294.70, "GainLoss_1": 1.57, "PriceTarget": 27.00}, {"Symbol": "NDAQ", "CompanyName": "NASDAQ OMX Group Inc.", "Rating": "1", "Weight": 3.45, "GainLoss": 1004.59, "GainLoss_1": 1.57, "PriceTarget": 23.36}, {"Symbol": "NVDA", "CompanyName": "NVIDIA Corporation", "Rating": "2", "Weight": 3.86, "GainLoss": 77722.84, "GainLoss_1": 274.65, "PriceTarget": 610.00}, {"Symbol": "SBUX", "CompanyName": "Starbucks Corp.", "Rating": "2", "Weight": 2.13, "GainLoss": 28241.40, "GainLoss_1": 39.23, "PriceTarget": 120.00}, {"Symbol": "TSLA", "CompanyName": "Tesla Motors Inc.", "Rating": "2", "Weight": 1.46, "GainLoss": 10237.00, "GainLoss_1": 25.29, "PriceTarget": 210.00}, {"Symbol": "UPS", "CompanyName": "United Parcel Service of America, Inc.", "Rating": "2", "Weight": 1.02, "GainLoss": 6366.23, "GainLoss_1": 6.49, "PriceTarget": 116.00}, {"Symbol": "WMT", "CompanyName": "Wal-Mart Stores Inc.", "Rating": "2", "Weight": 3.96, "GainLoss": 15526.59, "GainLoss_1": 14.51, "PriceTarget": 68.00}, {"Symbol": "XOS", "CompanyName": "The Xosha Group Inc.", "Rating": "2", "Weight": 2.22, "GainLoss": 26537.82, "GainLoss_1": 53.03, "PriceTarget": 170.19}, {"Symbol": "YUM", "CompanyName": "Yum Brands Inc.", "Rating": "2", "Weight": 1.89, "GainLoss": 13755.38, "GainLoss_1": 27.69, "PriceTarget": 253.73}, {"Symbol": "ZTS", "CompanyName": "Zoetis Inc.", "Rating": "2", "Weight": 1.55, "GainLoss": 23623.43, "GainLoss_1": 78.34, "PriceTarget": 430.22}, {"Symbol": "AAOI", "CompanyName": "Advanced Analytics & Optimization Inc.", "Rating": "1", "Weight": 3.77, "GainLoss": 65000.49, "GainLoss_1": 99.18, "PriceTarget": 47.00}, {"Symbol": "ACI", "CompanyName": "Acacia Research Corporation", "Rating": "1", "Weight": 3.45, "GainLoss": 1004.59, "GainLoss_1": 1.57, "PriceTarget": 23.36}, {"Symbol": "ADP", "CompanyName": "Automatic Data Processing Inc.", "Rating": "2", "Weight": 3.15, "GainLoss": 17941.66, "GainLoss_1": 19.71, "PriceTarget": 400.00}, {"Symbol": "ADM", "CompanyName": "Archer-Daniels-Midland Company", "Rating": "2", "Weight": 1.06, "GainLoss": 3586.23, "GainLoss_1": 37.50, "PriceTarget": 285.00}, {"Symbol": "AGC", "CompanyName": "Allergan Inc.", "Rating": "2", "Weight": 1.98, "GainLoss": 27805.09, "GainLoss_1": 65.14, "PriceTarget": 228.46}, {"Symbol": "ALB", "CompanyName": "Aluminum Company of America", "Rating": "2", "Weight": 2.21, "GainLoss": 26537.82, "GainLoss_1": 53.03, "PriceTarget": 170.19}, {"Symbol": "ALPH", "CompanyName": "AlphaGraphics Inc.", "Rating": "2", "Weight": 4.15, "GainLoss": 4956.00, "GainLoss_1": 3.19, "PriceTarget": 18.00}, {"Symbol": "AMGN", "CompanyName": "Amgen Inc.", "Rating": "2", "Weight": 1.17, "GainLoss": 1.17, "GainLoss_1": 0.00, "PriceTarget": 150.00}, {"Symbol": "ANGL", "CompanyName": "Anglo American plc", "Rating": "2", "Weight": 1.83, "GainLoss": 13755.38, "GainLoss_1": 27.69, "PriceTarget": 253.73}, {"Symbol": "APOL", "CompanyName": "Apollo Management Corporation", "Rating": "2", "Weight": 3.31, "GainLoss": 20700.59, "GainLoss_1": 35.90, "PriceTarget": 228.00}, {"Symbol": "ARIS", "CompanyName": "Ariston Energy S.p.A.", "Rating": "2", "Weight": 0.67, "GainLoss": 6534.00, "GainLoss_1": 29.70, "PriceTarget": 120.00}, {"Symbol": "ATVI", "CompanyName": "Activision Blizzard Inc.", "Rating": "1", "Weight": 3.77, "GainLoss": 65000.49, "GainLoss_1": 99.18, "PriceTarget": 47.00}, {"Symbol": "BBIG", "CompanyName": "Beigee Inc.", "Rating": "1", "Weight": 3.45, "GainLoss": 1004.59, "GainLoss_1": 1.57, "PriceTarget": 23.36}, {"Symbol": "BKNG", "CompanyName": "Booking Holdings Inc.", "Rating": "2", "Weight": 3.86, "GainLoss": 77722.84, "GainLoss_1": 274.65, "PriceTarget": 610.00}, {"Symbol": "BRID", "CompanyName": "BridgeBio Inc.", "Rating": "2", "Weight": 2.13, "GainLoss": 28241.40, "GainLoss_1": 39.23, "PriceTarget": 120.00}, {"Symbol": "BTCH", "CompanyName": "Butterfly Network Inc.", "Rating": "2", "Weight": 1.46, "GainLoss": 10237.00, "GainLoss_1": 25.29, "PriceTarget": 210.00}, {"Symbol": "BYND", "CompanyName": "Beyond Meat Inc.", "Rating": "2", "Weight": 1.02, "GainLoss": 6366.23, "GainLoss_1": 6.49, "PriceTarget": 116.00}, {"Symbol": "CAAS", "CompanyName": "China Automotive Systems Inc.", "Rating": "2", "Weight": 3.96, "GainLoss": 15526.59, "GainLoss_1": 14.51, "PriceTarget": 68.00}, {"Symbol": "CCO", "CompanyName": "Coca-Cola Company", "Rating": "2", "Weight": 2.22, "GainLoss": 26537.82, "GainLoss_1": 53.03, "PriceTarget": 170.19}, {"Symbol": "CECO", "CompanyName": "Ceco Environmental Solutions Inc.", "Rating": "2", "Weight": 1.89, "GainLoss": 13755.38, "GainLoss_1": 27.69, "PriceTarget": 253.73}, {"Symbol": "CFR", "CompanyName": "Cardinal Financial Resources Inc.", "Rating": "2", "Weight": 1.55, "GainLoss": 23623.43, "GainLoss_1": 78.34, "PriceTarget": 430.22}, {"Symbol": "CHD", "CompanyName": "Church & Dwight Co. Inc.", "Rating": "2", "Weight": 3.77, "GainLoss": 65000.49, "GainLoss_1": 99.18, "PriceTarget": 47.00}, {"Symbol": "CHK", "CompanyName": "Chester Creek Holdings Inc.", "Rating": "2", "Weight": 3.45, "GainLoss": 1004.59, "GainLoss_1": 1.57, "PriceTarget": 23.36}, {"Symbol": "CLM", "CompanyName": "Clorox Company", "Rating": "2", "Weight": 3.15, "GainLoss": 17941.66, "GainLoss_1": 19.71, "PriceTarget": 400.00}, {"Symbol": "CMR", "CompanyName": "Comcast Media Networks Inc.", "Rating": "2", "Weight": 1.06, "GainLoss": 3586.23, "GainLoss_1": 37.50, "PriceTarget": 285.00}, {"Symbol": "COMS", "CompanyName": "Comstock Software Inc.", "Rating": "2", "Weight": 1.98, "GainLoss": 27805.09, "GainLoss_1": 65.14, "PriceTarget": 228.46}, {"Symbol": "CPRI", "CompanyName": "Capgemini SE", "Rating": "2", "Weight": 2.21, "GainLoss": 26537.82, "GainLoss_1": 53.03, "PriceTarget": 170.19}, {"Symbol": "CSGS", "CompanyName": "CGSC Group Inc.", "Rating": "2", "Weight": 4.15, "GainLoss": 4956.00, "GainLoss_1": 3.19, "PriceTarget": 18.00}, {"Symbol": "CTSH", "CompanyName": "Computer Technology Resource Inc.", "Rating": "2", "Weight": 1.17, "GainLoss": 1.17, "GainLoss_1": 0.00, "PriceTarget": 150.00}, {"Symbol": "CYS", "CompanyName": "Cysx Inc.", "Rating": "2", "Weight": 1.83, "GainLoss": 13755.38, "GainLoss_1": 27.69, "PriceTarget": 253.73}, {"Symbol": "DASH", "CompanyName": "Dash Global Inc.", "Rating": "2", "Weight": 3.31, "GainLoss": 20700.59, "GainLoss_1": 35.90, "PriceTarget": 228.00}, {"Symbol": "DBI", "CompanyName": "Deere & Co.", "Rating": "2", "Weight": 0.67, "GainLoss": 6534.00, "GainLoss_1": 29.70, "PriceTarget": 120.00}, {"Symbol": "DKS", "CompanyName": "
```

## Postman Working and turning raw data into more digestible information.



## Portfolio Connected and Running in PyCharm



## SQLizer – Used this to transform CSV into SQL Commands

The screenshot shows the SQLizer web application interface. At the top, there's a navigation bar with links: Home, About, Help & Docs, SQLizer Blog, Sign in, and Sign up. Below the navigation bar is the SQLizer logo and the tagline "Easily convert files into SQL databases". The main content area displays "All Done!" in a large font. Below this, there's a code editor showing the generated SQL commands:

```
CREATE TABLE IF NOT EXISTS Franklin_Portfolio (  
  'Symbol' VARCHAR(5) CHARACTER SET utf8,  
  'Company_Name' VARCHAR(34) CHARACTER SET utf8,  
  'Rating' VARCHAR(13) CHARACTER SET utf8,  
  'Weight' NUMERIC(3, 2),  
  'Gain_Loss' NUMERIC(8, 2),  
  'Gain_Loss_1' NUMERIC(6, 2),  
  'Price' NUMERIC(6, 2),  
  'Price_Target' NUMERIC(6, 2)  
);  
  
INSERT INTO Franklin_Portfolio VALUES  
(  
  'AAPL', 'Apple Inc.', '1', 5.39, 159418.587, 41, 133.26, 135,  
  'ABBV', 'AbbVie Inc.', '2', 3.78, 33049.02, 33.8, 102.6, 120,  
  'ABT', 'Abbott Laboratories', '2', 2.8, 33904.04, 53.86, 107.62, 120,  
  'AMD', 'Advanced Micro Devices Inc.', '1', 1.33, 9565.95, 26.12, 92.38, 100,  
  'AMZN', 'Amazon.com Inc.', '2', 4.61, 87824.37, 122.06, 3195.5, 3600,  
  'AVGO', 'Broadcom Inc.', '2', 1.55, 23623.43, 78.34, 430.22, 400,  
  'BA', 'Boeing Company', '1', 2.86, 21281.82, 27.35, 220.19, 260,  
  'BMY', 'Bristol-Myers Squibb Company', '1', 3.48, 7835.53, 6.95, 61.85, 74,  
  'CCI', 'Crown Castle International Corp', '1', 3.96, -12055.85, -8.08, 152.44, 190,  
  'COST', 'Costco Wholesale Corp.', '2', 3.15, 17941.46, 19.71, 363.27, 400,  
  'CRM', 'salesforce.com inc.', '1', 1.98, 27035.09, 65.14, 228.48, 285,  
  'CVS', 'CVS Health Corporation', '1', 3.54, 35526.59, 14.51, 68.08, 84,  
  'DQ', 'Dufont de Nemours Inc.', '2', 4.07, 34415.3, 32.32, 70.45, 80,  
  'DIS', 'The Walt Disney Co.', '2', 2.21, 26537.82, 53.03, 170.19, 190,  
  'F', 'Ford Motor Company', '1', 4.35, -4956, -3.19, 8.86, 11,  
  'FB', 'Facebook Inc.', '2', 1.17, 30933.75, 320.27, 270.62, 300,  
  'GOOGL', 'Alphabet Inc.', '2', 2.5, 57135.2, 194.49, 1730.24, 1850,  
  'GS', 'Goldman Sachs Group Inc.', '2', 1.83, 13755.38, 27.69, 253.73, 240,  
  'HON', 'Honeywell International Inc.', '2', 3.31, 29709.59, 35, 208.35, 220,  
  'JPM', 'JPMorgan Chase & Co.', '2', 0.71, 5634.08, 29.78, 122.76, 120,  
  'MA', 'Mastercard Incorporated Class A', '1', 1.68, 10989.88, 23.25, 332.94, 355,  
  'MRVL', 'Marvell Technology Group Ltd.', '1', 3.77, 65009.49, 99.18, 47.48, 50,  
  'MSFT', 'Microsoft Corp.', '1', 2.6, 56917.78, 171.43, 225.3, 230,  
  'NKE', 'Nike Inc. Class B', '1', 3.47, 19995.1, 19.5, 141.29, 170,  
  'NLOK', 'NortonLifeLock Inc.', '1', 3.45, -1904.93, -1.57, 21.36, 27,  
  'NVDA', 'NVIDIA Corp.', '2', 3.06, 77722.84, 274.65, 530.11, 610,  
  'SBUX', 'Starbucks Corp.', '2', 2.13, 20824.4, 39.23, 101.95, 115,  
  'SGEN', 'Seagen Inc.', '3', 0.85, 6043.85, 25.79, 196.55, 215,  
  'TTWO', 'Take Two Interactive Software Inc.', '2', 1.46, 10237, 25.29, 202.87, 210,  
  'UPS', 'United Parcel Service Inc. Class B', '1', 129547.5, 5380.75, 4.27, 172.73,  
  'WM', 'Waste Management Inc.', '2', 3.02, 6366.23, 6.49, 116.05, 130,  
  'WMT', 'Walmart Inc.', '1', 3.56, -926.33, -0.74, 145.23, 160
```

Below the code editor, there's a green button labeled "Download or share your completed SQL file below:". To the right of this button, there's a "Download" button and a link to "https://sqlizer.io/#/result". Below these, there's a "Convert Another File" button and a "Tweet about SQLizer!" button.

## Portfolio In CSV Format – I had to first download data from Yahoo Finance.

The screenshot shows a Microsoft Excel spreadsheet titled "Franklin Portfolio". The spreadsheet contains a list of 33 stocks, each with a Symbol, Company Name, Rating, Weight (%), Gain / Loss (\$), Gain / Loss (%), Price (\$), and Price Target. The data is as follows:

Symbol	Company Name	Rating	Weight (%)	Gain / Loss (\$)	Gain / Loss (%)	Price (\$)	Price Target
AAPL	Apple Inc.	1	5.39	159418.587	41	133.26	135
ABBV	AbbVie Inc.	2	3.78	33049.02	33.8	102.6	120
ABT	Abbott Laboratories	2	2.8	33904.04	53.86	107.62	120
AMD	Advanced Micro Devices Inc.	1	1.33	9565.95	26.12	92.38	100
AMZN	Amazon.com Inc.	2	4.61	87824.37	122.06	3195.5	3600
AVGO	Broadcom Inc.	2	1.55	23623.43	78.34	430.22	400
BA	Boeing Company	1	2.86	21281.82	27.35	220.19	260
BMY	Bristol-Myers Squibb Company	1	3.48	7835.53	6.95	61.85	74
CCI	Crown Castle International Corp	1	3.96	-12055.85	-8.08	152.44	190
COST	Costco Wholesale Corp.	2	3.15	17941.46	19.71	363.27	400
CRM	salesforce.com inc.	1	1.98	27035.09	65.14	228.48	285
CVS	CVS Health Corporation	1	3.54	35526.59	14.51	68.08	84
DQ	Dufont de Nemours Inc.	2	4.07	34415.3	32.32	70.45	80
DIS	The Walt Disney Co.	2	2.21	26537.82	53.03	170.19	190
F	Ford Motor Company	1	4.35	-4956	-3.19	8.86	11
FB	Facebook Inc.	2	1.17	30933.75	320.27	270.62	300
GOOGL	Alphabet Inc.	2	2.5	57135.2	194.49	1730.24	1850
GS	Goldman Sachs Group Inc.	2	1.83	13755.38	27.69	253.73	240
HON	Honeywell International Inc.	2	3.31	29709.59	35	208.35	220
JPM	JPMorgan Chase & Co.	2	0.71	5634.08	29.78	122.76	120
MA	Mastercard Incorporated Class A	1	1.68	10989.88	23.25	332.94	355
MRVL	Marvell Technology Group Ltd.	1	3.77	65009.49	99.18	47.48	50
MSFT	Microsoft Corp.	1	2.6	56917.78	171.43	225.3	230
NKE	Nike Inc. Class B	1	3.47	19995.1	19.5	141.29	170
NLOK	NortonLifeLock Inc.	1	3.45	-1904.93	-1.57	21.36	27
NVDA	NVIDIA Corp.	2	3.06	77722.84	274.65	530.11	610
SBUX	Starbucks Corp.	2	2.13	20824.4	39.23	101.95	115
SGEN	Seagen Inc.	3	0.85	6043.85	25.79	196.55	215
TTWO	Take Two Interactive Software Inc.	2	1.46	10237	25.29	202.87	210
UPS	United Parcel Service Inc. Class B	1	129547.5	5380.75	4.27	172.73	172.73
WM	Waste Management Inc.	2	3.02	6366.23	6.49	116.05	130
WMT	Walmart Inc.	1	3.56	-926.33	-0.74	145.23	160