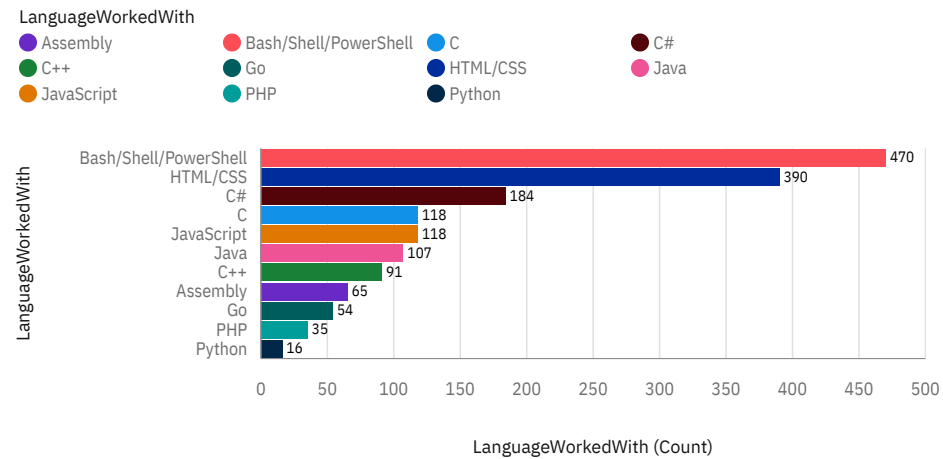
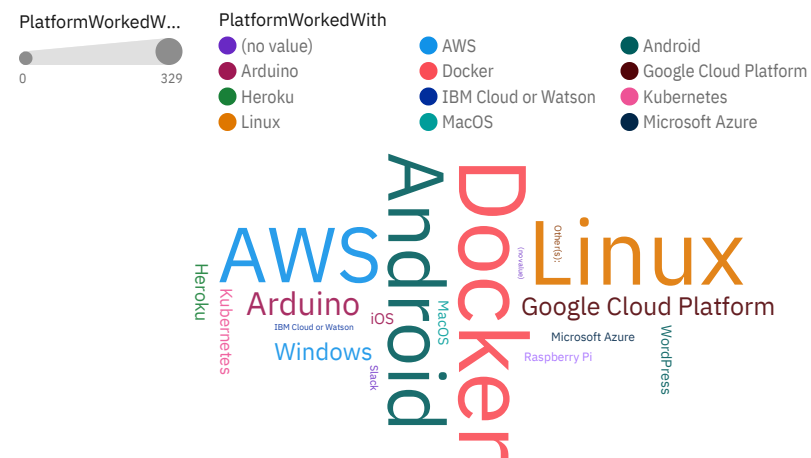


Current Technology Usage

Top 10 Languages Worked with

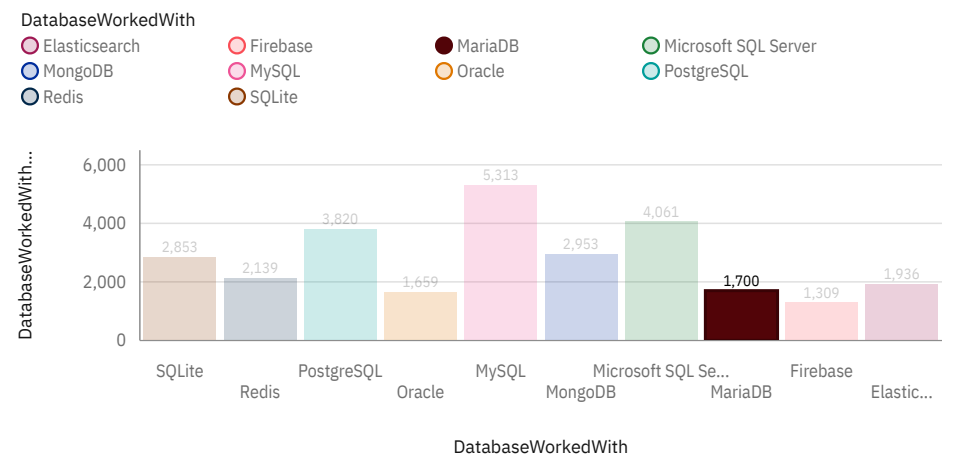


Platform Worked With



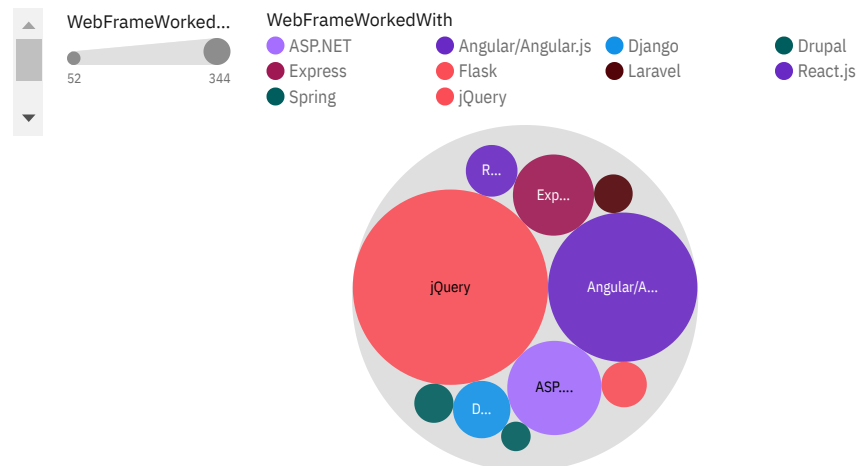
1 Top 10 Database Worked With

2



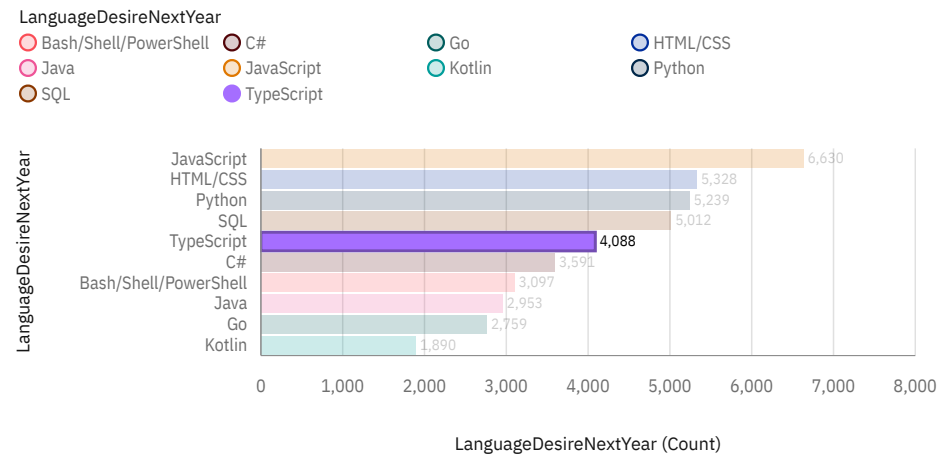
3 WebFrameWorkedWith

4

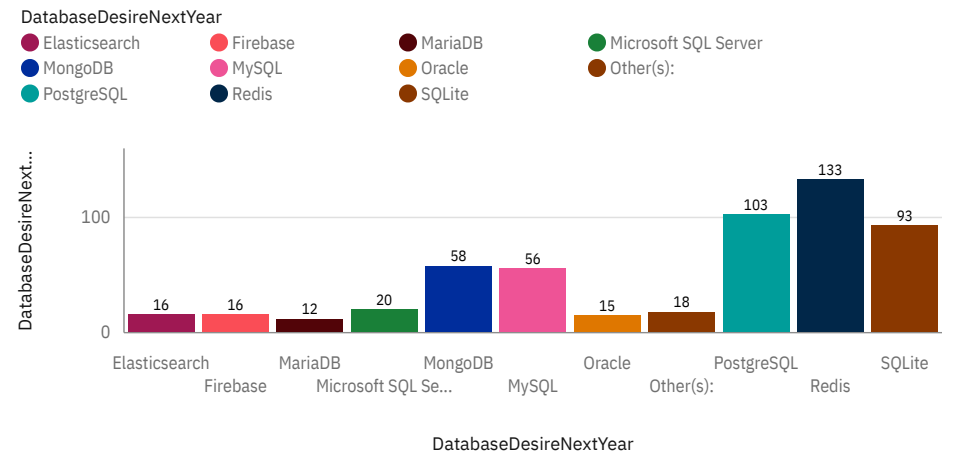


Future Technology Trend

LanguageDesireNextYear

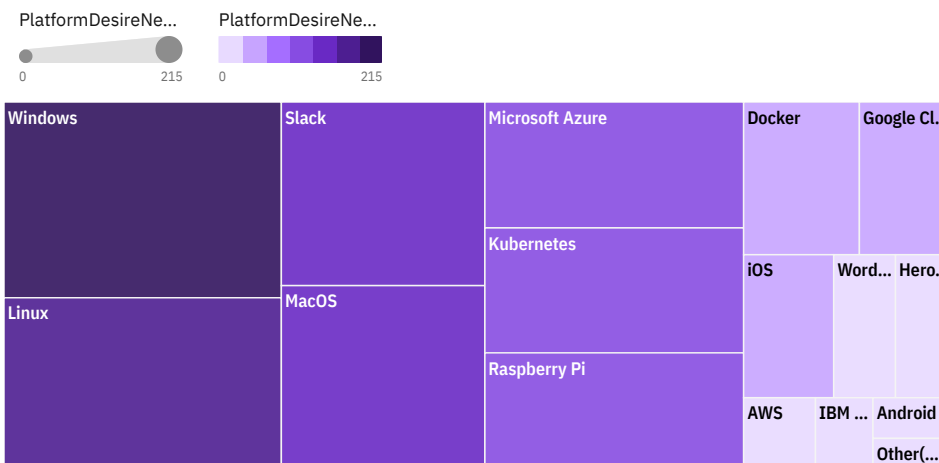


5 DatabaseDesireNextYear

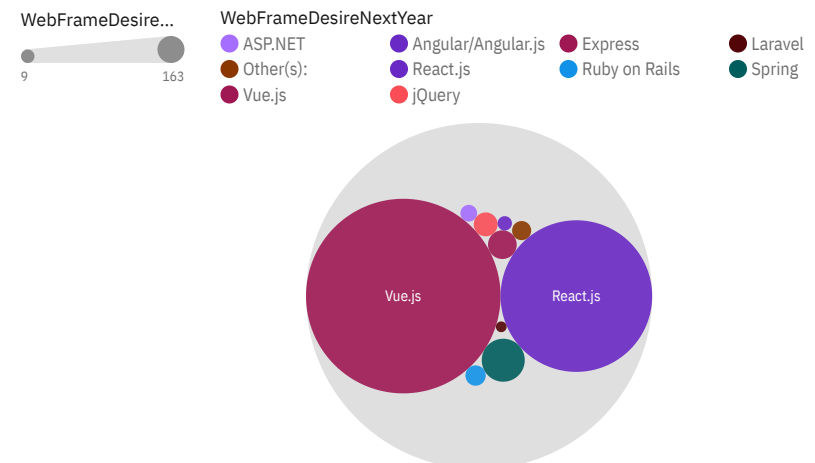


6

PlatformDesireNextYear



7 WebFrameDesireNextYear



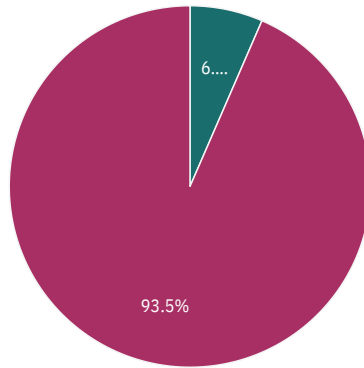
8

Demographics

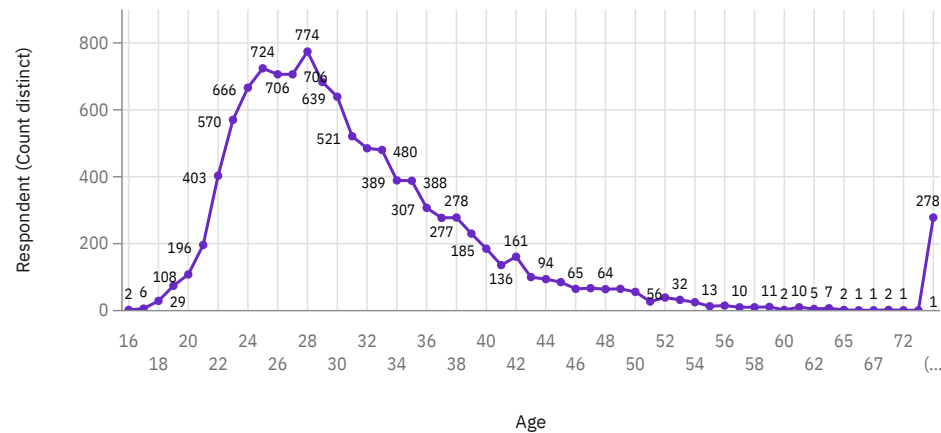
Respondent Classified by Gender

Gender

● Woman ● Man



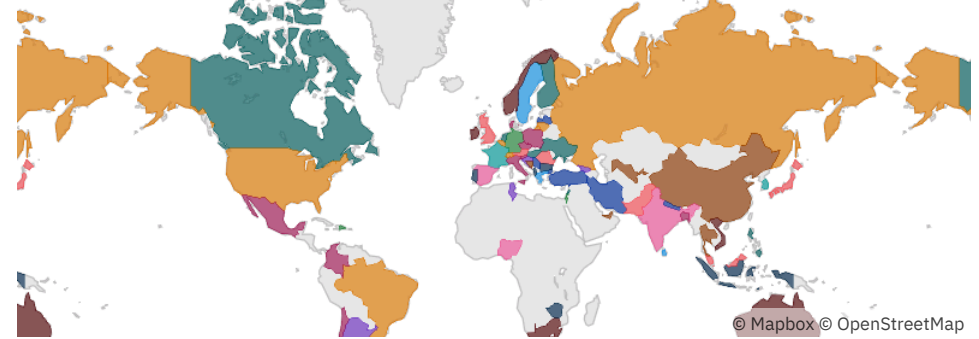
Respondent Count by Age



Respondent for Country regions

Respondent

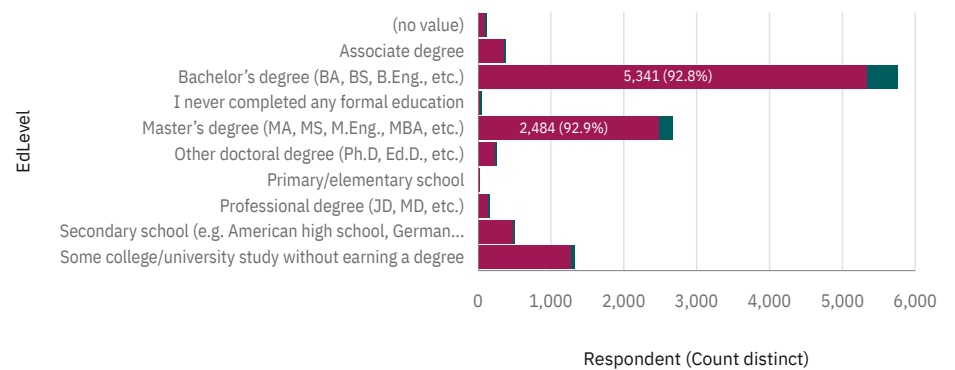
● 16 ● 17 ● 19 ● 24 ● 49 ● 50 ● 53 ● 57 ● 62 ● 67 ● 68 ● 86 ● 87
 ● 92 ● 109 ● 111 ● 114 ● 117 ● 118 ● 119 ● 140 ● 144 ● 163 ● 174 ● 176 ● 188
 ● 201 ● 211 ● 213 ● 217 ● 219 ● 224 ● 241 ● 246 ● 254 ● 259 ● 268 ● 279 ● 304
 ● 305 ● 310 ● 326 ● 330 ● 332 ● 351 ● 373 ● 374 ● 383 ● 388 ● 400 ● 401 ● 402



Respondent by EdLevel colored by Gender

Gender

● Man ● Woman



Filter(s) applied to the visualization(s):**Widget 1**

DatabaseWorkedWith Includes: MariaDB
LanguageWorkedWith All
LanguageWorkedWith Top 10

Widget 2

DatabaseWorkedWith Includes: MariaDB
LanguageWorkedWith All
DatabaseWorkedWith Top 10

Widget 3

DatabaseWorkedWith Includes: MariaDB
LanguageWorkedWith All

Widget 4

DatabaseWorkedWith Includes: MariaDB
LanguageWorkedWith All
WebFrameWorkedWith Top 10

Widget 5

LanguageDesireNextYear Includes: TypeScript
LanguageDesireNextYear Top 10

Widget 6

LanguageDesireNextYear Includes: TypeScript
DatabaseDesireNextYear Top 10

Widget 7

LanguageDesireNextYear Includes: TypeScript

Widget 8

LanguageDesireNextYear Includes: TypeScript
WebFrameDesireNextYear Top 10

Widget 9

Gender Includes: Woman, Man

Widget 10

Gender Includes: Woman, Man

Widget 11

Gender Includes: Woman, Man

Widget 12

Gender Includes: Woman, Man