

Resource Name	Resource Type	Format	Language	Links
Proactive Disclosure - Travel Expenses	Dataset	CSV	English French	Access
Directive on the Management of Expenditures on Travel, Hospitality and Conferences	Website	HTML	English	Access
Directive on the Management of Expenditures on Travel, Hospitality and Conferences	Website	HTML	French	Access
Search Government Travel Expenses	Website	HTML	English	Access
Search Government Travel Expenses	Website	HTML	French	Access
Proactive Disclosure - Travel Expenses Nothing to Report	Dataset	CSV	English French	Access
Data Dictionary - Travel	Dataset	DOCX	English	Access
Data Dictionary - Travel	Dataset	DOCX	French	Access
Data Dictionary - Proactive Disclosure - Travel Expenses	Guide	JSON	English French	Access
Data Dictionary - Proactive Disclosure - Travel Expenses	Guide	XLSX	English French	Access

Additional Information

Contact Email: open-ouvert@tbs-sct.gc.ca

Keywords:

[Proactive Disclosure](#) [PD](#)

Subject:

[Government and Politics](#)
[Information and Communications](#)

Maintenance and Update Frequency: Quarterly

Date Published: 2016-01-29

Date Modified: 2016-01-29

Openness Rating: ★★☆☆

About this Record

Record Released: 2017-02-20

Record Modified: 2021-01-22

Record ID: 009f9a49-c2d9-4d29-a6d4-1a228da335ce

Metadata:

[Link to JSON format](#)

[DCAT \(JSON-LD\)](#)

[DCAT \(XML\)](#)

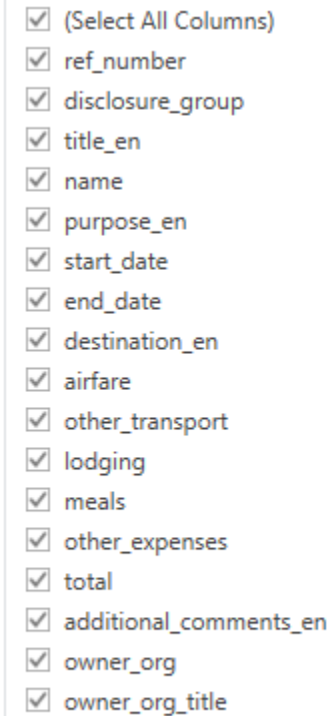
[Atom Feed](#)

PROACTIVE DISCLOSURE: TRAVEL EXPENSES

- Our group used open.canada.ca
- This dataset consolidates all the Travel Expense reports submitted by federal institutions.
- It is important to note that the government is interested in reducing expenses, reason enough to collect this data year to year.
- Travel Expenses: The rules and principles are outlined in the Policies for Ministers' Offices, in Treasury Board's Travel Directive and Special Travel Authorities.

INITIAL EXPLORATION

- The dataset presents a number of categories to explore.
- The uncleaned data is extensive, showing 1 000 000+ entries over the span of 18 years.
- A number of categories can be removed: ref_number, disclosure_group, the French categories, additional_comments, owner_org.
- Our group chose to focus on the last three years: 2018, 2019 and 2020.
- After the initial clean, the data is reduced significantly with just over 300 000 entries.



A screenshot of a column selection interface, likely from a data analysis tool. It features a list of columns with checkboxes next to them. All checkboxes are checked, indicating that all columns are selected. The columns listed are: (Select All Columns), ref_number, disclosure_group, title_en, name, purpose_en, start_date, end_date, destination_en, airfare, other_transport, lodging, meals, other_expenses, total, additional_comments_en, owner_org, and owner_org_title.

<input checked="" type="checkbox"/>	(Select All Columns)
<input checked="" type="checkbox"/>	ref_number
<input checked="" type="checkbox"/>	disclosure_group
<input checked="" type="checkbox"/>	title_en
<input checked="" type="checkbox"/>	name
<input checked="" type="checkbox"/>	purpose_en
<input checked="" type="checkbox"/>	start_date
<input checked="" type="checkbox"/>	end_date
<input checked="" type="checkbox"/>	destination_en
<input checked="" type="checkbox"/>	airfare
<input checked="" type="checkbox"/>	other_transport
<input checked="" type="checkbox"/>	lodging
<input checked="" type="checkbox"/>	meals
<input checked="" type="checkbox"/>	other_expenses
<input checked="" type="checkbox"/>	total
<input checked="" type="checkbox"/>	additional_comments_en
<input checked="" type="checkbox"/>	owner_org
<input checked="" type="checkbox"/>	owner_org_title

METADATA/DATA DICTIONARY - TRAVEL

Dataset Fields

Field Names	Brief Descriptions	Format
ref_number	Reference Number	Text
disclosure_group	Disclosure Group	Text
title_en	Title (English)	Text
title_fr	Title (French)	Text
name	Name	Text
purpose_en	Purpose of Travel (English)	Text
purpose_fr	Purpose of Travel (French)	Text
start_date	Travel Start Date	Date
end_date	Travel End Date	Date
destination_en	Destination (English)	Text
destination_fr	Destination (French)	Text
airfare	Airfare	Numeric
other_transport	Other Transportation	Numeric
lodging	Accommodation	Numeric
meals	Meals and incidentals	Numeric
other_expenses	Other Expenses	Numeric
total	Total Amount	Numeric
additional_comments_en	Additional Comments (English)	Text
additional_comments_fr	Additional Comments (French)	Text
owner_org	Owner Organisation Code	Text
owner_org_title	Owner Organisation Title (English and French)	Text

Data Dictionary

Attribute	Attribute Description
Field Name	This text should correspond directly with the field name in your template
Description	This provides a brief description of the element
Obligation	Indicates whether the element is required to always or sometimes be present (i.e., contain a value). Options are: <ul style="list-style-type: none"> • Mandatory • Mandatory, conditional • Optional
Condition	Describes the condition or conditions according to which a value shall be present
Format Type	Indicates the required format of the values, if any, at the file level. "Free text" indicates that the value may be input using natural language (i.e., there is no constraint) while "Text" indicates the value comes from a controlled vocabulary specified in the Encoding Scheme attribute
Validation	Indicates what the system will accept in this field
Validation Errors	This section indicates when an error has been made. It will detail the error and provide instruction on how to correct it.

Data Dictionary: Entry Sample

Attribute	Attribute Description
Field Name	Purpose of Travel (English)
Description	A description of the reason for the government trip in question. The description should be succinct (one line if possible) and provide users with a general sense of the trip's purpose. Use of acronyms should be avoided, in English.
Obligation	Mandatory
Condition	N/A
Format Type	Free text
Validation	This field must not be empty

POTENTIAL QUESTIONS TO EXPLORE

1. Which factions of the Government have spent the most in 2018, 2019 and 2020? (Overall totals)
2. Where are the majority of travel expenses going?
3. Where are the most popular destinations?
4. Is there a consistency in the role of the travelling individual?
5. What effect did COVID-19 have on expenses?

SELECTED QUESTIONS

1. Which factions of the Government have spent the most in 2018, 2019 and 2020? (Combined yearly totals)

2. Where are the majority of travel expenses going?

~~3. Where are the most popular destinations?~~

~~4. Is there a consistency in the role of the travelling individual?~~

5. What effect did COVID-19 have on expenses?

DATA QUALITY ISSUES

Field	Issue	Magnitude	Decision Taken
End Date	Wrong Values: a) Wrong Format b) Impossibly high years (e.g. year 21xx, 3xxx)	9 records	Corrected to mimic "Start Date"
End Date	Some "End Dates" are blank	804 records	Corrected to mimic "Start Date"
Total (expenses)	"Total" expenses exceeding 300K CAD for short trips, likely a decimal oversight	4 records	Corrected using the sum of all expense fields (e.g. airfare + other + lodging)
Total (expenses)	"Total" expenses are not equal to the sum of all individual expenses (e.g. airfare + other + lodging)	2266 records	Noted these records, decided to use anyway for overall totals
Airfare, other_transport, lodging, meals	Extreme values exceeding 800K	4 records	Decided to ignore values as only the "Total" field was required for analysis

Issue	Decision Taken
The year 2020 is limited with data from January to November (December is excluded)	Ignore – the Analysis was performed on an overall annual basis. Assumed that December 2020 would not significantly change the analysis due to COVID-19 and the travel restrictions in place.
Prior to 2018, many divisions do not have travel data	Ignore – the group decided to focus on the last 3 of available data to address the assignment business question

DATA QUALITY ISSUES - VISUALS

start_date	end_date
43,418.00	43,431.00
43,833.00	43,840.00
43,613.00	43,641.00
41,688.00	41,699.00
39,549.00	39,565.00
43,141.00	43,155.00

Date Filters

Search (All)

☒ (Select All)

☒ 3013

☒ 2208

☒ 2206

☒ 2109

☒ 2108

☒ 2021

☒ 2020

start_date	end_date	end_date_corr
31-Oct-18	02-Nov-2108	02-Nov-18
01-Apr-20	31-Mar-2021	30-Apr-20
14-Oct-14	0001-01-01	14-Oct-14
04-Nov-15	1156-12-09	04-Nov-15
30-Nov-16	1116-12-08	30-Nov-16
31-Jan-13	31-Jan-3013	31-Jan-13
17-Jan-06	19-Jan-2206	17-Jan-06
24-Jul-08	24-Jul-2208	24-Jul-08
29-May-19	02-Jun-2109	02-Jun-19

Date Filters

Search (All)

☒ 2020

☒ January

☒ February

☒ March

☒ April

☒ May

☒ June

☒ July

☒ August

☒ September

☒ October

☒ November

☒ 2019

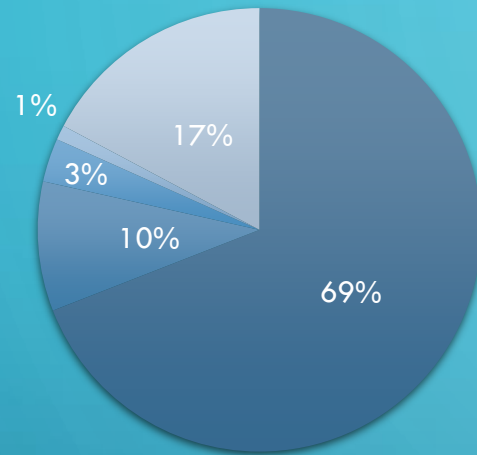
OK Cancel

airfare	other_transport	lodging	meals	other_expenses	total
475.14	16.05	416.56	85.40	42.00	309,309.00
508.76	24.42	-	34.25	21.00	313,313.00
2,051.99	317.50	501.28	644.43	-	314,314.00
-	238.98	224.91	114.40	21.00	315,315.00
2,264.00	82.65	622.57	865,324.60	-	3,380.32
-	1,926,107.00	405.00	221.00	7.00	653.00
1.83317E+18	48.52	664.12	237.15	31.08	3354.85
774.56	-	3,228,626.16	199.15		1,270.41

QUESTION 1: WHICH FACTIONS OF THE GOVERNMENT SPENT THE MOST?

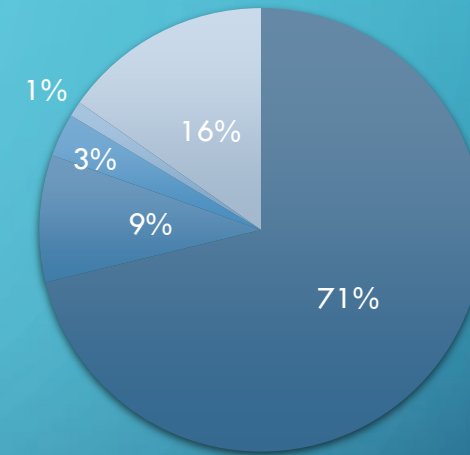
#1 – NATIONAL DEFENCE

2018



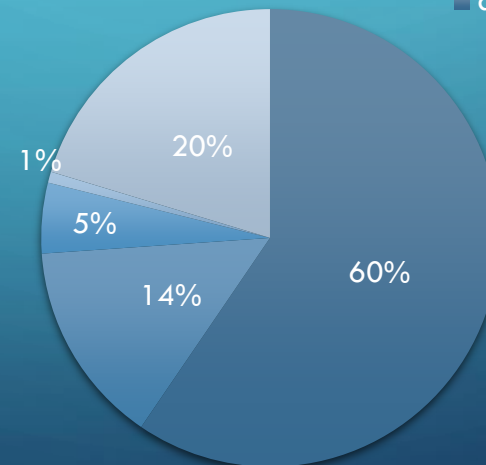
airfare meals other_transport other_expenses lodging

2019



airfare meals other_transport other_expenses lodging

2020

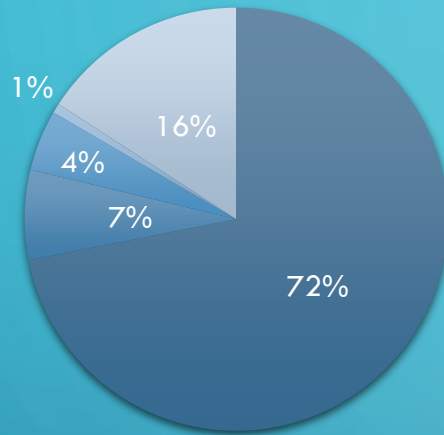


airfare meals other_transport other_expenses lodging

QUESTION 1: WHICH FACTIONS OF THE GOVERNMENT SPENT THE MOST?

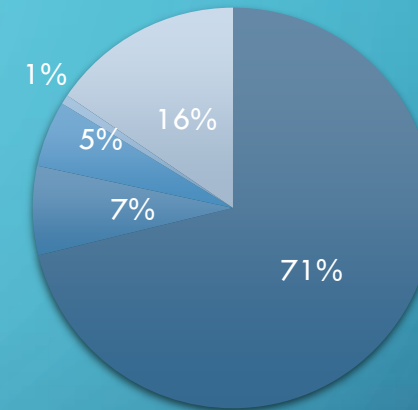
#2 – DEPARTMENT OF FINANCE

2018



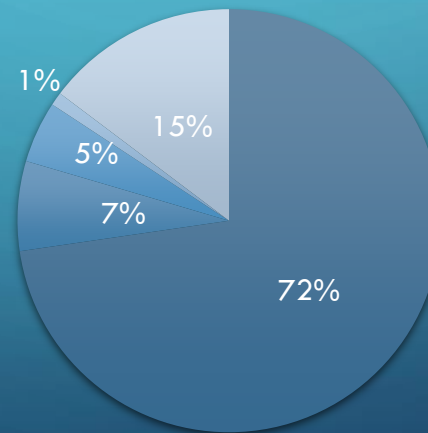
■ airfare ■ meals ■ other_transport ■ other_expenses ■ lodging

2019



■ airfare ■ meals ■ other_transport ■ other_expenses ■ lodging

2020

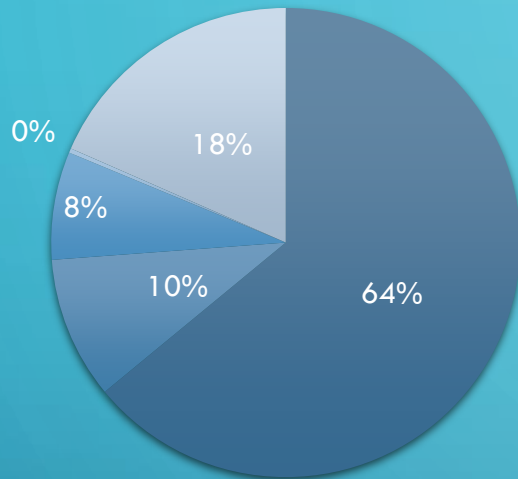


■ airfare ■ meals ■ other_transport ■ other_expenses ■ lodging

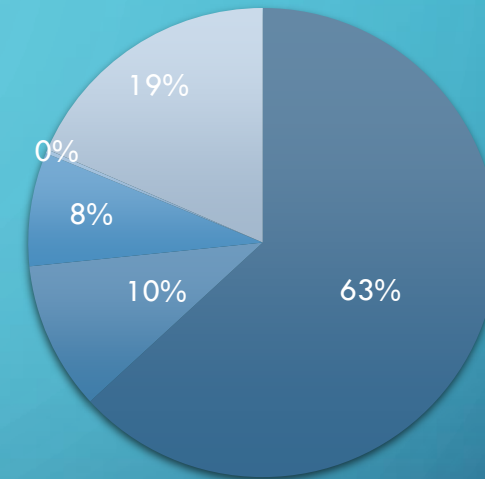
QUESTION 1: WHICH FACTIONS OF THE GOVERNMENT SPENT THE MOST?

#3 – INNOVATION, SCIENCE AND ECONOMIC DEVELOPMENT

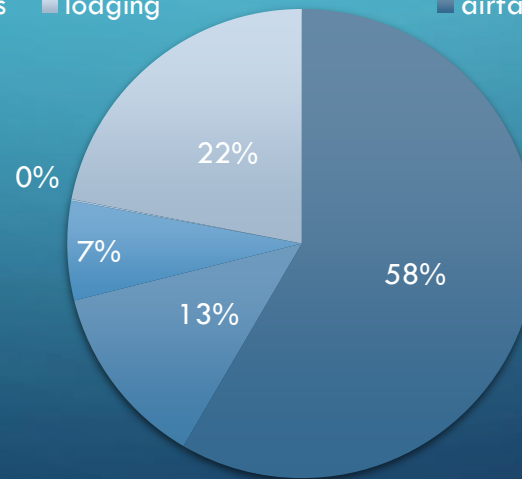
2018



2019



2020



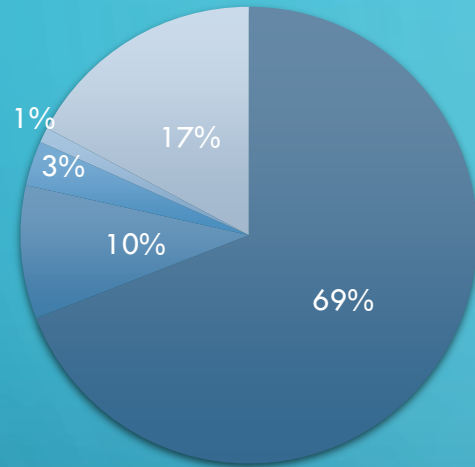
airfare meals other_transport other_expenses lodging

airfare meals other_transport other_expenses lodging

airfare meals other_transport other_expenses lodging

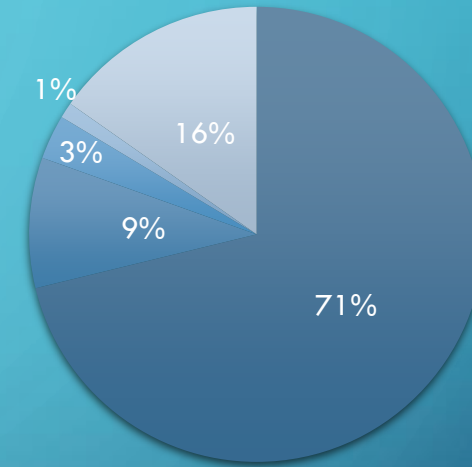
QUESTION 2: WHERE ARE THE MAJORITY OF TRAVEL EXPENSES GOING?

2018



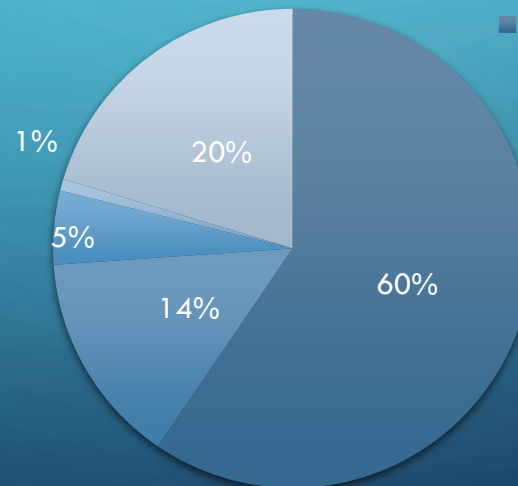
airfare meals other_transport
other_expenses lodging

2019



airfare meals other_transport other_expenses lodging

2020

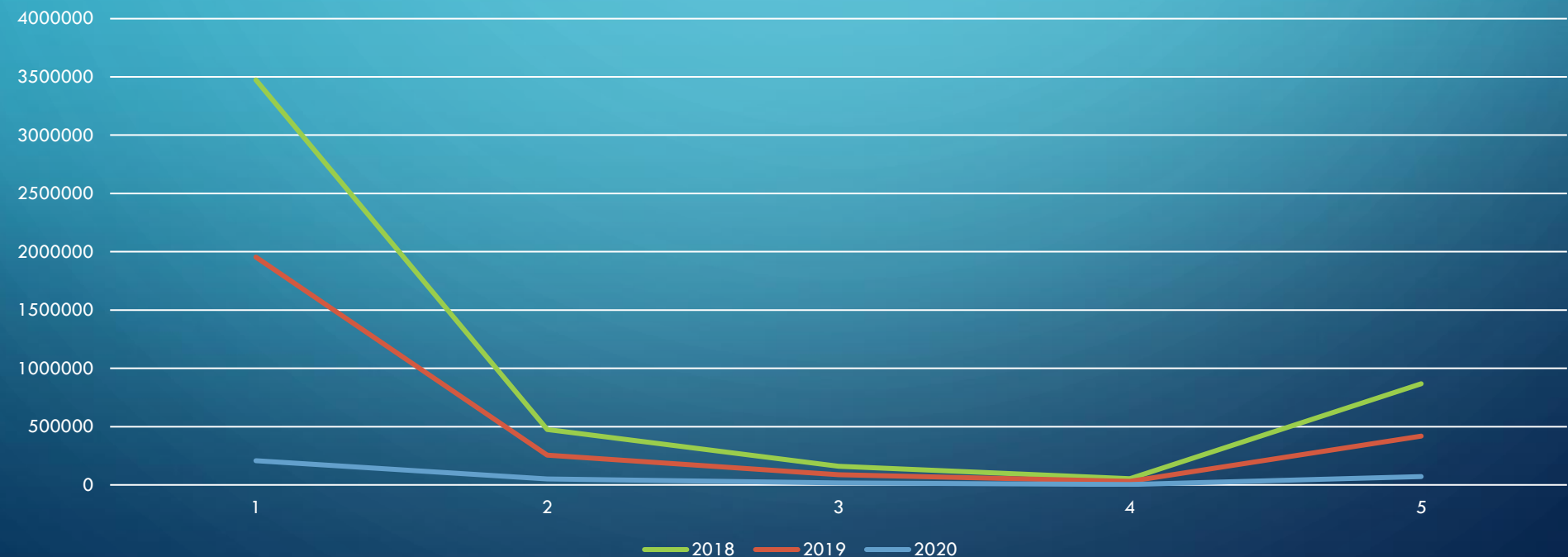


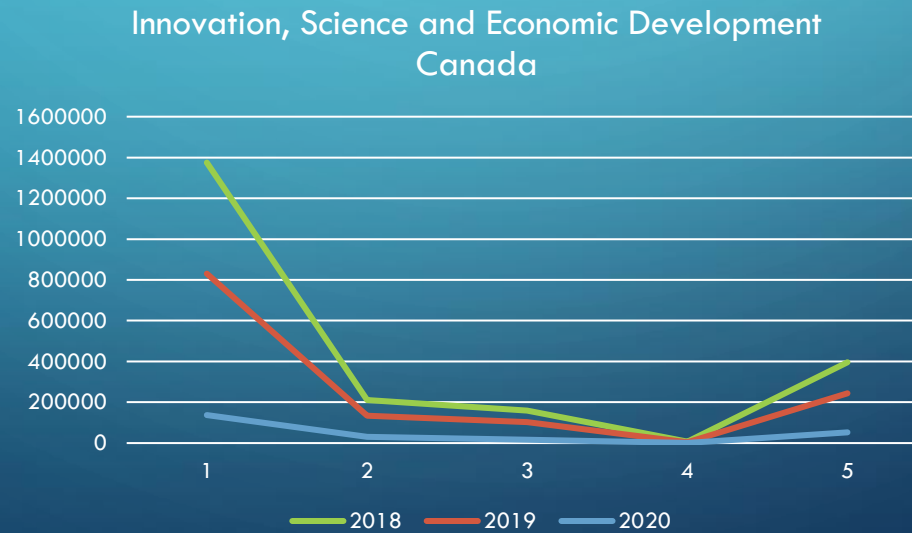
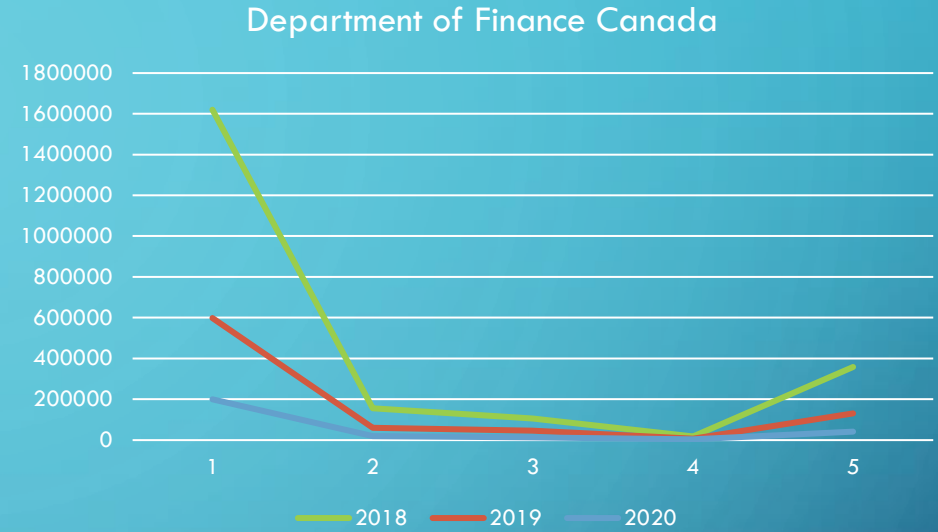
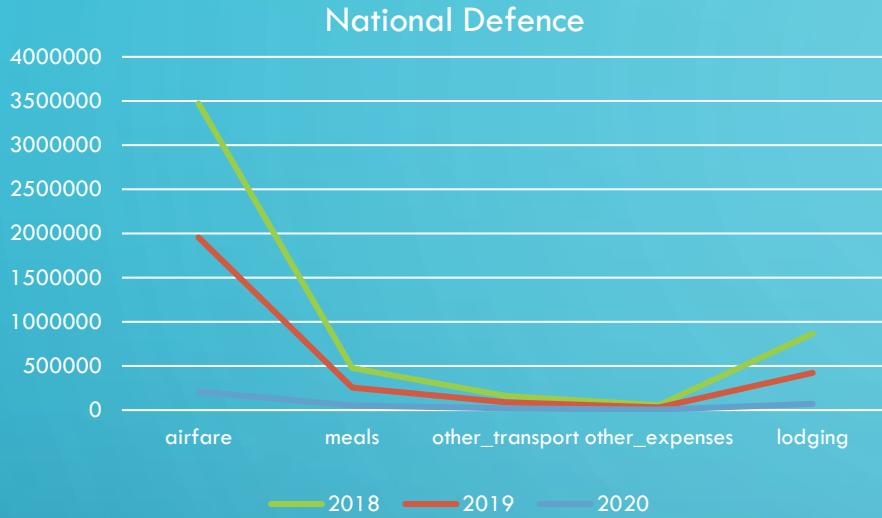
airfare meals other_transport other_expenses lodging

QUESTION 3: WHAT EFFECT DID COVID-19 HAVE ON EXPENSES?

Year	airfare	meals	other_transport	other_expenses	lodging
2018	3473708.82	474849.35	159920.89	53843.96	866956.87
2019	1954364.1	254313.98	86756.76	30620.59	419079.41
2020	206994.52	50035.43	17329.68	2716.51	70710.1
2019 % of 2018	56%	54%	54%	57%	48%
2020 % of 2019	11%	20%	20%	9%	17%

Total





FINAL THOUGHTS

- Top three spenders with totals:
 1. National Defence - \$4 898 761.56
 2. Department of Finance - \$2 250 185.86
 3. Innovation, Science and Economic Development - \$2 148 289.17
- Airfare was the main expense for all of the top three companies.
 - The average percentage spent on airfare was between 60 – 70% of total travel expenses.
- COVID-19 had a huge impact on government spending relating to travel.
 - In 2019, just under \$2 000 000 was spent on travel;
 - In 2020, not even \$150 000 was spent on travel.
- Even without the effects of COVID-19, the graph shows a decrease in travel expenses from 2018 to 2019 of significant value.
 - 2018: Approximately \$3 500 000;
 - 2019: Approximately \$2 000 000.