

Sales Report



118,73 Mi

Total de Vendas

1,13 Mi

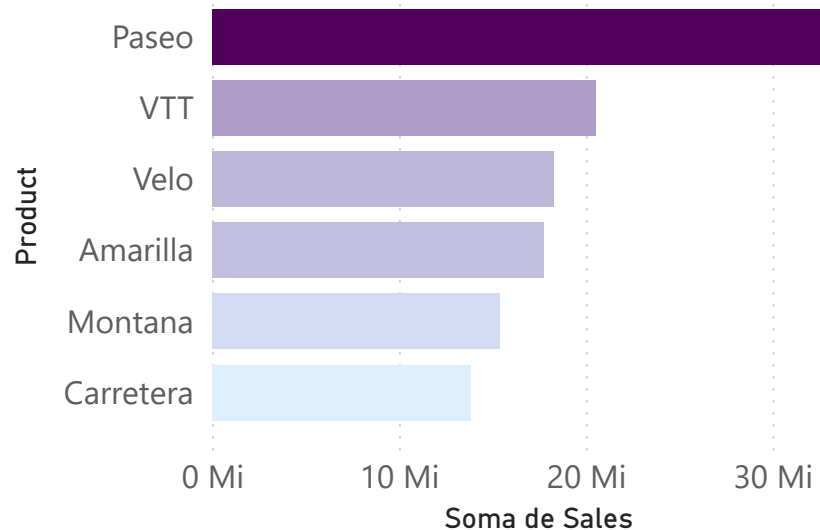
Unidades Vendidas

Visão Produto

Visão Segmento

Soma de Sales por Product

Soma de Sales 13,82 Mi 33,01 Mi



Selecione a data

01/09/2013



01/12/2014



Vendas por Período



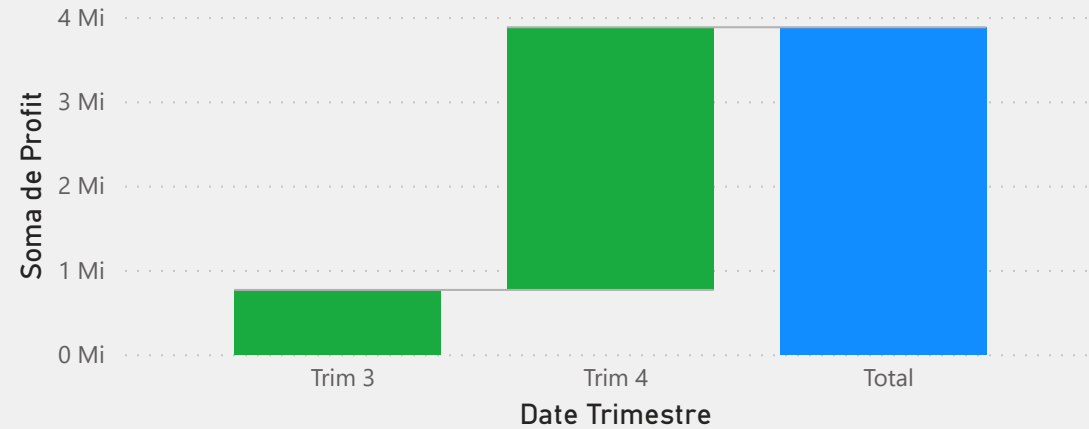
Trimestre	2013	2014	Total
⊕ Trim 1		19.492.152,94	19.492.152,94
⊕ Trim 2		22.693.879,95	22.693.879,95
⊕ Trim 3	4.484.000,03	20.366.239,84	24.850.239,87
⊕ Trim 4	21.931.255,48	29.758.822,02	51.690.077,50
Total	26.415.255,51	92.311.094,75	118.726.350,26

Report de Lucro Detalhado

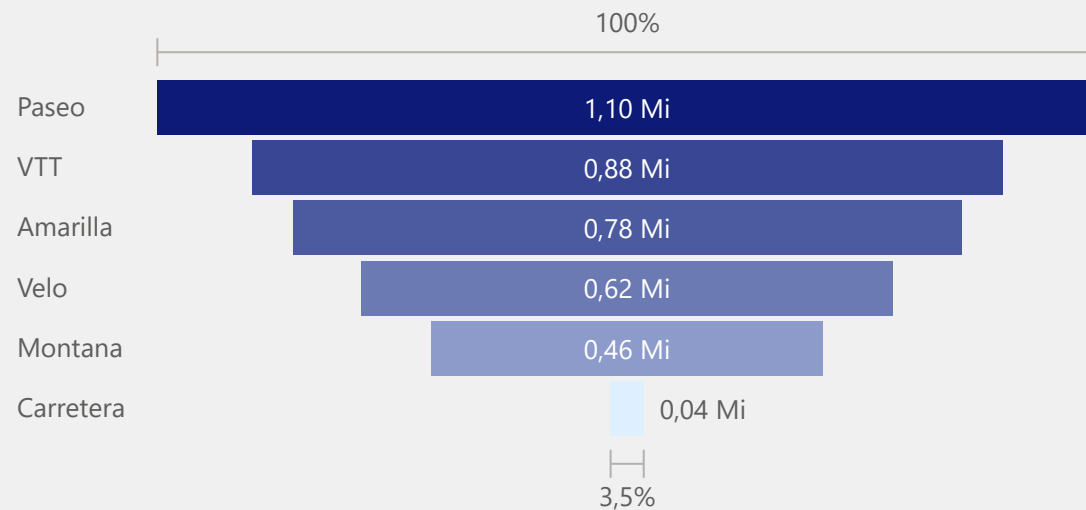


Soma de Profit por Trimestre

● Aumentar ● Diminuir ● Total



Soma de Profit por Product



Ano

✕

Country

2013

Soma de Profit
3.878.464,51

2013

3.878.464,51

Canada
803.671,78

France
811.332,17

Germany
1.118.219,47

Mexico
592.670,26

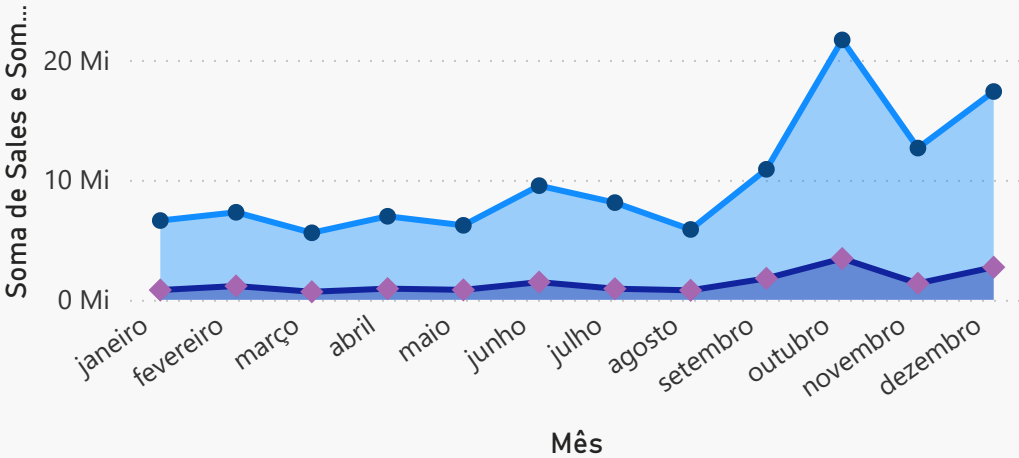
United States of Amer
552.570,83

Report de Vendas Detalhado



Vendas por Período

Soma de Sales
Soma de Profit



Trimestre	2013	2014	Total
Trim 4	3.114.861,48	4.412.352,02	7.527.213,50
Trim 3	763.603,03	2.738.064,34	3.501.667,37
Trim 2		3.232.378,45	3.232.378,45
Trim 1		2.632.442,94	2.632.442,94
Total	3.878.464,51	13.015.237,75	16.893.702,26

Vendas e Gross x Período

Soma de Sales
Soma de Gross Sales

