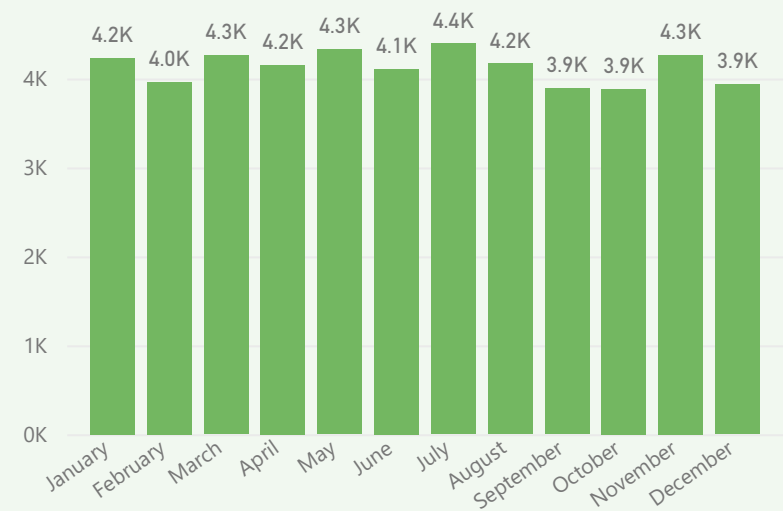




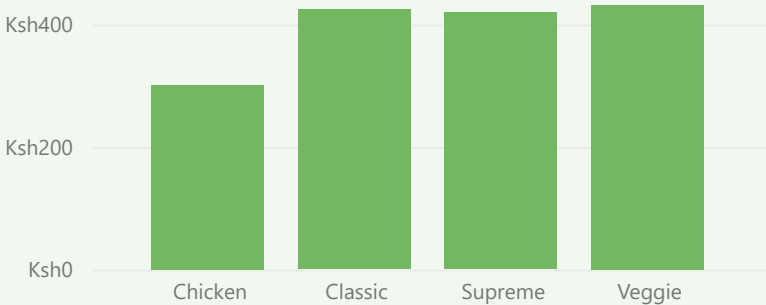
By Category

Category	
Chicken	Supreme
Classic	Veggie

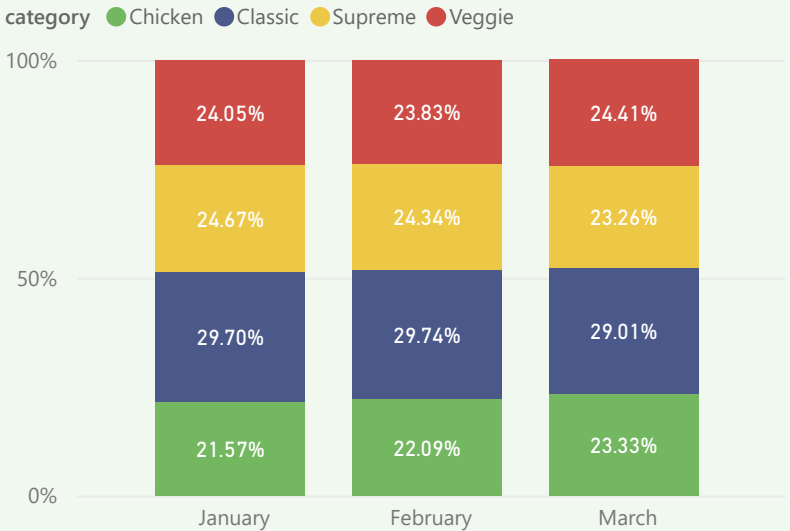
Sum of quantity by Month



Sum of price by category



Sum of quantity by Year, Quarter, Mont...



Across category, Veggie had the most interesting recent trend and started trending down on January 2015, falling by 7.40% (222) in 3 quarters.

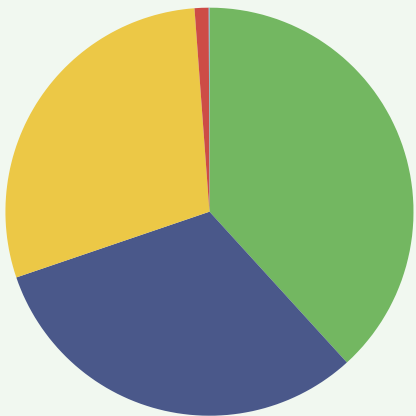
Sum of quantity trended down, resulting in a 2.97% decrease between January 2015 and October 2015.

Sum of quantity started trending down on January 2015, falling by 2.97% (370) in 3 quarters.

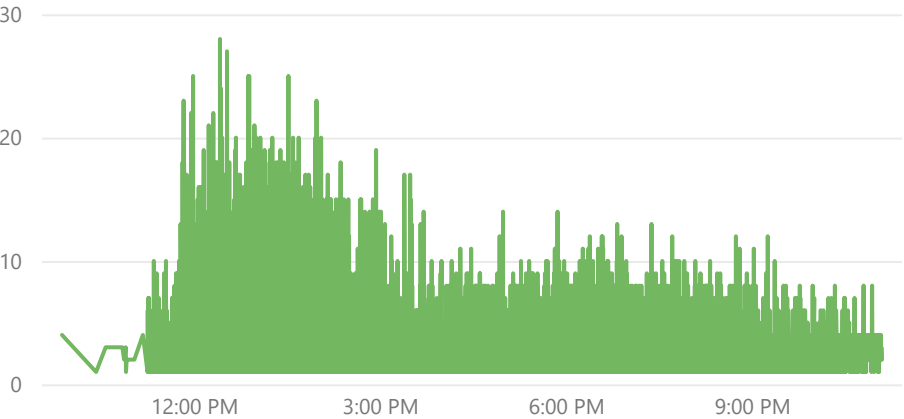
Sum of quantity dropped from 12454 to 12084 during its steepest decline between January 2015 and October 2015.

Sum of quantity by size


size ● L ● M ● S ● XL ● XXL



Sum of quantity by time



size (groups)



Sum of quantity by Year, Quarter and category

