

Year, Quarter, Month, Day

2014

2015

hotel

City Hotel

Resort Hotel

country

ABW

AGO

\$10.23M

Sum of Revenue

\$104.44

Average of adr

367.94K


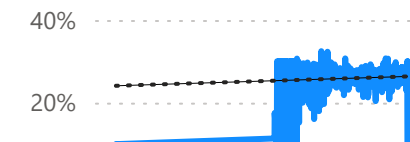

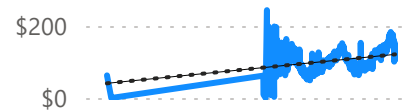
Total nights

25.80%

Average of Discount

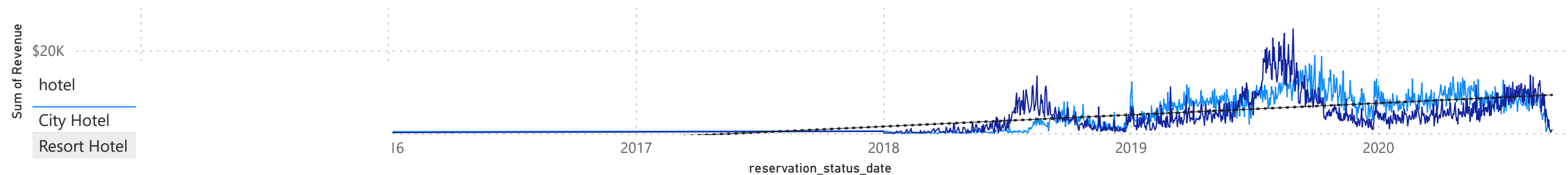
8.69K

car space



Sum of Revenue by reservation_status_date and hotel

hotel City Hotel Resort Hotel



Sum of Revenue by hotel

Year	Sum of Revenue	Sum of required_car_parking_spaces	Parking Percentage
2019	\$5,490,161.455499928	5,161.00	2.50%
2020	\$3,512,222.125499906	2,248.00	2.05%
2018	\$1,228,662.336500011	1,283.00	2.49%
2014	\$276.32	0.00	0.00%
Total	\$10,231,322.23749985	8,692.00	2.36%

