

99K

Nb Commandes

95K

Nb Clients

13,59M

Total Ventes

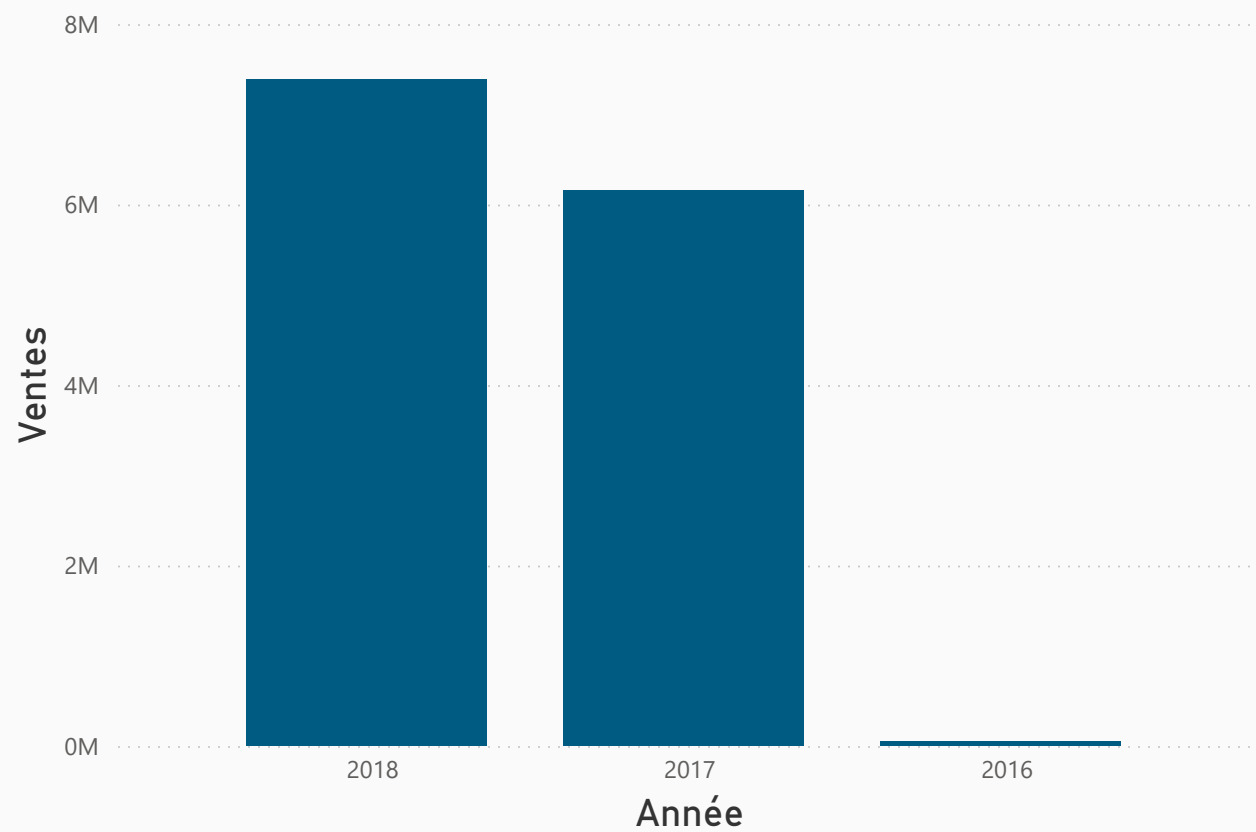
33K

Nb Produits

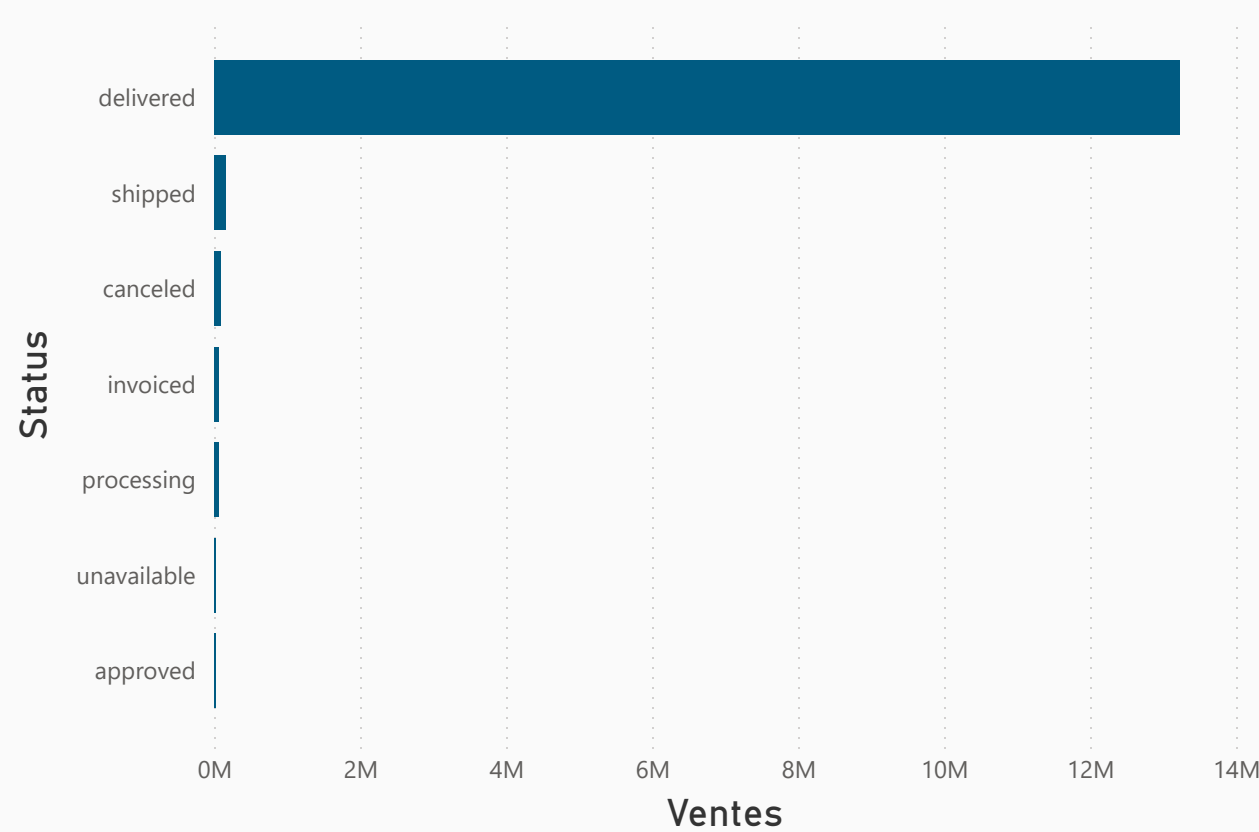
2,25M

Total Delivery

Ventes par année



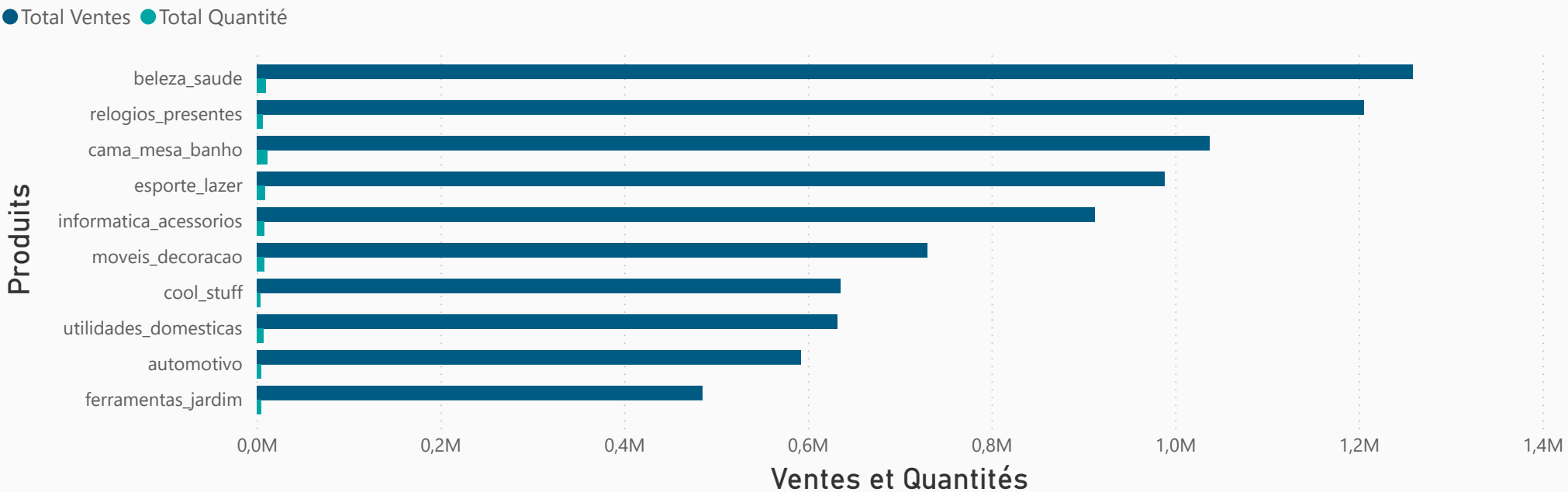
Ventes par status



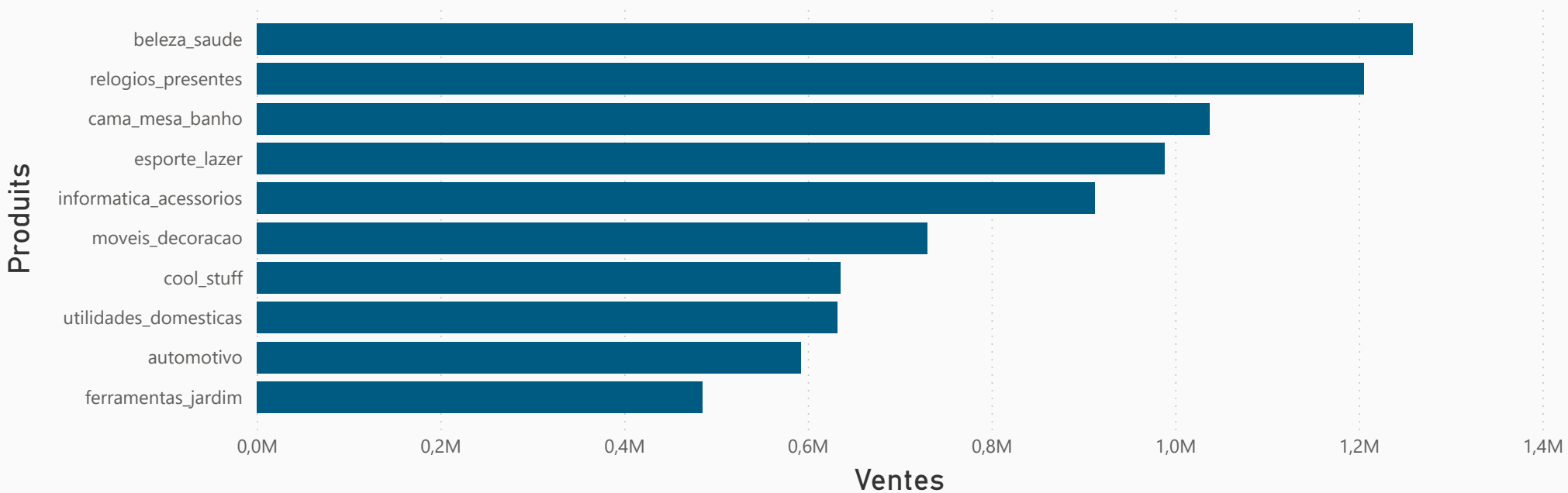
Produits

- ☐ agro_industria_e_comercio
- ☐ alimentos
- ☐ alimentos_bebidas
- ☐ artes
- ☐ artes_e_artesanato
- ☐ artigos_de_festas
- ☐ artigos_de_natal
- ☐ audio
- ☐ automotivo
- ☐ bebes
- ☐ bebidas
- ☐ beleza_saude
- ☐ brinquedos
- ☐ cama_mesa_banho
- ☐ casa_conforto
- ☐ casa_conforto_2
- ☐ casa_construcao
- ☐ cds_dvds_musicais
- ☐ cine_foto
- ☐ climatizacao
- ☐ consoles_games
- ☐ construcao_ferramentas_cons...
- ☐ construcao_ferramentas_ferra...
- ☐ construcao_ferramentas_ilum...

Top produits



Top categories



Année

- ☐ 2016
- ☐ 2017
- ☐ 2018

Paiement

- ☐ (Vide)
- ☐ boleto
- ☐ credit_card
- ☐ debit_card
- ☐ not_defined
- ☐ voucher

customer_city	customer_state	Total Ventes	Nb Clients
sao paulo	SP	1.915.709,05	14851
rio de janeiro	RJ	990.635,47	6565
belo horizonte	MG	356.006,75	2653
brasilia	DF	301.308,85	2054
curitiba	PR	211.857,16	1453
porto alegre	RS	190.562,08	1320
campinas	SP	188.083,43	1386
salvador	BA	181.013,42	1201
guarulhos	SP	144.123,39	1141
niteroi	RJ	117.774,71	804
goiania	GO	106.431,17	667
sao bernardo do campo	SP	104.540,99	898
santos	SP	98.751,90	685
fortaleza	CE	97.921,96	640
santo andre	SP	92.028,60	765
Total		13.591.643,70	95420

Ventes par états

