

D.I.Y R package




Fonti Kar

she/her



D.I.Y R package

Fonti Kar
she/her



Overview of the workshop 🧑💻:

https://github.com/fontikar/RladiesSYD_DIYRpkg

Workshop materials (.zip) download here 📁:

<https://bit.ly/2WmEVa5>

OR git clone the repo directly 🤖

We will be working from main_functions.Rmd

This file is nicely rendered here 😊:


https://fontikar.github.io/RladiesSYD_DIYRpkg/
so you can copy and paste during the workshop



What is a R package?



“In R, the fundamental unit of shareable code is the package. A package bundles together **code**, **data**, **documentation**, and **tests**, and is easy to share with others.”



Why an R package?

5 mins breakout discussion:

- Discuss **why** would one want to create an R package
- What are the **attributes** of a good R package?
- Any **previous experiences** with package building or alike?
- Any **ideas** for an R package you want to build?

Why an R package?



David Robinson

@drob



"I wish I'd left this code across scattered .R files instead of combining it into a package" said no one ever [#rstats](#)

Why an R package?

- Safeguard your future self
- Easy to share
- Tidy way to organise code + data as [supplement](#)
- [Improves](#) coding + function writing skills
- Opens door for [contributing](#) to other packages




David Robinson
@drob



"I wish I'd left this code across scattered .R files instead of combining it into a package" said no one ever [#rstats](#)

Your mise en place



Documentation



Tests




Hex sticker

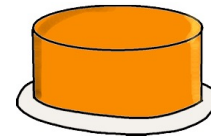


Website

Your mise en place



Your package



Documentation



Tests




Hex sticker



Website

Your mise en place



Documentation



Tests



Hex sticker

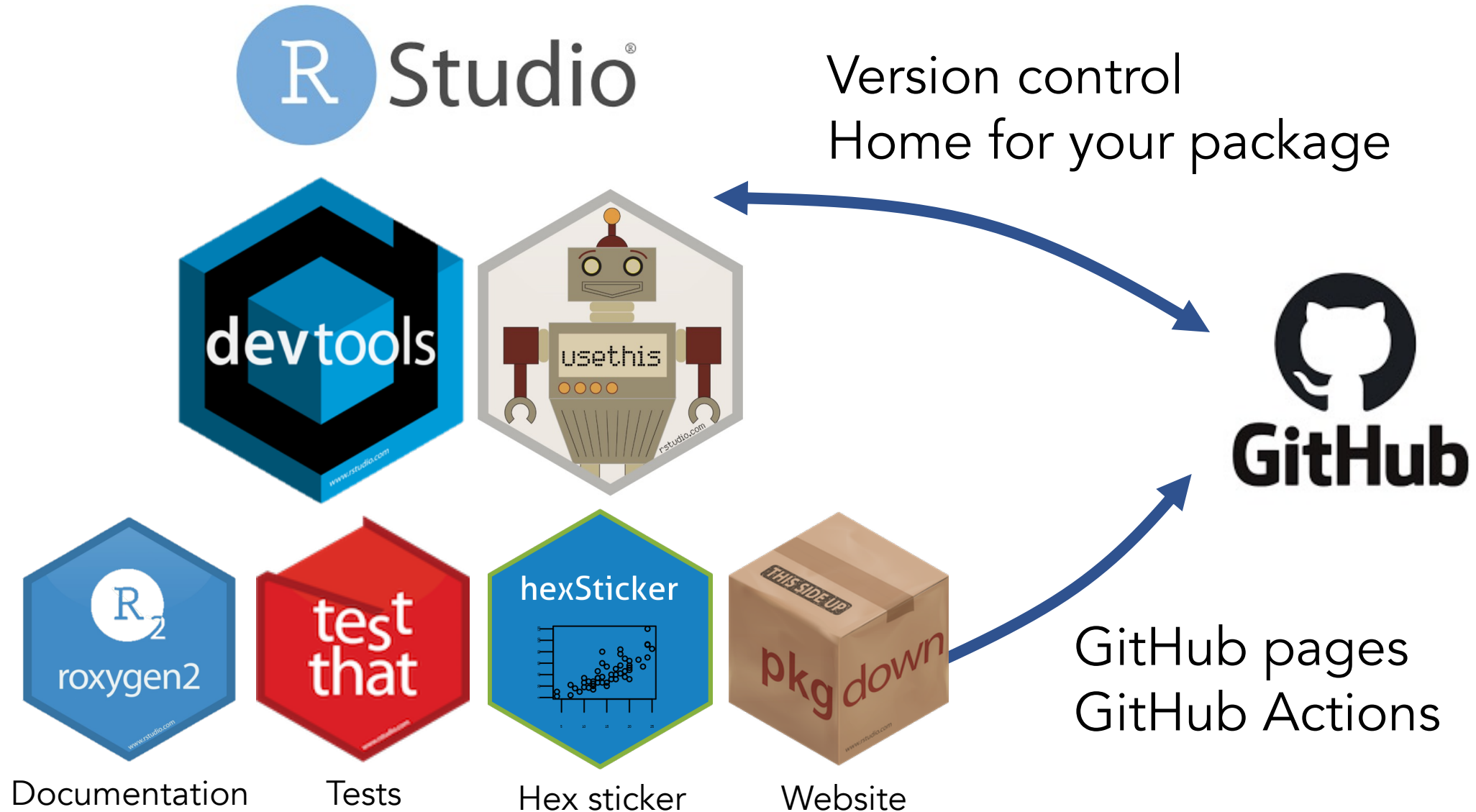


Website

The extras



Your mise en place



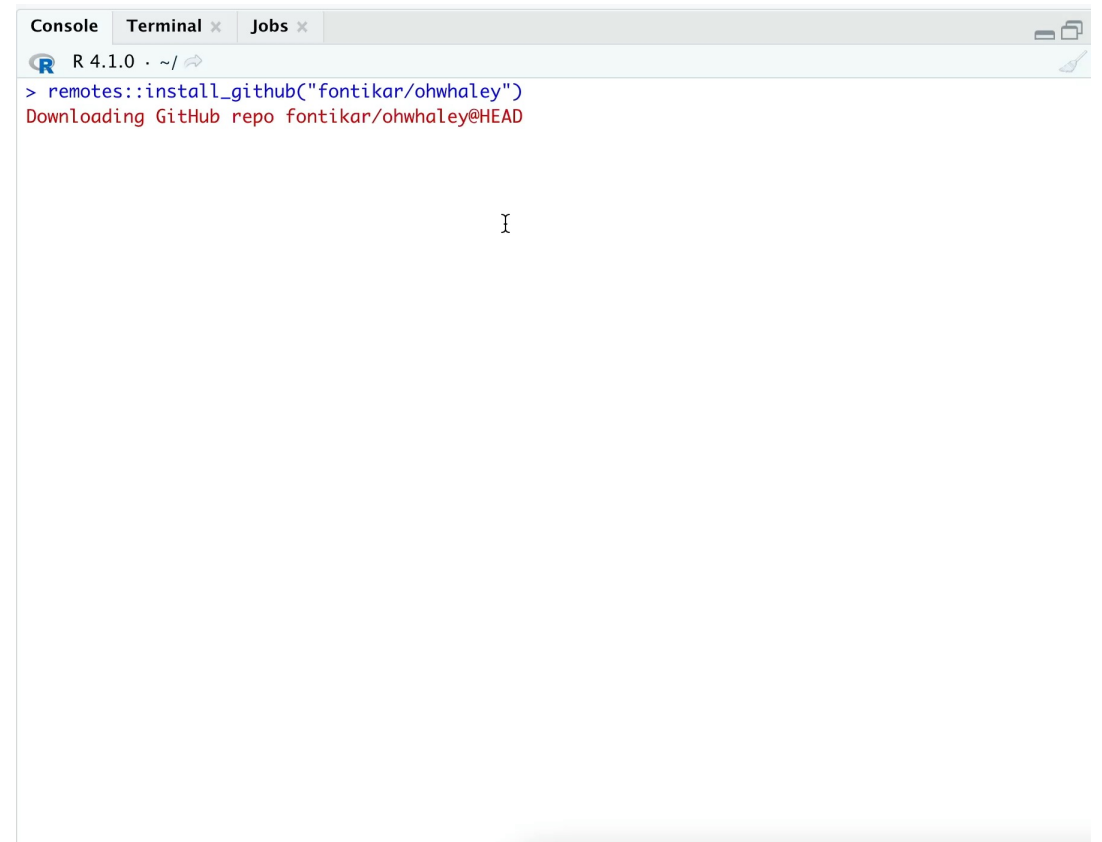
What's on tonight's menu?

- Create the skeleton of a R package
- Add license
- Add a **function** to package
- **Document** the function
- Create README
- Create vignette
- Add a **test** for the function



What's on tonight's menu?

- Create the skeleton of a **R** package
- Add license
- Add a **function** to package
- **Document** the function
- Create README
- Create vignette
- Add a **test** for the function



```
Console Terminal x Jobs x
R 4.1.0 ~ /
> remotes::install_github("fontikar/ohwhaley")
Downloading GitHub repo fontikar/ohwhaley@HEAD
```