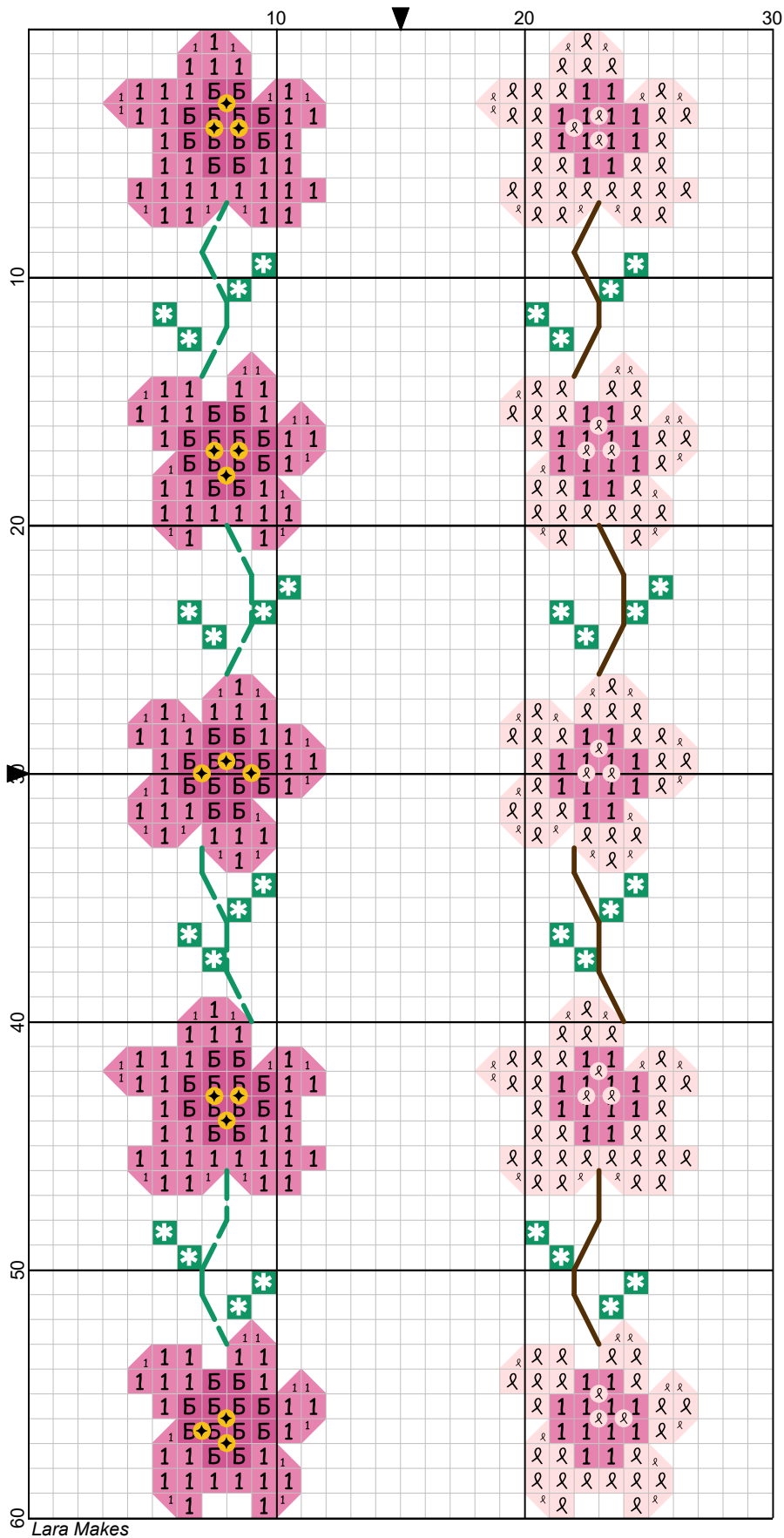


# Almond Blossom Bookmarks by Lara Symes



- Legend:
- DMC-3713
  - DMC-3608
  - DMC-3607
  - ✱ DMC-3850
- Backstitches:
- DMC-3850
  - DMC-898
- French Knots:
- ⌘ DMC-3713
  - ✱ DMC-972



# Almond Blossom Bookmarks



---

**Author:** Lara Symes  
**Company:** Lara Makes  
**Copyright:** Lara Makes  
**Website:** <https://www.etsy.com/au/shop/laramakesau>  
**Grid Size:** 30W x 60H  
**Design Area:** 1.71" x 4.29" (24 x 60 stitches)



## Legend:

 [2] DMC 3713 salmon -vy lt  
 [2] DMC 3608 plum -vy lt

 [2] DMC 3607 plum -lt  
 [2] DMC 3850 bright green -dk

 [2] DMC 972 canary -dp

## Backstitch Lines:

 DMC-3850 bright green -dk  
 DMC-898 coffee brown -vy dk

## French Knots:

 DMC-3713 salmon -vy lt  
 DMC-972 canary -dp

Thanks for visiting [www.laramakes.com](http://www.laramakes.com)! I hope you enjoy this free pattern.

If stitching this pattern on 14 count Aida, I recommend using two strands for cross stitches, backstitches and french knots.

For hints and tips about cross stitching and how to turn this pattern into bookmarks, take a look around [www.laramakes.com](http://www.laramakes.com).

For more great patterns, visit [www.etsy.com/au/shop/laramakesau](https://www.etsy.com/au/shop/laramakesau).

Share your finished project with me on Instagram @laramakes and Facebook [www.facebook.com/laramakesAU](https://www.facebook.com/laramakesAU).