

Social Buffs

Isaiah Sierra-Baron | Dominic Deckys | Tao Li | Peng Yan

Project Tracker - GitHub

- <https://github.com/tali0273/csci3308-project>

The screenshot shows the GitHub interface for the repository 'tali0273 / csci3308-project'. At the top, there's a navigation bar with 'This repository', 'Search', 'Pull requests', 'Issues', and 'Gist'. Below this, the repository name is displayed with options to 'Unwatch', 'Star' (0), and 'Fork' (0). A secondary navigation bar includes 'Code', 'Issues' (2), 'Pull requests' (0), 'Projects' (0), 'Wiki', 'Pulse', and 'Graphs'. A message states 'No description, website, or topics provided.' Below this, a summary bar shows '130 commits', '1 branch', '0 releases', and '4 contributors'. A row of buttons includes 'Branch: master', 'New pull request', 'Create new file', 'Upload files', 'Find file', and 'Clone or download'. The main content area shows a commit history table with columns for the commit icon, author, message, and time.

Commit Icon	Author	Message	Time
iss7915	committed on GitHub	Screenshots/Demo	Latest commit 40e6824 9 hours ago
Folder icon	Database Documentation	folder	9 hours ago
Folder icon	Peng	Forget Gallery.java	6 days ago
Folder icon	Screenshots!	Screenshots/Demo	9 hours ago
Folder icon	SocialBuff	folder	9 hours ago
Folder icon	Tao Li	I changed one line under manage	6 days ago
Folder icon	_windows	AI-2.2 <isaia@DESKTOP-3R0UQ7K Update git.xml	a month ago
Folder icon	inspection	AI-2.2 <isaia@DESKTOP-3R0UQ7K Create IntelliLang.xml, git.xml, Defaul...	2 months ago
Folder icon	.DS_Store	folder	9 hours ago
File icon	AndroidManifest.xml	sendmessage part	7 days ago
File icon	DomsDatabase.md	Clarity	6 days ago

Repository Resources

- Source Code
 - Stored in Social Buff folder as Android Studio Project Folder
- Test Cases
 - TESTING.md on GitHub
- Auto-documenter documents
 - <https://github.com/tali0273/csci3308-project/tree/master/Database%20Documentation>
 - Can be found in the Database Documentation folder in our repo
- Video of Demo
 - <https://youtu.be/oDWddl6mnpY>
- Project README
 - GitHub Repository as README.md

Screenshots

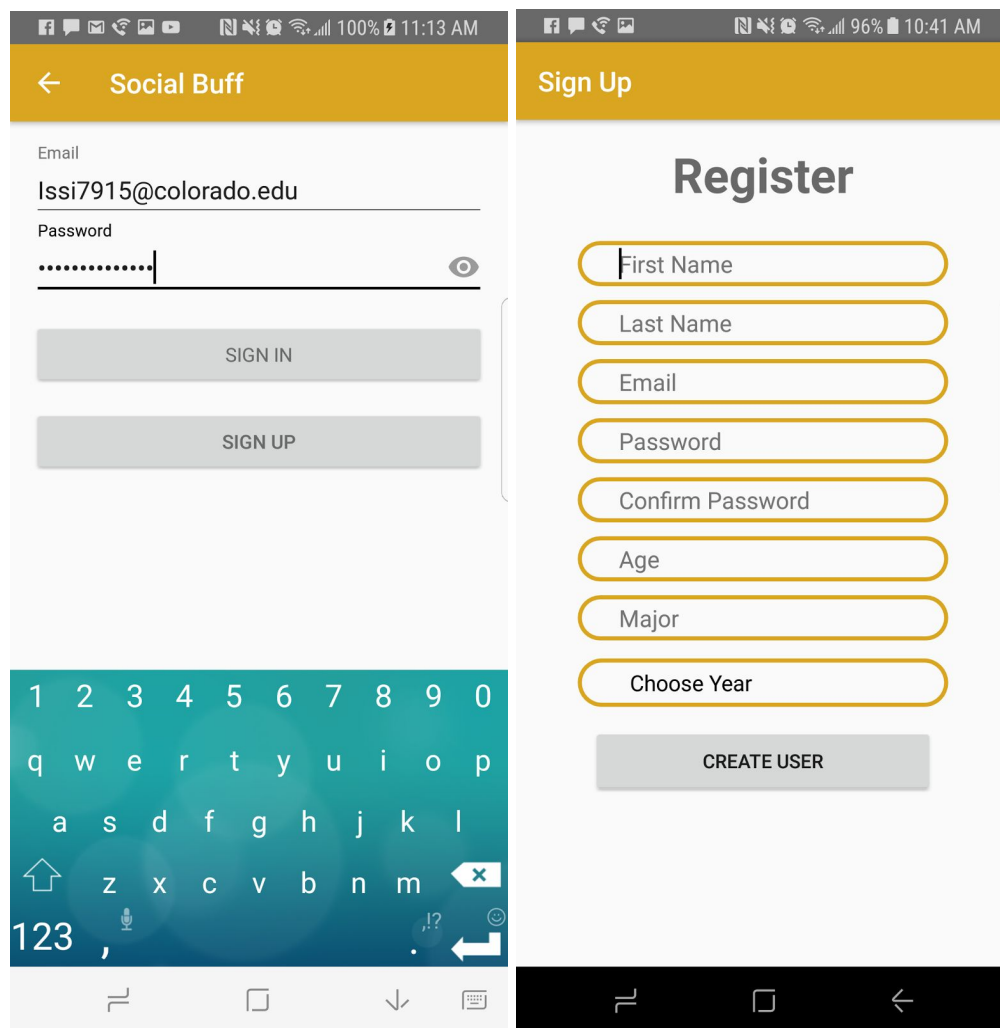


Figure 1: Login/Register Activity
(Dominic/Isaiah)

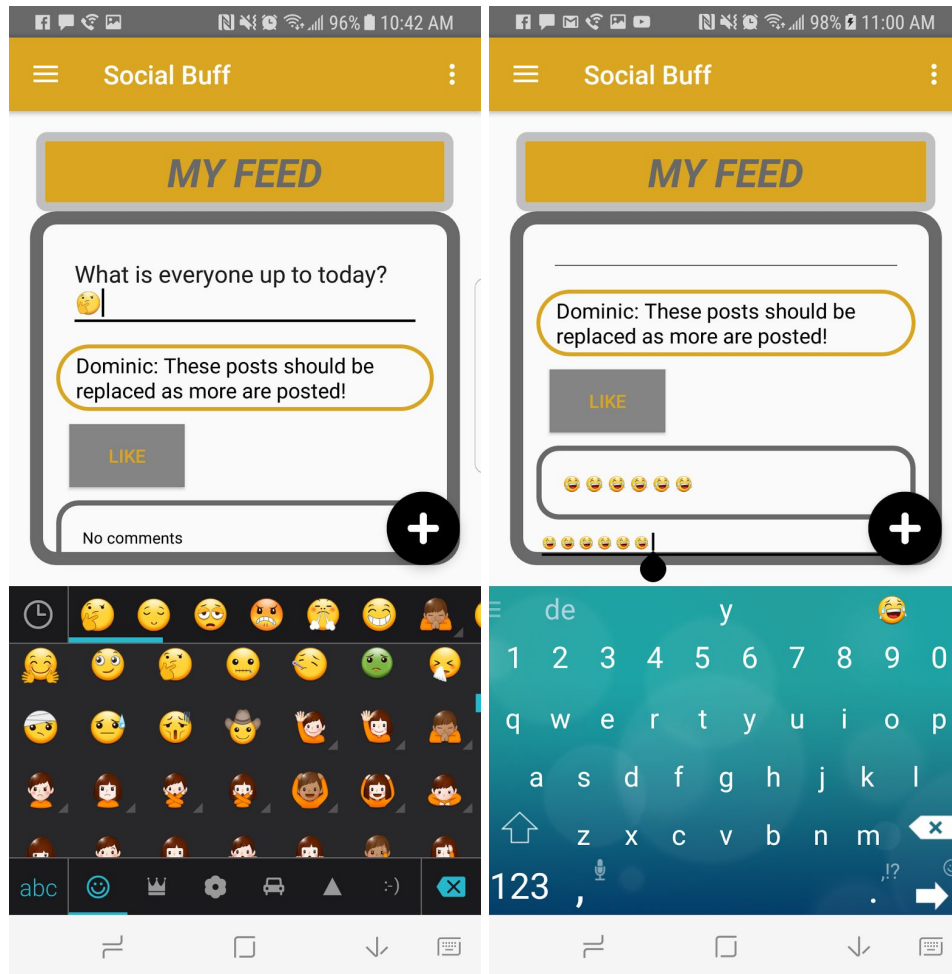


Figure 2: News Feed Activity and comments (Isaiah)




Figure 3: Toolbar and Personal Profile (Isaiah)

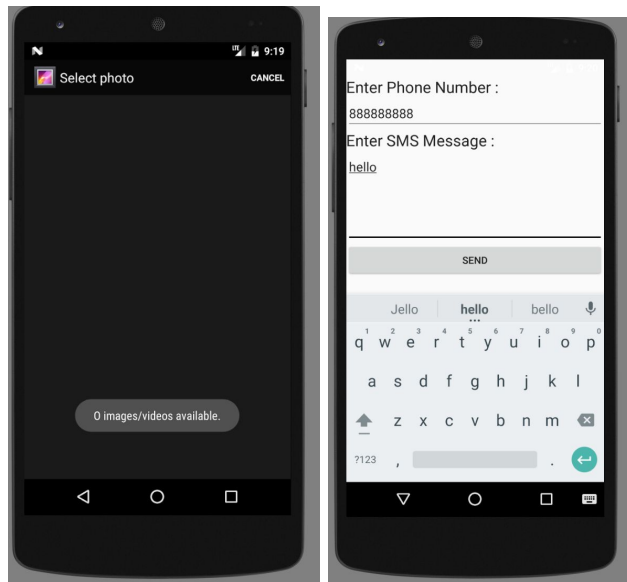
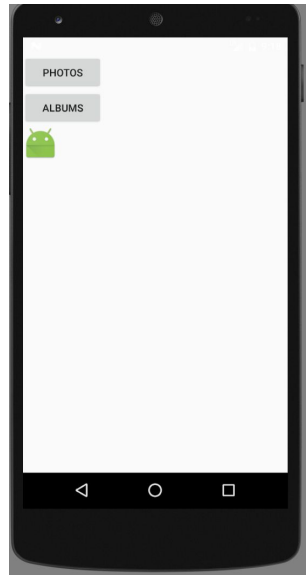


Figure 4: Gallery and Message(Peng Yan)

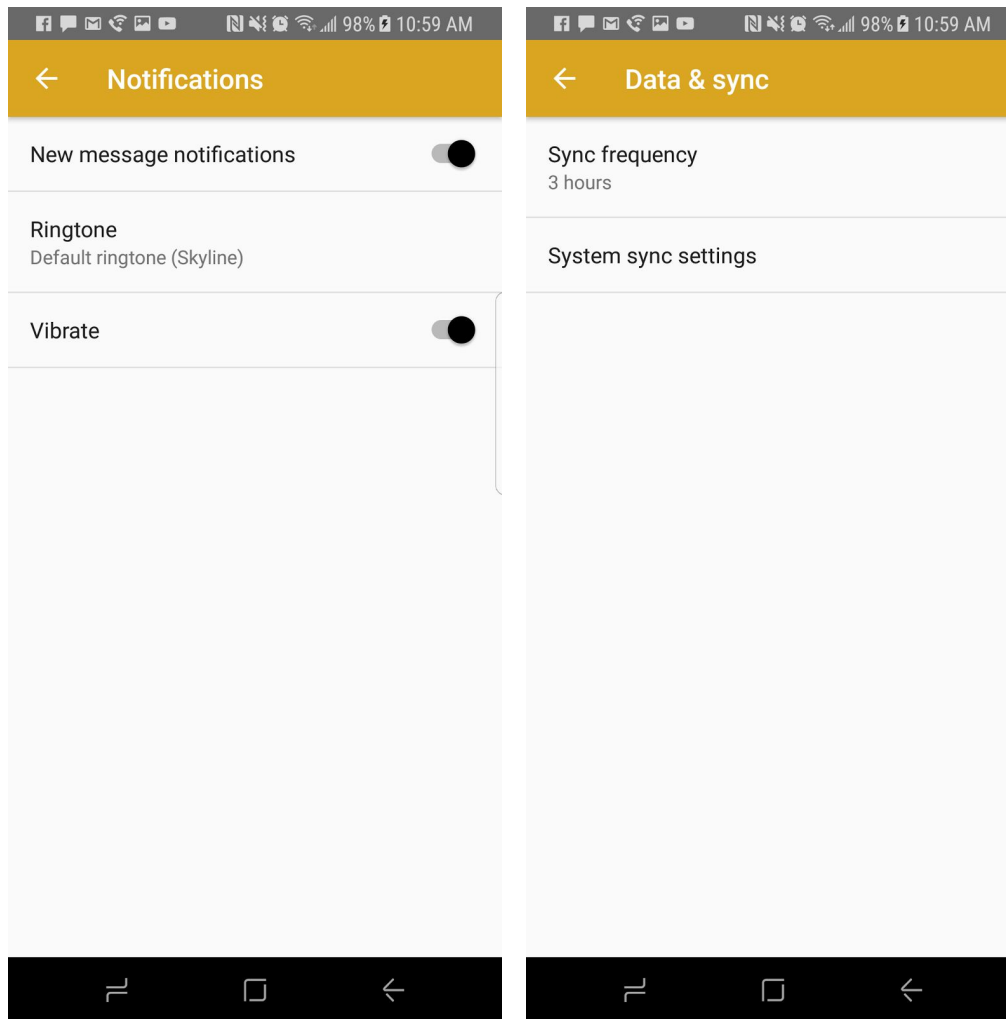


Figure 5: Setting part(Tao Li)

Deployment

In order to deploy our Android Application you will need the Android Studio IDE which can be found at :

<https://developer.android.com/studio/index.html>

Once you have the ide installed you will need either clone the repository

from our GitHub repository (<https://github.com/tali0273/csci3308-project>) , or simply download the Social Buff folder from our repository and open the project using this folder. It should simply load the project using the Android project build.gradle file.

Auto-Doc

We used javadoc for our auto-documenter, the documents can be found in the Database Documentation folder of our github repo:

- <https://github.com/tali0273/csci3308-project/tree/master/Database%20Documentation>

GitHub Activity

Feb 12, 2017 – May 4, 2017

Contributions: **Commits** ▼

Contributions to master, excluding merge commits

