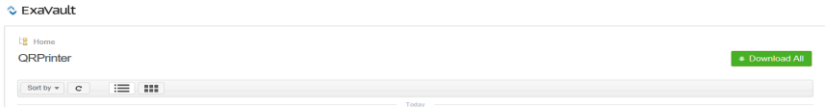

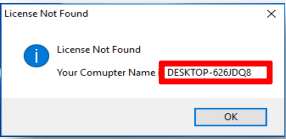
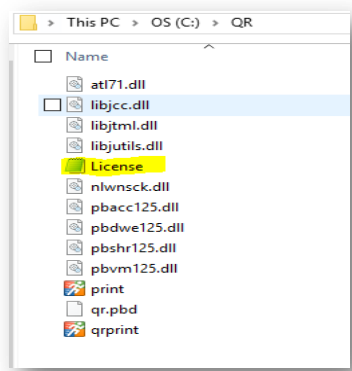
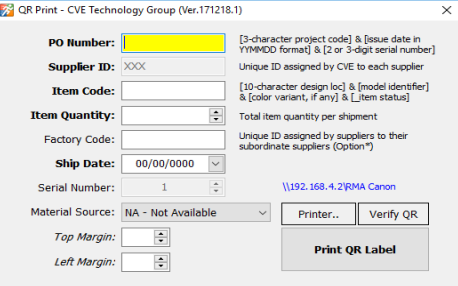


STEP	Descriptions
1	<p>Download the QR Label Program from the below address https://cvtex.exavault.com/share/view/l6dn-fd4k7n8l-dqgris60#/%2F</p> 
2	<p>Double click the button below to run the program</p> 
3	<p>Provide CVE with the below info in red box, such as computer name</p> 
4	<p>Once "License" is provided by CVE, please save it to the location that the program is installed</p> 
5	<p>Double-click to Run the program (If you can see the below screen image, the program is running correctly.)</p> 
6	<p>Enter the necessary information only in the boxes with red arrows and Set up a printer before printing out QR Codes)</p> 