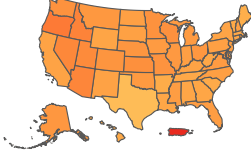
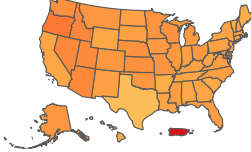


# C0500: Cognitive Patterns – BIMS Summary Score

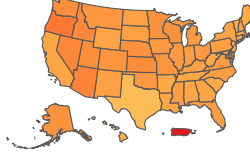
Intact or Borderline impairment  
Q1, 2022



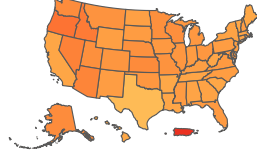
Intact or Borderline impairment  
Q2, 2022



Intact or Borderline impairment  
Q3, 2022



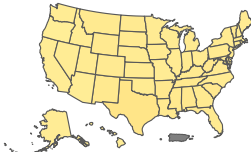
Intact or Borderline impairment  
Q4, 2022



Moderate impairment (high subcategory)  
Q1, 2022



Moderate impairment (high subcategory)  
Q2, 2022



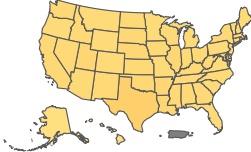
Moderate impairment (high subcategory)  
Q3, 2022



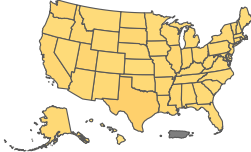
Moderate impairment (high subcategory)  
Q4, 2022



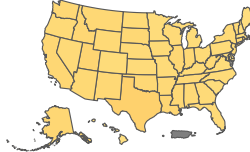
Moderate impairment (low subcategory)  
Q1, 2022



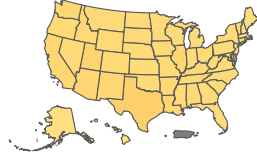
Moderate impairment (low subcategory)  
Q2, 2022



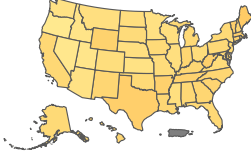
Moderate impairment (low subcategory)  
Q3, 2022



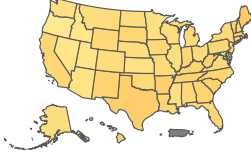
Moderate impairment (low subcategory)  
Q4, 2022



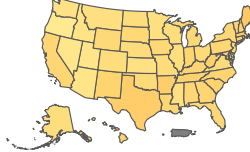
Severe impairment (high subcategory)  
Q1, 2022



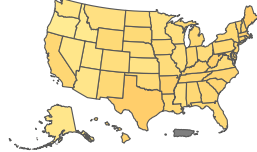
Severe impairment (high subcategory)  
Q2, 2022



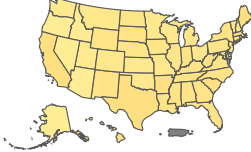
Severe impairment (high subcategory)  
Q3, 2022



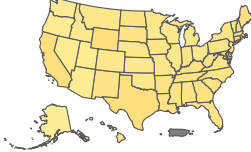
Severe impairment (high subcategory)  
Q4, 2022



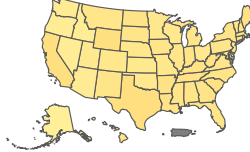
Severe impairment (low subcategory)  
Q1, 2022



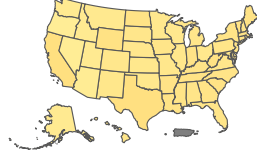
Severe impairment (low subcategory)  
Q2, 2022



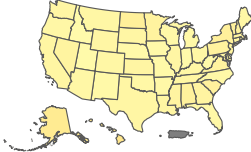
Severe impairment (low subcategory)  
Q3, 2022



Severe impairment (low subcategory)  
Q4, 2022



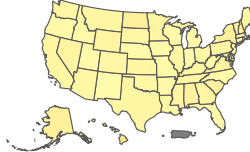
Unable to complete interview  
Q1, 2022



Unable to complete interview  
Q2, 2022



Unable to complete interview  
Q3, 2022



Unable to complete interview  
Q4, 2022



Percent Individuals Represented

