

SUPERSTORE FINANCIAL ANALYSIS REPORT

Key Performance Indicators

Sales

\$878,078✓

Last Qtr: \$196,252 (+347.42%)

Order

14,298✓

Last Qtr: 3384 (+322.52%)

Profit

\$110,622✓

Last Qtr: \$26,985 (+309.94%)

Profit Margin

12.6%!

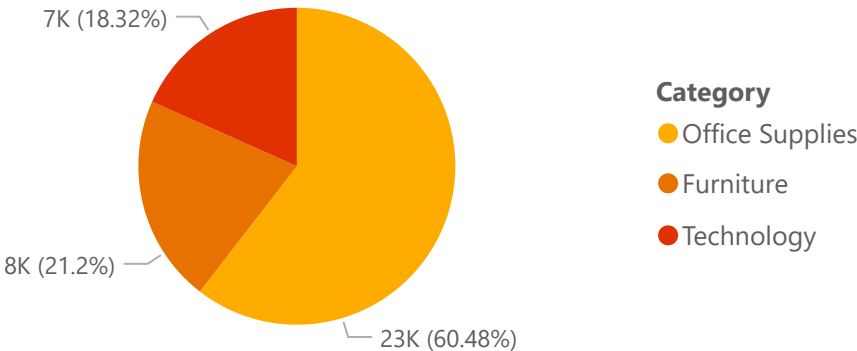
Last Qtr: 0.1 (-8.38%)

Discount

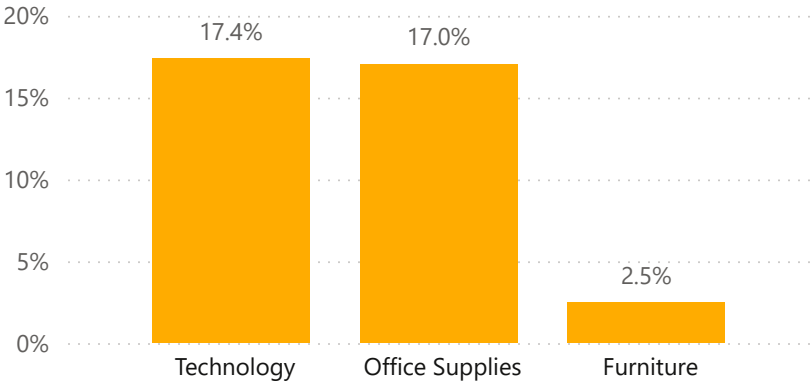
315✓

Last Qtr: 62 (+408.06%)

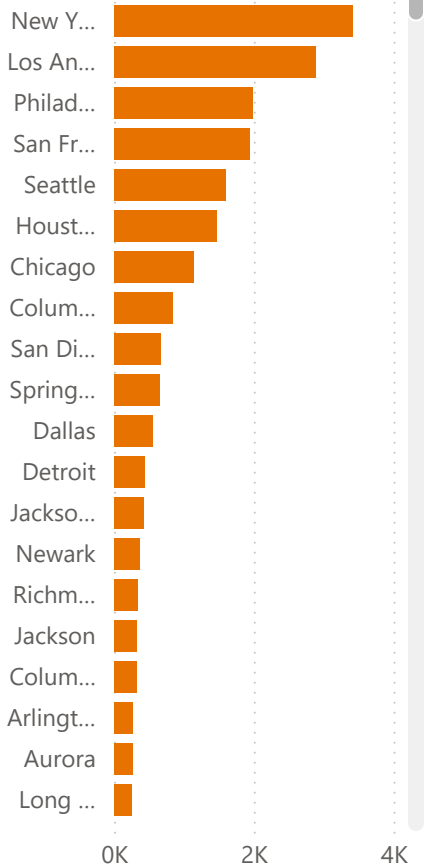
Orders by Category



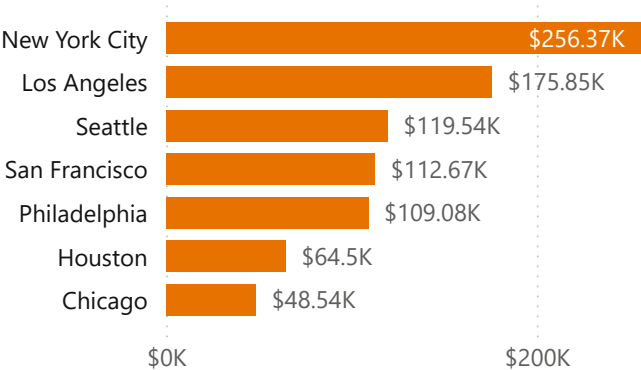
Profit Margin by Category



Orders by City



Sales Amount by City



Profit by Segment

