





a) Environments import



b) Data Generation Module

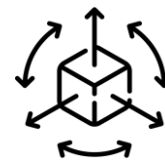
Walkable surface



Simulation



Navigation

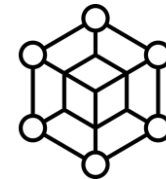


Camera Movement



Environmental light

HDRP



Perception



c) Synthetic Data

