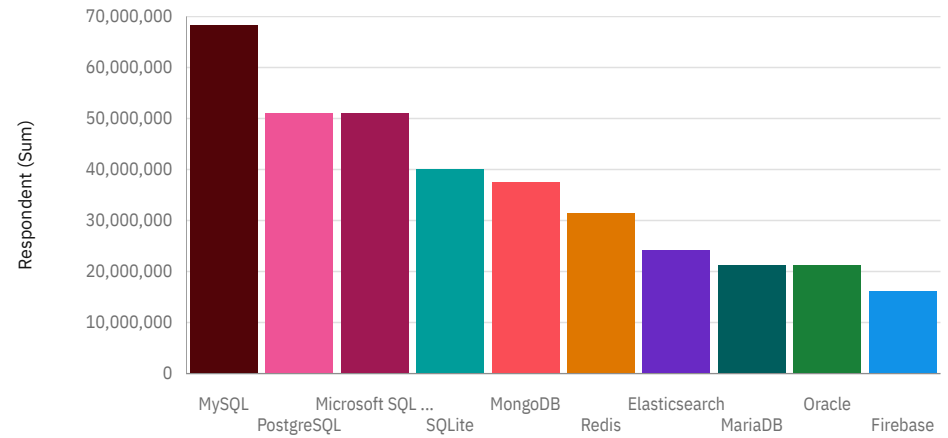
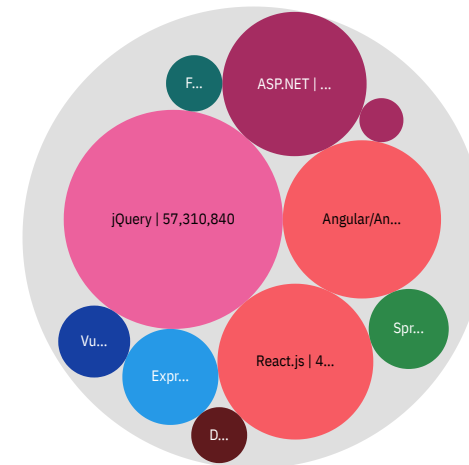


## 1 Top 10 DatabaseWorkedWith

## 2

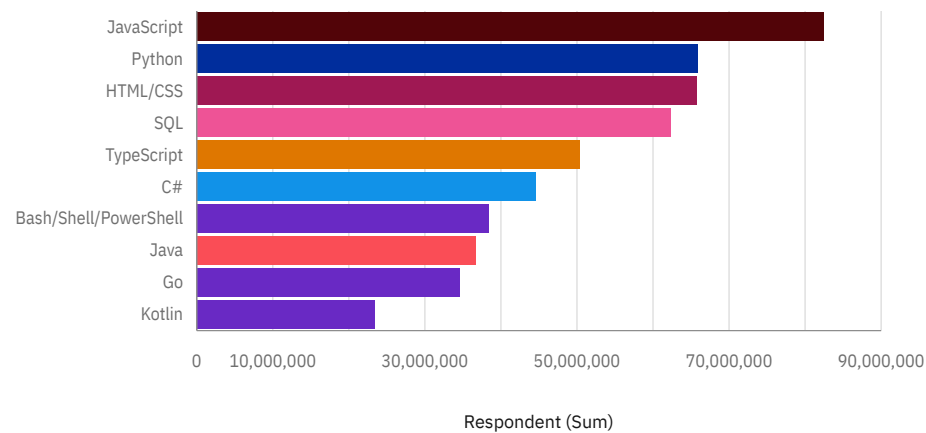


## Top 10 WebFrameWorkedWith

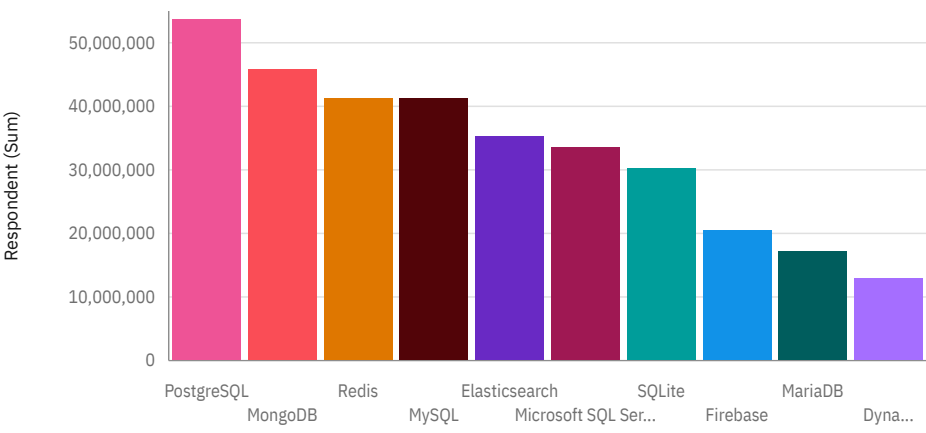


Future Technology Trend

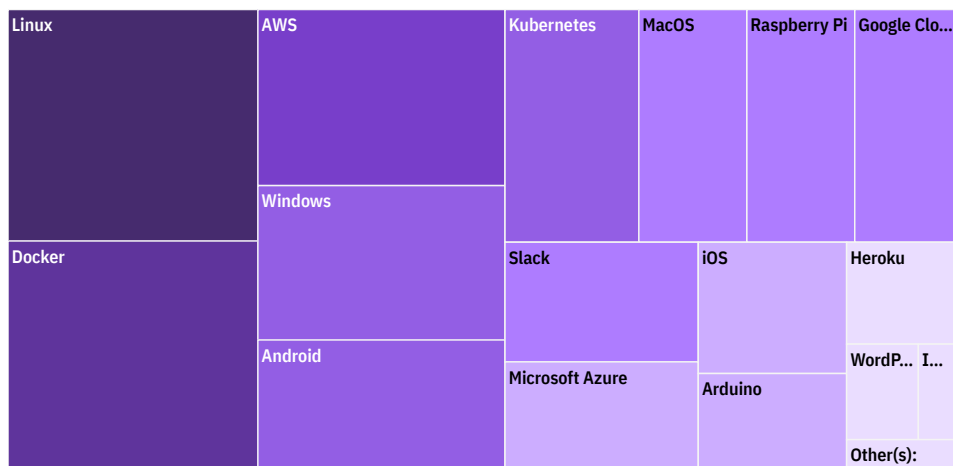
Top 10 LanguageDesireNextYear



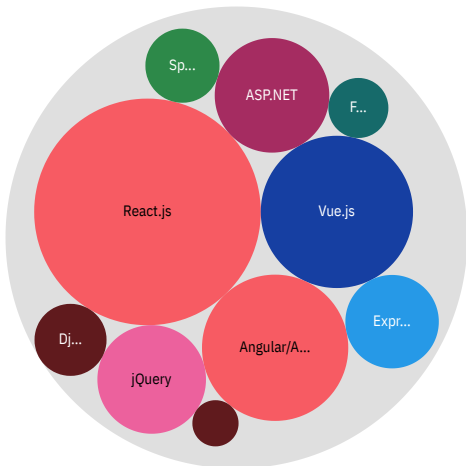
4 Top 10 DatabaseDesireNextYear



PlatformDesireNextYear

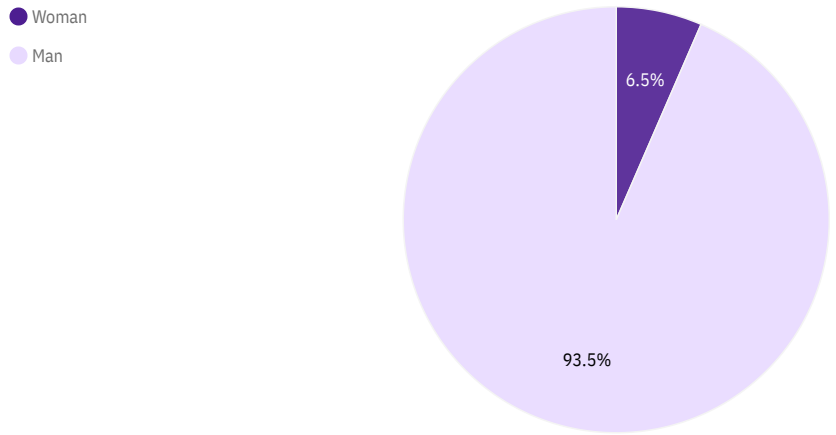


6 Top 10 WebFrameDesireNextYea

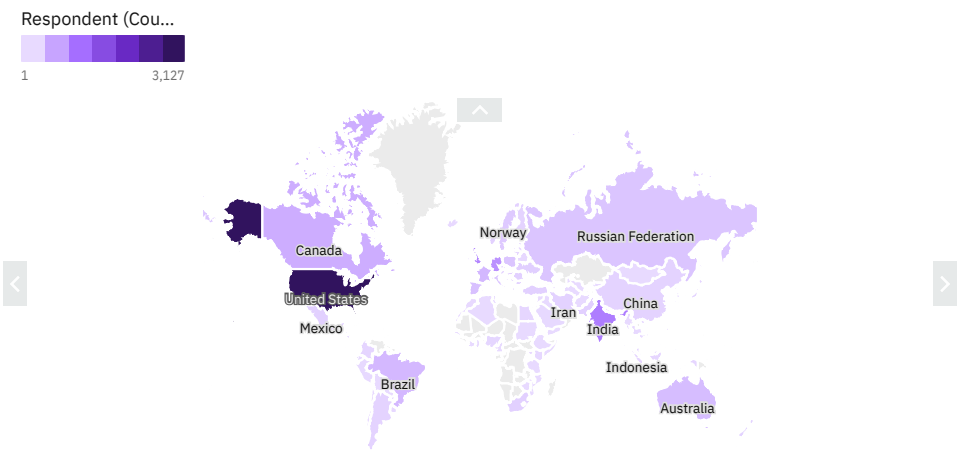


Demographics

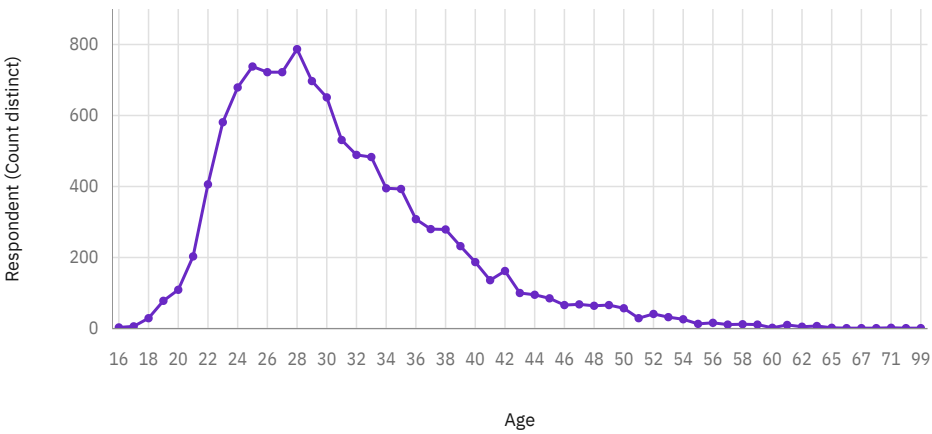
Respondent by Gender



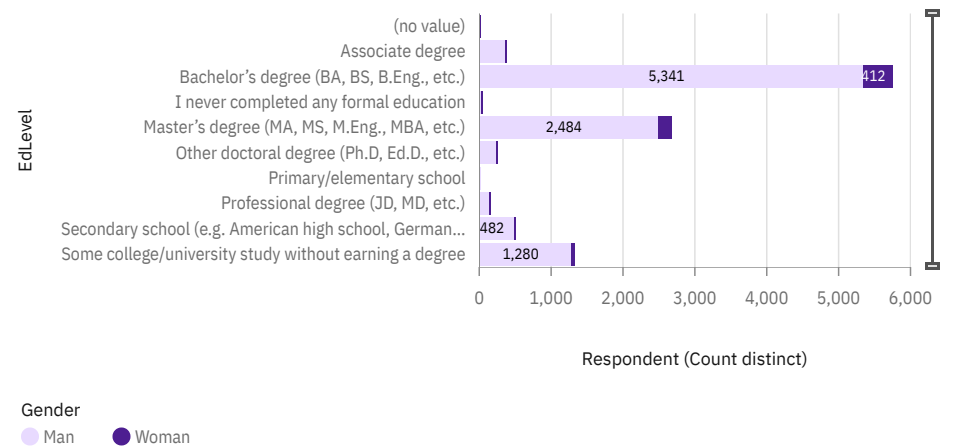
8 Respondent Count for Countries



Respondent by Age



9 Respondent Count by Gender, classified by Formal Education Level.



10

**Filter(s) applied to the visualization(s):****Widget 1**

LanguageWorkedWith Excludes: (no value)

Respondent Top 10

**Widget 2**

DatabaseWorkedWith Excludes: (no value)

Respondent Top 10

**Widget 3**

WebFrameWorkedWith Excludes: (no value), (no value)

Respondent Top 10

**Widget 4**

LanguageDesireNextYear Excludes: (no value)

Respondent Top 10

**Widget 5**

DatabaseDesireNextYear Excludes: (no value), (no value)

Respondent Top 10

**Widget 6**

PlatformDesireNextYear Excludes: (no value)

**Widget 7**

WebFrameDesireNextYear Excludes: (no value), (no value)

Respondent Top 10

**Widget 8**

Gender Excludes: (no value)

Gender Excludes: Woman;Man;Non-binary, genderqueer, or gender non-conforming

Gender Excludes: Woman;Man

Gender Excludes: Woman;Non-binary, genderqueer, or gender non-conforming

Gender Excludes: Man;Non-binary, genderqueer, or gender non-conforming

Gender Excludes: Non-binary, genderqueer, or gender non-conforming

**Widget 9**

Age Excludes: (no value)

**Widget 10**

Data points Excluded 1 data points

Gender Excludes: (no value)

Gender Excludes: Non-binary, genderqueer, or gender non-conforming

Gender Excludes: Woman;Man;Non-binary, genderqueer, or gender non-conforming

Gender Excludes: Man;Non-binary, genderqueer, or gender non-conforming

Gender Excludes: Woman;Non-binary, genderqueer, or gender non-conforming

Gender Excludes: Woman;Man