

Vineyard Acres

☐ Rookie ☐ Pro ☐ Expert ☐ Masters

Hole 1 - Par 3




A top-down map of Hole 1, a Par 3. The green is at the top, with a tee box at the bottom. There are several sand traps and trees scattered around the green.

Hole 2 - Par 4



A top-down map of Hole 2, a Par 4. The green is at the top, with a tee box at the bottom. A large body of water is on the left side of the green.

Hole 3 - Par 4




A top-down map of Hole 3, a Par 4. The green is at the top, with a tee box at the bottom. There are several sand traps and trees scattered around the green.

Hole 4 - Par 5



A top-down map of Hole 4, a Par 5. The green is at the top, with a tee box at the bottom. A large body of water is on the left side of the green.

Hole 5 - Par 5




A top-down map of Hole 5, a Par 5. The green is at the top, with a tee box at the bottom. There are several sand traps and trees scattered around the green.

Hole 6 - Par 3



A top-down map of Hole 6, a Par 3. The green is at the top, with a tee box at the bottom. There are several sand traps and trees scattered around the green.

Hole 7 - Par 4




A top-down map of Hole 7, a Par 4. The green is at the top, with a tee box at the bottom. There are several sand traps and trees scattered around the green.

Hole 8 - Par 3



A top-down map of Hole 8, a Par 3. The green is at the top, with a tee box at the bottom. A large body of water is on the left side of the green.

Hole 9 - Par 5



A top-down map of Hole 9, a Par 5. The green is at the top, with a tee box at the bottom. There are several sand traps and trees scattered around the green.