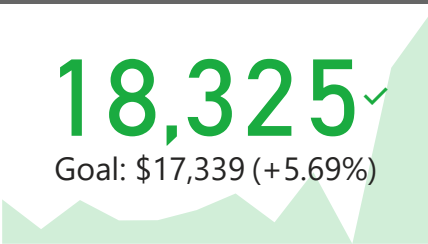




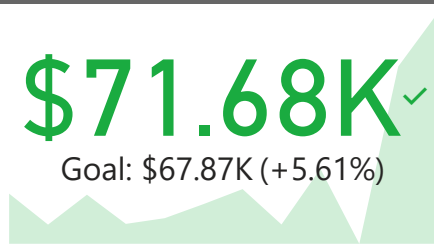
product_brand Total Transactions Total Profit Profit Margin Return Rate

Horatio	4,195	\$17,736.81	58.42%	1.26%
Nationeel	4,408	\$18,616.82	60.44%	1.18%
High Quality	3,577	\$16,138.93	59.98%	1.13%
CDR	3,078	\$12,062.13	58.98%	1.11%
Tri-State	5,099	\$19,979.82	58.91%	1.10%
Fast	4,097	\$16,468.76	61.03%	1.07%
Better	2,823	\$9,179.32	61.15%	1.07%
Red Wing	3,870	\$15,869.53	59.36%	1.06%
Plato	3,352	\$12,748.37	63.55%	1.06%
Imagine	3,634	\$15,102.46	61.40%	1.06%
Big Time	3,816	\$15,560.09	60.20%	1.05%
PigTail	3,467	\$11,617.25	60.68%	1.04%
Sunset	3,953	\$14,018.03	60.45%	1.03%
High Top	4,940	\$19,810.42	60.42%	1.01%
Tell Tale	5,112	\$19,982.03	58.05%	0.99%
Denny	3,584	\$16,015.19	58.02%	0.99%
Landslide	3,270	\$10,646.93	58.65%	0.98%
Carlson	2,564	\$10,533.97	61.20%	0.97%
Fort West	4,108	\$15,834.21	59.80%	0.97%
Ebony	5,238	\$20,353.79	59.81%	0.96%
Super	3,618	\$13,868.07	60.59%	0.96%
Hermanos	5,342	\$21,753.14	58.64%	0.95%
Pleasant	2,564	\$10,186.88	60.18%	0.92%
Golden	3,550	\$13,255.62	58.72%	0.88%
Cormorant	3,744	\$15,749.36	61.60%	0.87%
Total	113,668	\$449,626.65	59.94%	1.00%

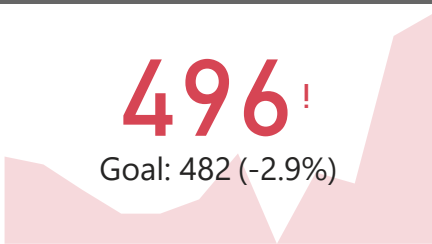
Current Month Transactions



Current Month Profit



Current Month Returns



store_country

- Select all
- Canada
- Mexico
- USA

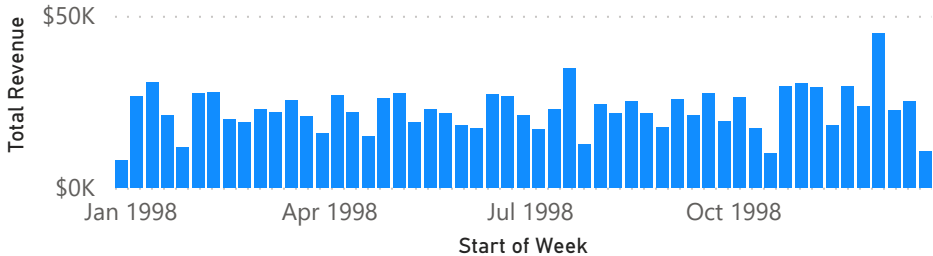


USA

Mexico

Canada

Weekly Revenue Trending



Revenue vs. Target

