



HOSPITAL EMERGENCY ROOM DASHBOARD

MONTHLY VIEW

Apr 2024

Year

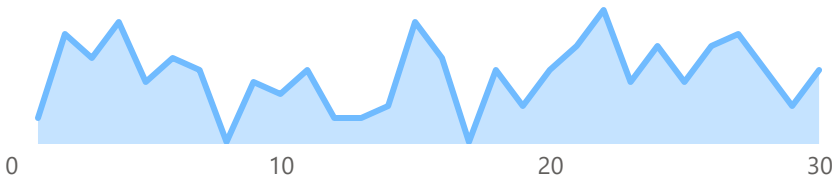
2024

Month Name

Apr

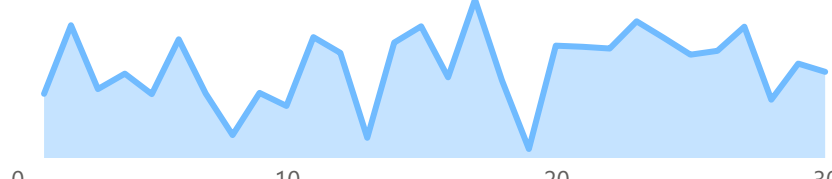
No. of Patients

469



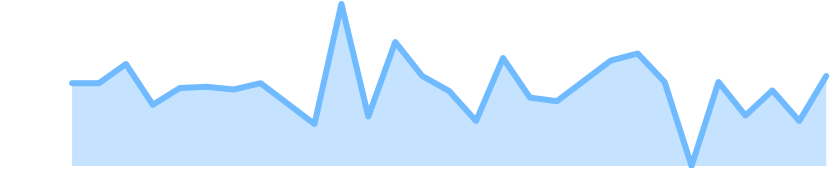
Avg Wait Time

35.0Min



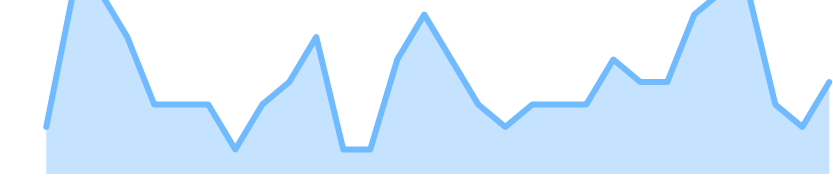
Patient Satisfaction Score

4.63



No. of Patients Referred

185



Monthly View

Consolidated View

Patient Details

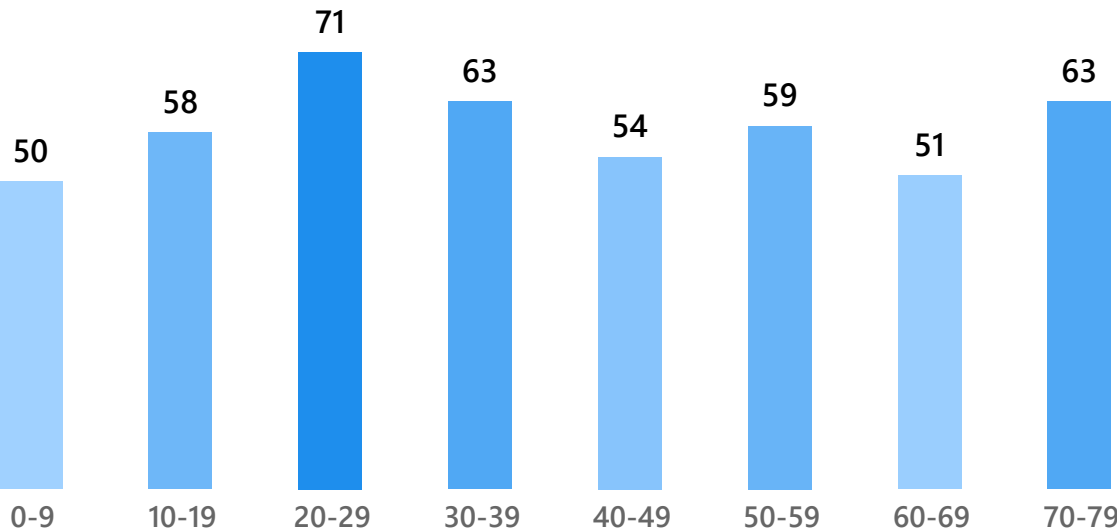
Patient Admission Status

Admission Status Patients % of Total

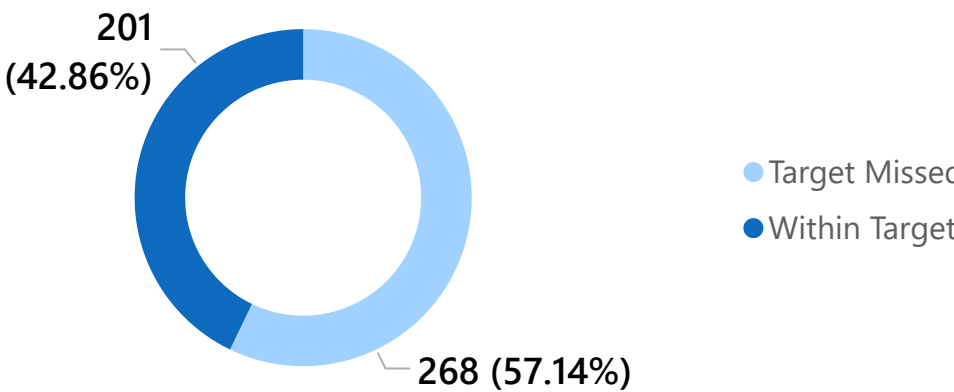
Admitted	217	46.27%
Not Admitted	252	53.73%



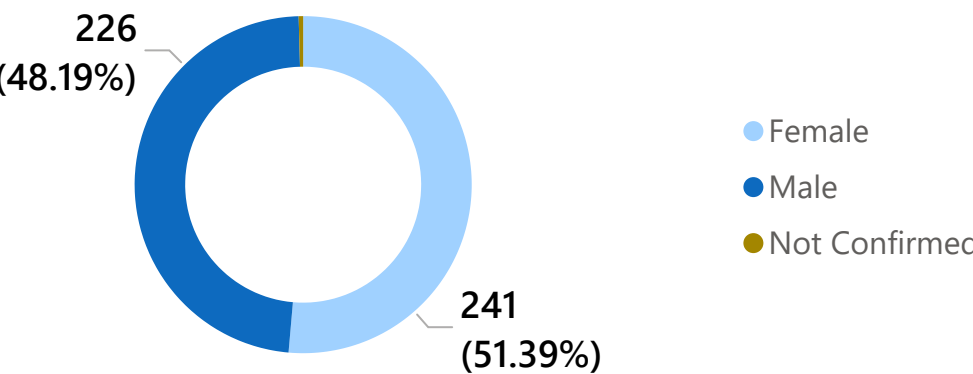
No of Patients by Age Group



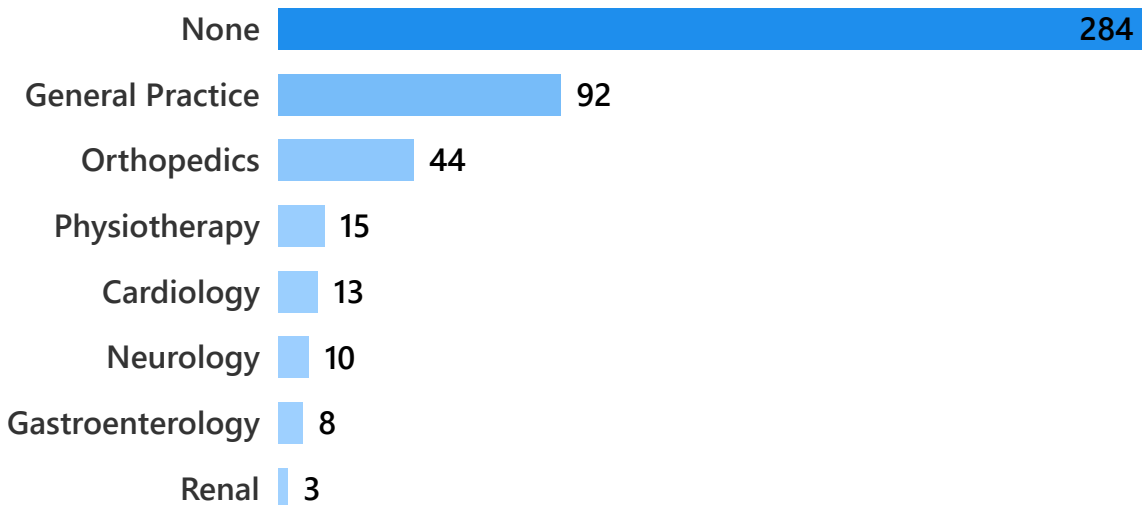
% of Patients seen within 30 Mins



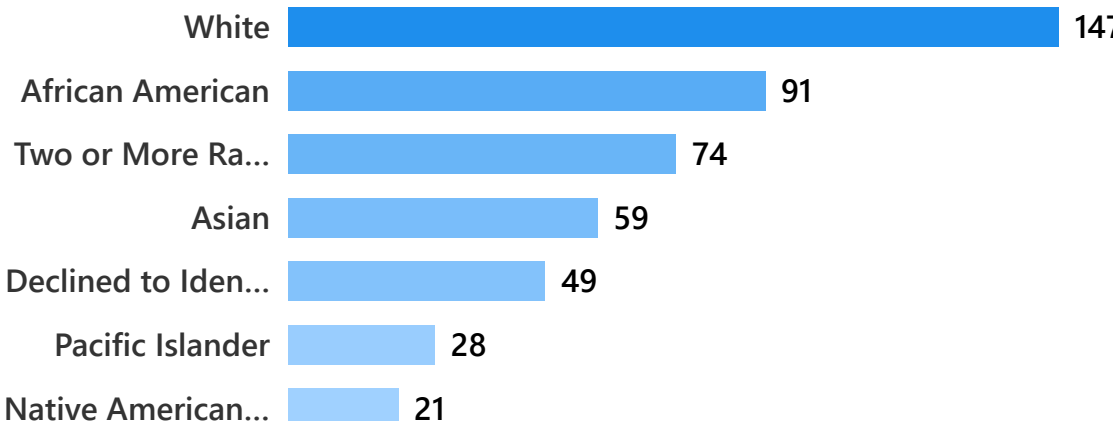
No of Patients by Gender



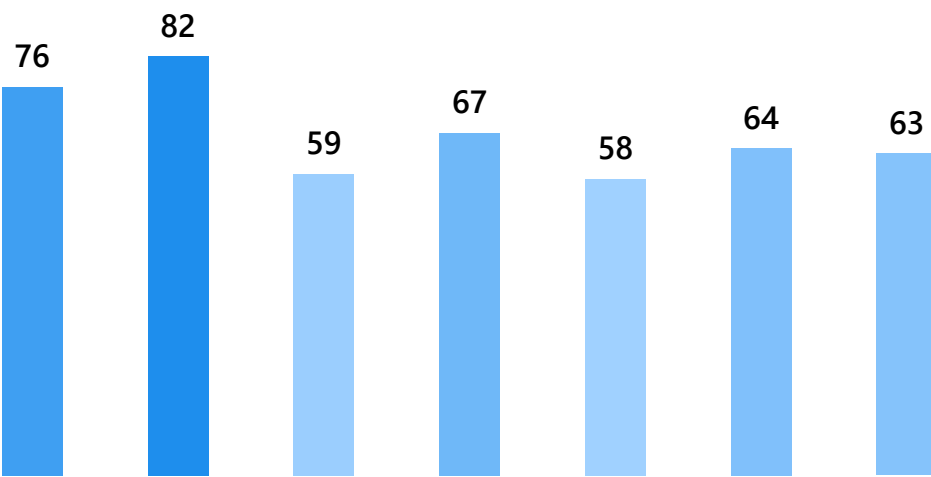
No of Patients by Department Referral



No of Patients by Patient Race



No of Patients by Day and hour



Hours	Mon	Tue	Wed	Thu	Fri	Sat	Sun
00-02	3	10	2	6	1	5	5
03-04	6	4	4	4	8	7	3
05-06	11	7	7	10	2	4	7
07-08	3	9	5	9	3	3	3
09-10	5	6	6	6	6	11	4
11-12	7	6	4	3	7	4	4
13-14	5	8	5	3	4	5	6
15-16	8	7	7	7	3	4	5
17-18	6	6	5	3	6	5	7
19-20	8	4	4	2	6	6	3
21-22	7	9	3	7	6	3	6
23-24	7	6	7	7	6	7	10



HOSPITAL EMERGENCY ROOM DASHBOARD

CONSOLIDATED VIEW

01-04-2023

30-10-2024

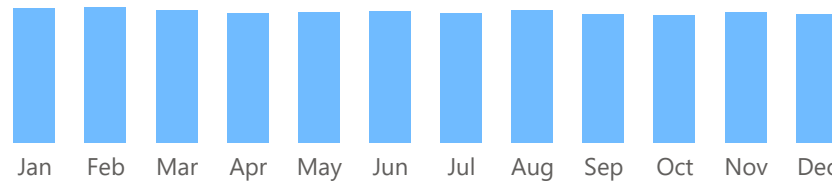
No. of Patients

9216



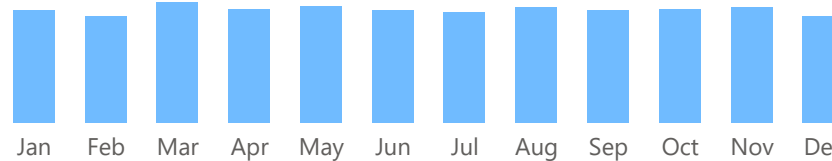
Avg Wait Time

35.3Min




Patient Satisfaction Score

4.99



No. of Patients Referred

3816



Monthly View

Consolidated View

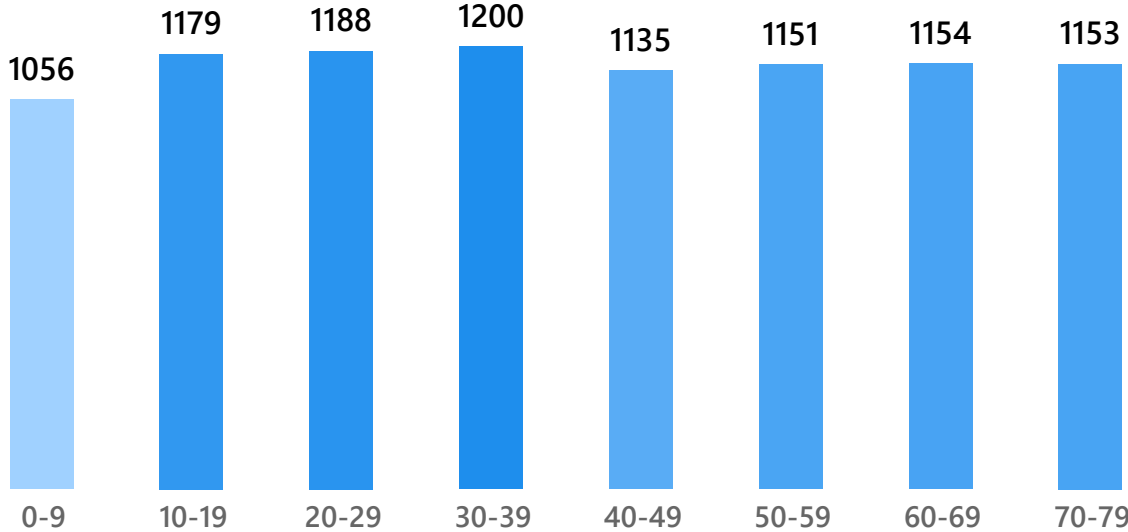
Patient Details

Patient Admission Status

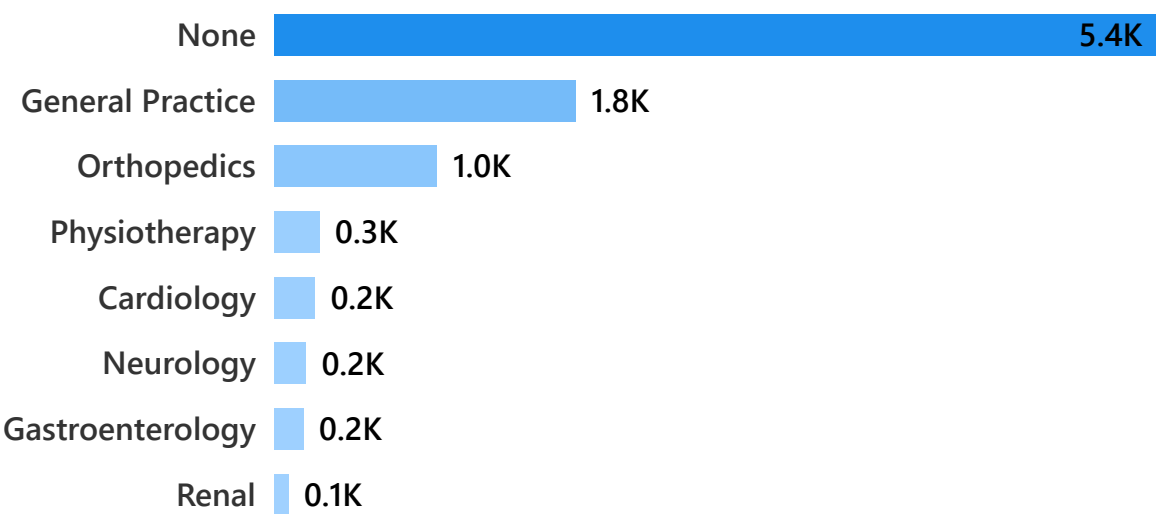
Admission Status Patients % of Total

Admitted	4612	50.04%	<div></div>
Not Admitted	4604	49.96%	<div></div>

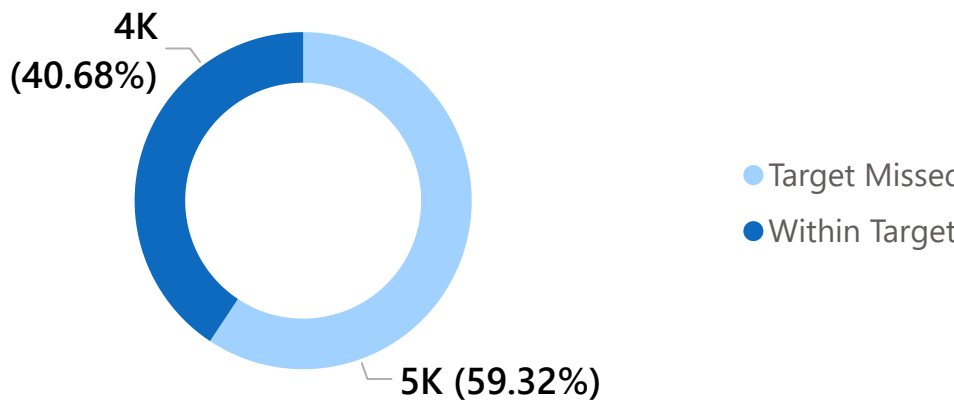
No of Patients by Age Group



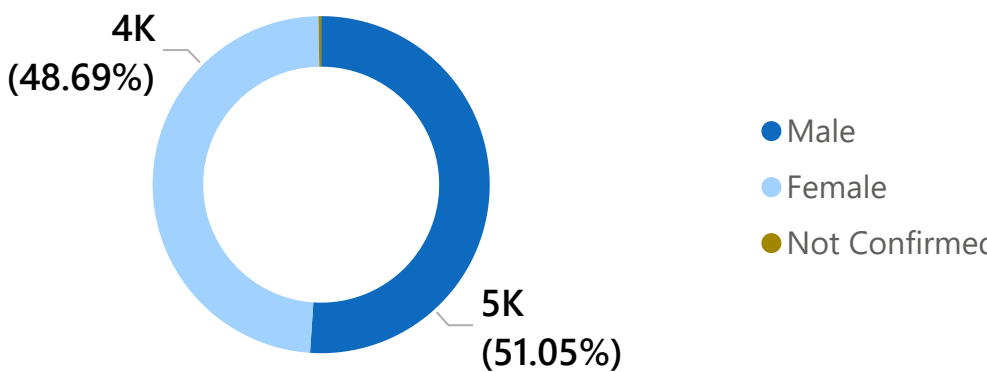
No of Patients by Department Referral



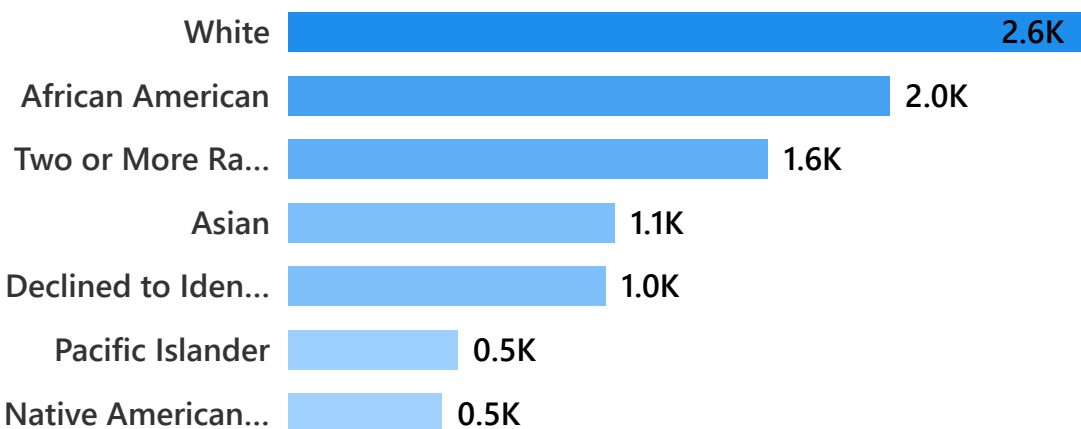
% of Patients seen within 30 Mins



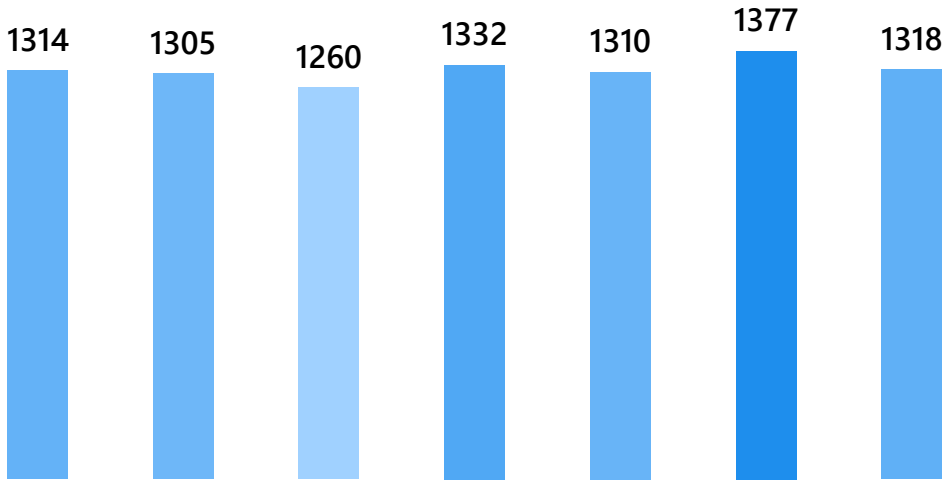
No of Patients by Gender



No of Patients by Patient Race



No of Patients by Day and hour



Hours	Mon	Tue	Wed	Thu	Fri	Sat	Sun
00-02	114	107	102	106	113	118	118
03-04	111	107	104	100	113	128	98
05-06	125	122	104	104	98	114	110
07-08	84	123	111	124	127	102	119
09-10	116	112	107	113	102	124	100
11-12	107	106	98	111	122	109	99
13-14	115	107	117	105	107	123	102
15-16	99	94	117	111	102	110	129
17-18	104	116	102	121	98	99	97
19-20	123	84	94	105	124	113	110
21-22	110	105	97	116	89	110	121
23-24	106	122	107	116	115	127	115



HOSPITAL EMERGENCY ROOM DASHBOARD

PATIENT DETAILS

☐ Admitted

☒ Not Admitted

01-04-2023

30-10-2024

Monthly View

Consolidated View

Patient Details

Patient Id	Patient Name	Gender	Age	Admission Date	Patient Race	Wait Time	Department Referral	Admission Status
111-52-9197	G Hawkeswood	Female	64	01 April 2023	White	59	None	Not Admitted
125-52-4944	N Sommerscales	Male	79	01 April 2023	White	21	General Practice	Not Admitted
161-03-2325	Q Everson	Female	26	01 April 2023	Declined to Identify	44	None	Not Admitted
170-60-7747	T Snowdon	Male	31	01 April 2023	White	56	General Practice	Not Admitted
259-51-9518	T Rolingson	Male	62	01 April 2023	Asian	12	None	Not Admitted
389-14-6190	E Bygate	Female	20	01 April 2023	Asian	30	General Practice	Not Admitted
417-42-4910	V Cielle	Female	79	01 April 2023	Two or More Races	45	None	Not Admitted
570-93-0122	X Olech	Female	43	01 April 2023	Declined to Identify	47	Orthopedics	Not Admitted
874-57-8352	V Matyushenko	Male	38	01 April 2023	White	50	None	Not Admitted
889-96-0276	Q Purseglove	Male	10	01 April 2023	Two or More Races	45	Cardiology	Not Admitted
353-77-6257	V Van Der Walt	Male	75	02 April 2023	White	33	None	Not Admitted
516-30-4919	S Nyland	Male	16	02 April 2023	White	21	Orthopedics	Not Admitted
729-10-9426	Z Brotherhed	Male	6	02 April 2023	Asian	45	General Practice	Not Admitted
771-03-7336	E Sessions	Female	29	02 April 2023	White	26	General Practice	Not Admitted
268-52-0413	O Hailston	Female	36	03 April 2023	African American	36	General Practice	Not Admitted
270-19-6893	B Tucknott	Male	21	03 April 2023	White	54	None	Not Admitted
321-06-1856	O McEnteggart	Male	57	03 April 2023	African American	31	Cardiology	Not Admitted
388-42-8354	P Sibbons	Male	12	03 April 2023	African American	16	None	Not Admitted
605-80-1296	Z Ruffles	Male	26	03 April 2023	Declined to Identify	41	None	Not Admitted
681-69-3937	R Maffezzoli	Male	64	03 April 2023	Asian	15	General Practice	Not Admitted
747-20-4937	W Fydo	Male	65	03 April 2023	White	38	None	Not Admitted
100-04-3993	M St Ange	Female	29	04 April 2023	White	16	None	Not Admitted
119-47-0197	N Skrines	Male	49	04 April 2023	White	37	None	Not Admitted
269-27-0398	Z MacPike	Male	7	04 April 2023	White	17	None	Not Admitted
390-93-3319	K Glendenning	Male	73	04 April 2023	African American	25	Cardiology	Not Admitted
499-12-6236	O Durek	Female	69	04 April 2023	White	45	None	Not Admitted