

PLASTUNI NORMANDIE SAS
FRANCE - HAUTOT-SUR-MER

High
In progress

Active
BvD ID: FR489019588

Orbis ID: 035596417

Private
The Global Ultimate Owner of this controlled subsidiary is [ALIX MARGUERITE MARIE LETESTU - HUBIN](#)

Key information

Screening

Sanction list

No match found - there are no matches for this company

Watchlist

No match found - there are no matches for this company

Media

No match found - there are no matches for this company

PEP

No match found - there are no matches for this company

Modèle CLARINS
Assessment model version: 2

In progress
By Lauraine Mounyol
on 21/02/2025

Started
by Lauraine Mounyol on
21/02/2025

Assessment in progress
by Lauraine Mounyol on
21/02/2025

Approval

Screening - Associated entities and individuals

Sanction list Directors and Managers Beneficial Owners	Watchlist Directors and Managers Beneficial Owners	Media Directors and Managers Beneficial Owners
Controlling shareholders	Controlling shareholders	Controlling shareholders
PEP Directors and Managers Beneficial Owners		
Controlling shareholders		

User notes

HM, CHEMIN DU PLESSIS
76550 HAUTOT-SUR-MER
France

Legal form: Limited company, simplified - SAS
Activity: Corporate, Chemicals, Petroleum, Rubber & Plastic
Date of incorporation: 22/02/2006

Phone: +33 2 35 06 52 52
Domain: somater.fr
Website: www.somater.fr

Ownership

3 shareholders
0 subsidiary
2 companies in the corporate group

Directors and managers

Mr Felix Hubin
Ms Anne-Marie Poixblanc
+ 8 more

Beneficial owners

ALIX MARGUERITE MARIE LETESTU
- HUBIN

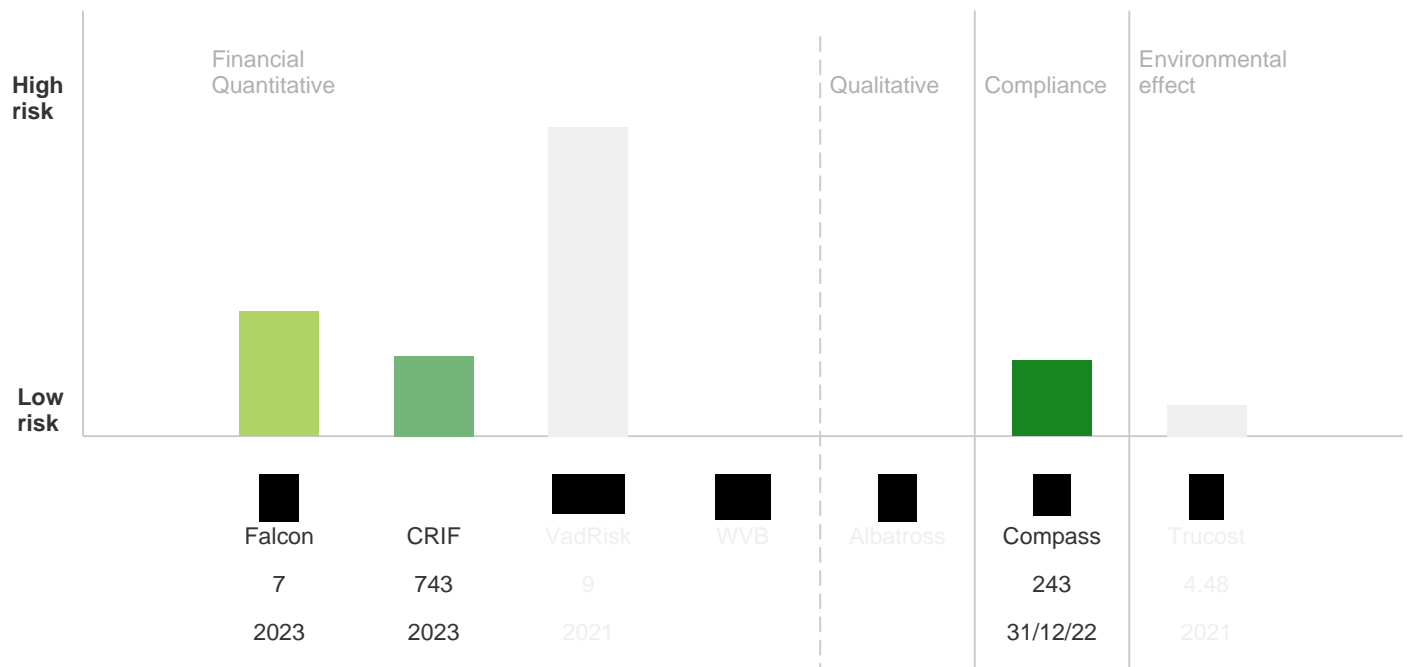
Operating revenue (Turnover) for 2023

29.4 m +16.2%

Net Income for 2023

1.28 m +37%

Financial strength summary



Contact

Contact information

HM, CHEMIN DU PLESSIS 76550 HAUTOT-SUR-MER France	Latitude longitude ISO territory code Region Department NUTS1 NUTS2 NUTS3	49 53' 29.9" N 1 3' 37.6" E FR Normandie Seine-Maritime FRD - Normandie FRD2 - Haute-Normandie FRD22 - Seine-Maritime
Phone: +33 2 35 06 52 52		
Domain: somater.fr		
Website: www.somater.fr		
E-mail: j.demouchy@plastuni-normandie.fr		

Additional addresses

Post(al) address			
Address	Postcode	City	Country
HM	76208	DIEPPE	France
Region:	Normandie		
Department:	Seine-Maritime		
Phone:	+33 2 35 06 52 52		

Legal information

Active

Limited company, simplified - SAS
Incorporated on 22/02/2006
Corporate

Identifiers

BvD ID number	FR489019588
BvD account number	FR489019588U
Orbis ID number	035596417
SIREN number (Company ID number)	489019588
SIRET number (Company ID number)	489019588-00016
European VAT number	FR27 489019588
TIN (TIN)	489019588
VAT number	FR27 489019588

Industry & activities

Type of entity:	Corporate
BvD sector:	Chemicals, Petroleum, Rubber & Plastic
NACE Rev. 2 main section:	C - Manufacturing
Products & services:	Plastic packing goods [source: Bureau van Dijk]

NAF Rev. 2 code(s)

Primary code(s): **2222Z** Manufacture of plastic packing goods

NACE Rev. 2 code(s) {derived from NAF Rev. 2 codes}

Core code: **2222** Manufacture of plastic packing goods
Primary code(s): **2222** Manufacture of plastic packing goods

NAICS 2022 code(s) {derived from NAF Rev. 2 codes}

Core code: **3261** Plastics Product Manufacturing
Primary code(s): **326111** Plastics Bag and Pouch Manufacturing
326112 Plastics Packaging Film and Sheet (including Laminated) Manufacturing
326160 Plastics Bottle Manufacturing

US SIC code(s) {derived from NAF Rev. 2 codes}

Core code: **267** Converted paper and paperboard products, except containers and boxes
Primary code(s): **2671** Packaging paper and plastics film, coated and laminated
2673 Plastics, foil and coated paper bags

Trade description

Engaged in the manufacture and sale of plastic packing goods [source: Bureau van Dijk]

Trade description in original language (French)

Études, fabrication et commerce de tous articles en toutes matières , notamment, en matière plastique, de tous accessoires de conditionnement, d'ameublement, d'équipement, d'articles pour l'automobile, la marine, l'aviation, les transports, d'articles de sport, de prothèses et d'hygiène .

Key financials & employees

Unconsolidated, Local registry filing

	31/12/2023	31/12/2021	31/12/2020	31/12/2019
	EUR	EUR	EUR	EUR
	12 months	12 months	12 months	12 months
	Local GAAP	Local GAAP	Local GAAP	Local GAAP
Operating revenue (Turnover)	29,376,043	25,278,587	25,681,891	29,991,419
P/L before tax	1,614,907	1,476,801	2,237,829	2,695,257
P/L for period [=Net income]	1,282,262	933,422	1,304,484	1,811,028
Cash flow [Net Income before D&A]	2,919,016	2,720,532	3,103,076	3,873,689
Total assets	22,863,725	21,637,850	21,403,430	21,220,581
Shareholders funds	13,919,642	14,325,935	14,016,667	12,532,334
Current ratio (x)	2.07	2.22	2.31	2.02
Profit margin (%)	5.50	5.84	8.71	8.99
ROE using P/L before tax (%)	11.60	10.31	15.97	21.51
ROCE using P/L before tax (%)	10.52	9.83	14.46	18.92

	31/12/2018	31/12/2017	31/12/2016	31/12/2015
	EUR	EUR	EUR	EUR
	12 months	12 months	12 months	12 months
	Local GAAP	Local GAAP	Local GAAP	Local GAAP
Operating revenue (Turnover)	29,712,247	27,176,798	32,710,762	29,134,304
P/L before tax	1,818,011	-663,554	1,232,069	1,679,521
P/L for period [=Net income]	1,941,067	-167,858	1,066,729	1,222,036
Cash flow [Net Income before D&A]	4,027,666	1,831,787	2,850,040	2,719,732
Total assets	20,547,527	19,968,420	21,973,704	18,157,642
Shareholders funds	11,493,975	9,759,803	10,118,533	9,290,728
Current ratio (x)	1.93	1.72	1.59	1.57
Profit margin (%)	6.12	-2.44	3.77	5.77
ROE using P/L before tax (%)	15.82	-6.80	12.18	18.08
ROCE using P/L before tax (%)	13.34	-4.48	9.23	15.93

	31/12/2014	31/12/2013
	EUR	EUR
	12 months	12 months
	Local GAAP	Local GAAP
Operating revenue (Turnover)	26,668,259	24,677,191
P/L before tax	1,605,232	2,092,997
P/L for period [=Net income]	1,190,591	1,327,094
Cash flow [Net Income before D&A]	2,478,870	2,391,860
Total assets	16,392,254	14,852,652
Shareholders funds	8,345,603	7,437,901
Current ratio (x)	1.73	1.56
Profit margin (%)	6.02	8.48
ROE using P/L before tax (%)	19.23	28.14
ROCE using P/L before tax (%)	15.73	24.51

	31/12/2023	31/12/2021	31/12/2020	31/12/2019
	EUR	EUR	EUR	EUR
	12 months	12 months	12 months	12 months
	Local GAAP	Local GAAP	Local GAAP	Local GAAP
Solvency ratio (Asset based) (%)	60.88	66.21	65.49	59.06
Number of employees	n.a.	n.a.	151	152

	31/12/2018	31/12/2017	31/12/2016	31/12/2015
	EUR	EUR	EUR	EUR
	12 months	12 months	12 months	12 months
	Local GAAP	Local GAAP	Local GAAP	Local GAAP
Solvency ratio (Asset based) (%)	55.94	48.88	46.05	51.17
Number of employees	144	160	168	155

	31/12/2014	31/12/2013
	EUR	EUR
	12 months	12 months
	Local GAAP	Local GAAP
Solvency ratio (Asset based) (%)	50.91	50.08
Number of employees	158	158

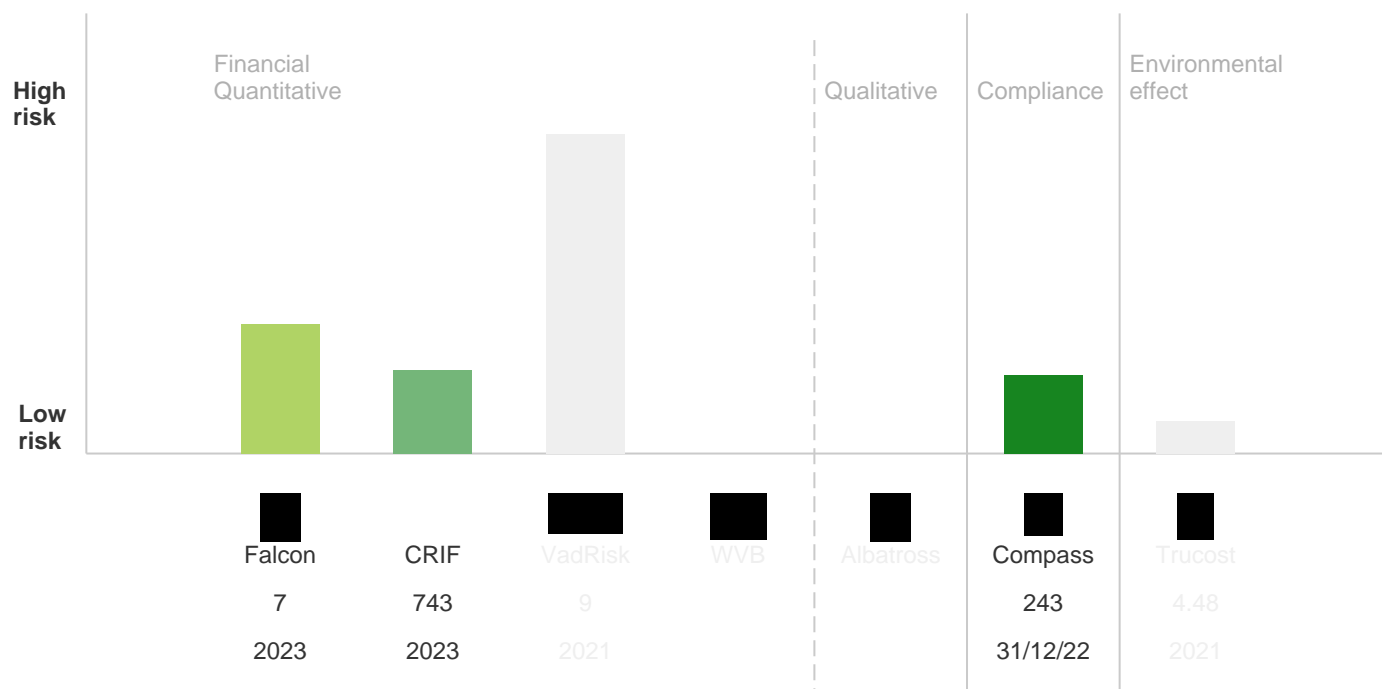
Stock exchanges

No data available for this company

This company is private.

Financial strength summary

Financial strength summary



ESG score by Moody's

ESG predicted score



20 - Weak

on 09/02/2024

Levels of performance: Environmental: 13
Social: 23
Governance: 23

Model driver values: NACE Rev. 2, core code (4 digits): 2222 - Manufacture of plastic packing goods
Country ISO Code: FR (France)
Total assets (m USD): 24.51

Evolution of ESG score over time

High risk

0
10
20
30
40
50
60
70
80
90
100



2021

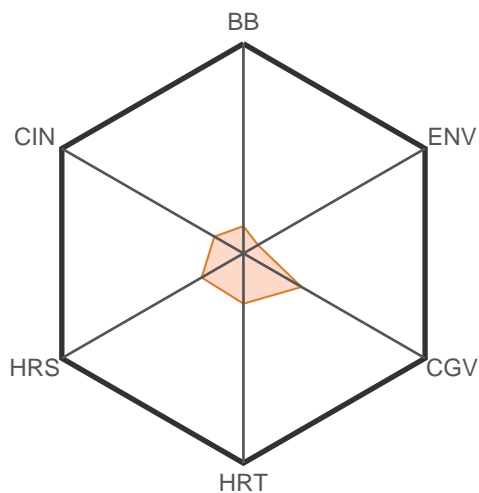
Overall ESG score

Overall environmental score
Overall social score
Overall governance score

2021

20
13
23
23


Performance on each domain (last update)



Legend

BB : Business behaviour
HRT : Human rights
ENV : Environment

HRS : Human resources
CGV : Corporate governance
CIN : Community involvement

 Subject company values

Detailed ESG scores breakdown

Human resources

Promotion of labour relations
Personnel management
Responsible management of restructurings
Career management and promotion of employability
Labour conditions
Improvement of health and safety conditions
Respect and management of working hours

2021

23
33
23
13
n.a.
23
21
8

Environment

Respect for the environment	8
Environmental strategy and eco-design	8
Pollution prevention and control (soil, accident)	14
Development of green products and services	17
Protection of biodiversity	n.a.
Impact on the environment	n.a.
Protection of water resources	10
Minimising impacts from energy use and financed emissions	7
Management of atmospheric emissions	18
Waste management	0
Management of local pollution	19
Business travel and commuting	n.a.
Management of impact from the use and disposal of products	0

Business behaviour

Relations with customer	21
Product safety (process and use)	13
Information to customers	28
Responsible customer relations	37
Supply chain	n.a.
Sustainable relationships with suppliers	30
Integration of environmental factors in the supply chain	25
Integration of social factors in the supply chain	15
Irregular practices	8
Prevention of corruption and money laundering	3
Prevention of anti-competitive practices	13
Transparency, integrity of influence strategies and practices	14

Community involvement

Promotion of social and economic development	16
Impact on society	21
Societal impacts of company's products/services	8
Philanthropy	9

Corporate governance

Board of directors	n.a.
Audit and internal controls	32
Shareholders	24
Executive remuneration	40

Human rights

Respect for human rights standards and prevention of violations	48
Human rights on the workplace	19
Respect freedom association and right to collective bargaining	24
Non-discrimination and diversity	23

Directors & managers

Boards & committees

Boards of directors

Name and role	Screening
AIMLOAD HOLDING BV Chairman of the Board of Directors	
MR JEAN - GUY DAMERON Member of the Board of Directors	
MR CYRIL DRUON Member of the Board of Directors	

MS ALIX HUBIN

Member of the Board of Directors

MS CONSTANCE HENRIETTE MARIE CAROLE HUBIN

Member of the Board of Directors

MR FELIX HUBIN

Member of the Board of Directors

MR JEAN PHILIPPE FELIX MARIE HUBIN

Member of the Board of Directors

MR GINO JANSSENS

Member of the Board of Directors

MR PETER VISSERS

Member of the Board of Directors

Management & staff

Senior Management

Name and role

Screening

MR FELIX HUBIN

Chief Executive Officer

MS ANNE-MARIE POIXBLANC

Accounting and Management Director

Human Resources (HR)

Name and role

Screening

MS CAROLINE DUHAMEL

Human Resource Director

Product/Project/Market Management

Name and role

Screening

MS ANGELIQUE DELAMERE

Plant Director

Operations & Production & Mfg

Name and role

Screening

MS RACHEL DEBRIS

Planning Director

MR HERVE FREULLET

Production Director

MR CEDRIC GUELLE

Logistics Director

Quality Assurance

Name and role	Screening
MS AMELIE DELHON Quality Director	

IT & IS

Name and role	Screening
MR LAURENT GUEVILLE IT Director	

Other or unspecified department

Name and role	Screening
MR JEROME MENIELLE Security Director	

Legend

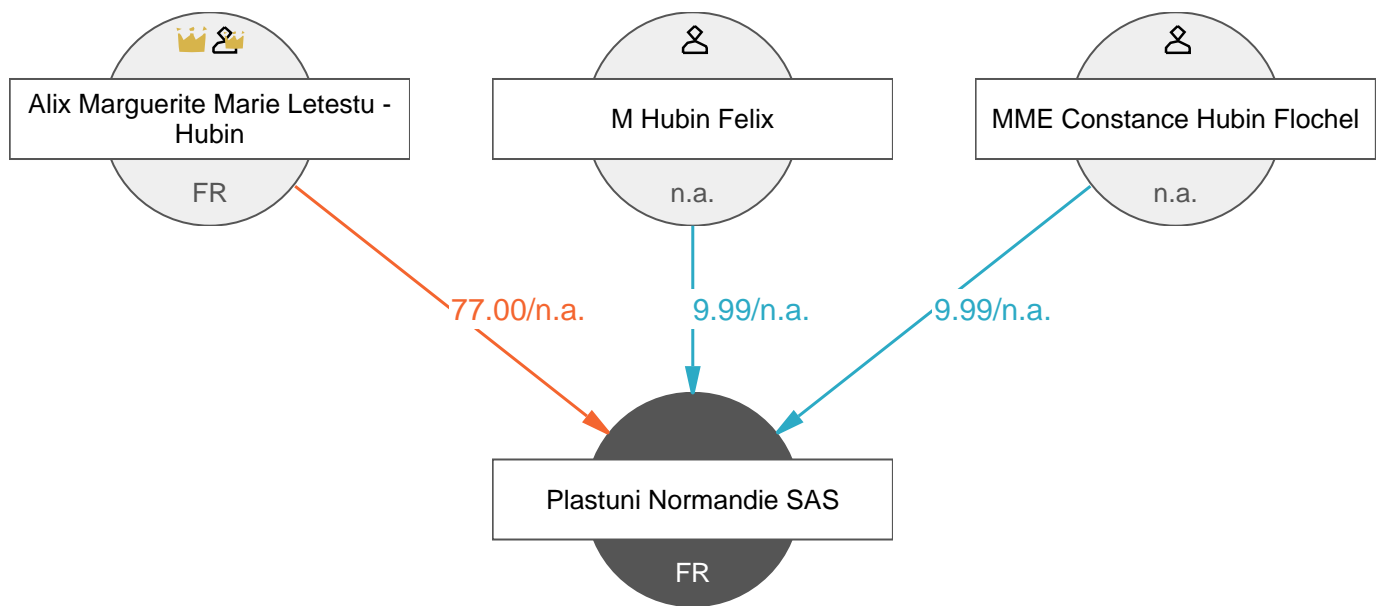
Source: **SC**:Ellisphere

Filters

- All sources
- Bodies & departments

Ownership structure

Graph : Shareholders



All 3 shareholders and the controlling shareholder path are represented.

Legend

Company Node

- Controlling shareholder
- An individual
- Beneficial Owner
- Global Ultimate Owner
- There are potential matches

Direct / Total ownership %

- x/x** Direct / Total ownership %
- BR** Branch
- CQP1** 50% + 1 Share
- CTP** Calculated total percentage
- DM** Director / Manager
- FC** Foreign company
- GP** General partner
- JO** Jointly owned – 50 %

There are accepted matches

Entity type

A	Insurance company.
B	Bank.
C	Corporate.
D	Unnamed private shareholders, aggregated.
E	Mutual & Pension Fund/Nominee/Trust/Trustee.
F	Financial company.
H	Self ownership.
I	One or more named individuals or families.
J	Foundation/Research Institute.
L	Other unnamed shareholders, aggregated.
M	Employees/Managers/Directors.
P	Private Equity firm.
Q	Branch.
S	Public authority, State, Government.
V	Venture capital.
W	Marine Vessel.
Y	Hedge fund.
Z	Public (publicly listed companies).

MO	Majority owned, > 50%
n.a.	Not available
NG	Negligible, <= 0.01%
REG	Beneficial Owner from register, = 100%
T	Sole trader, = 100 %
VE	Vessel
WO	Wholly owned, >= 98%

Ultimate Owner definition

The path from the company to its Ultimate Owner is minimum 50.01%

I consider a company the Ultimate Owner if there are no identified shareholders or if the shareholder percentage is not known.

Beneficial Owners

Beneficial Owner (1)				
ALIX MARGUERITE MARIE LETESTU - HUBIN France		Distance: 1		
Name	Country	Ownership Direct %	Ownership Total %	Source
ALIX MARGUERITE MARIE LETESTU - HUBIN	FR	77.00	n.a.	WW 12/2018
PLASTUNI NORMANDIE SAS	FR			

Other Ultimate Beneficiary (0)

This company has no Other Ultimate Beneficiaries.

Beneficial Owner from register (1)

ALIX MARGUERITE MARIE LETESTU - HUBIN France	From register			
Name in register: ALIX MARGUERITE MARIE LETESTU - HUBIN Information from register: Name in register: ALIX MARGUERITE MARIE LETESTU Scope of interest: With voting right: 77% Part in the capital: 77% Collection date: 20230206				

Legend

- There are potential matches
- There are accepted matches
- There are no relevant matches and/or all matches have been rejected

Beneficial Owner definition

The minimum percentage of ownership at first level is 10.00%, the minimum percentage at further levels is 50.01%.

I also consider any individual at the top of a path who has an unknown percentage of ownership (% such as >x% ε considered unknown)

I also consider any individual at the top of a path who has a percentage of minimum 10.00% (with the requested 50.01% at all other levels).

Beneficial Owners from register are not subject to the defined thresholds.

Controlling shareholders


BvD independence indicator

A

B

C

D



D - Direct majority ownership

Has an identified shareholder with over 50% direct ownership or is a branch/foreign company

Name	Country	Type	Ownership		Info		Screening
			Direct %	Total %	Source	Date	
ALIX MARGUERITE MARIE LETESTU - HUBIN	FR	I	77.00	n.a.	WW	12/2018	
PLASTUNI NORMANDIE SAS	FR	C					

Legend

There are potential matches	I = One or more named individuals or families
There are accepted matches	C = Corporate
There are no relevant matches and/or all matches have been rejected	

Ultimate Owner definition

The path from the company to its Ultimate Owner is minimum 50.01%
 I consider a company the Ultimate Owner if there are no identified shareholders or if the shareholder percentage is not known.

Current shareholders

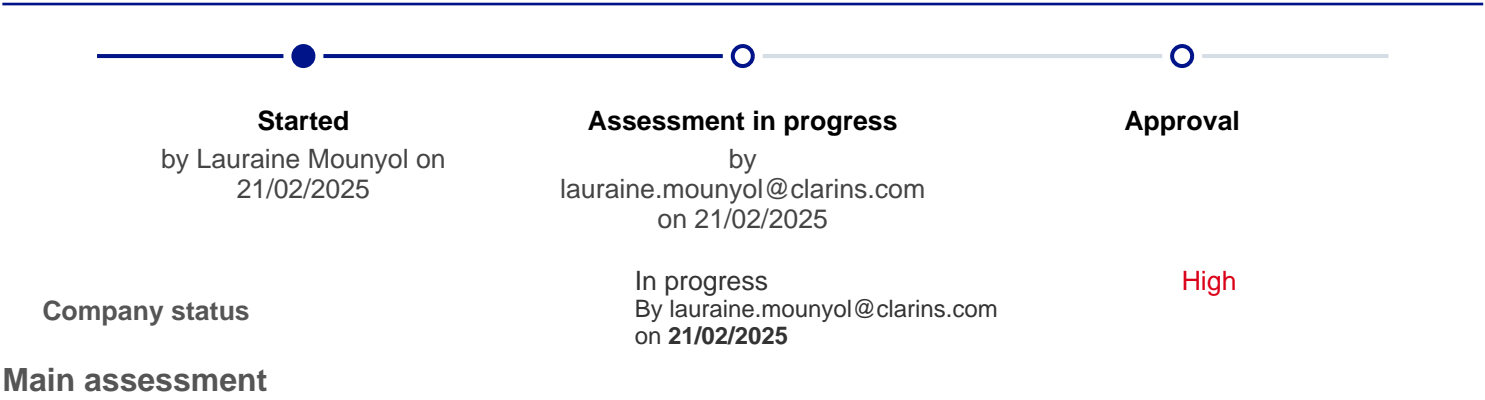
Name	Country	Type		Ownership		Info		Screening
				Direct %	Total %	Source	Date	
ALIX MARGUERITE MARIE LETESTU - HUBIN	FR	I	-	77.00	n.a.	WW	12/2018	
M HUBIN FELIX	n.a.	I	-	9.99	n.a.	SC	02/2021	
MME CONSTANCE HUBIN FLOCHEL	n.a.	I	-	9.99	n.a.	SC	02/2021	

Legend

There are potential matches	Also a manager	I = One or more named individuals or families
There are accepted matches		
There are no relevant matches and/or all matches have been rejected		

Risk assessments

Modèle CLARINS	In progress	High
Modèle CLARINS	By lauraine.mounyol@clarins.com	
Assessment model version: 2	on 21/02/2025	



Appendix

Omitted chapters

The chapters listed below have been omitted because they have no data for this company, or the data cannot be represented in the PDF

Current subsidiaries