


06/01/2003

31/05/2005

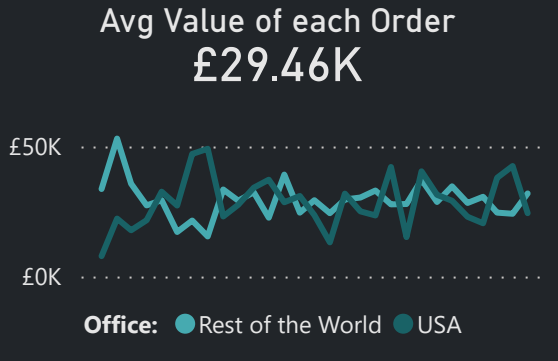
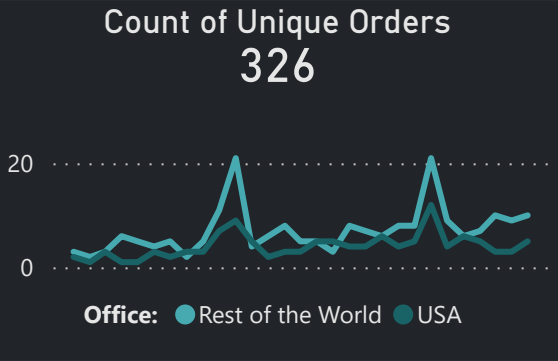
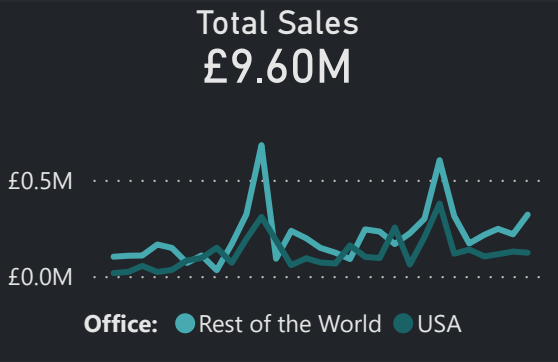
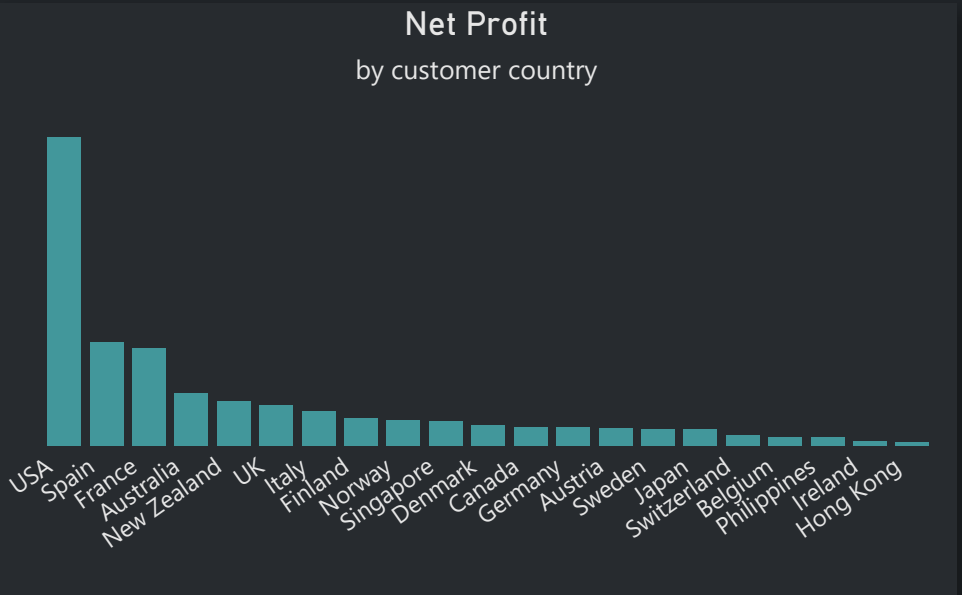
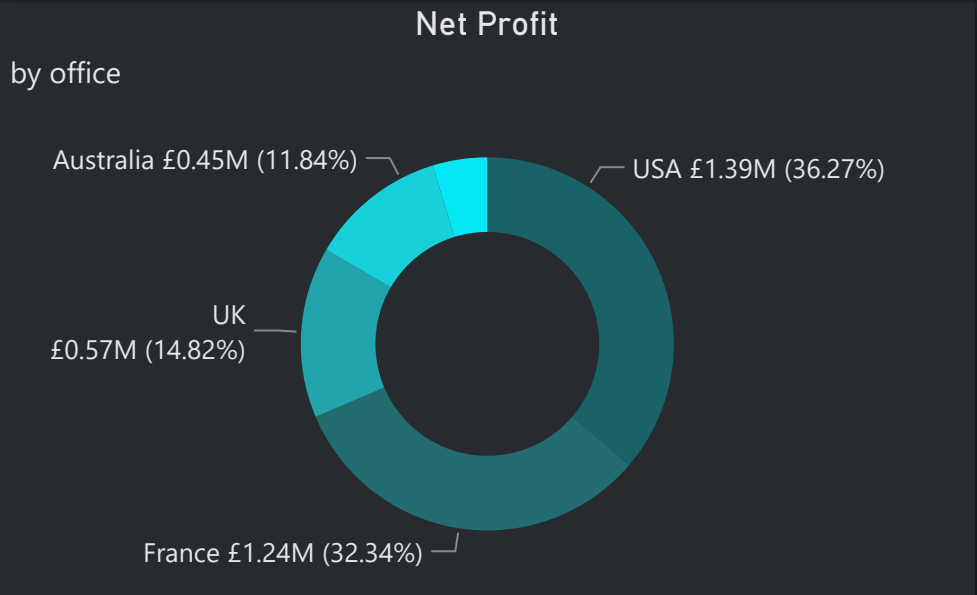
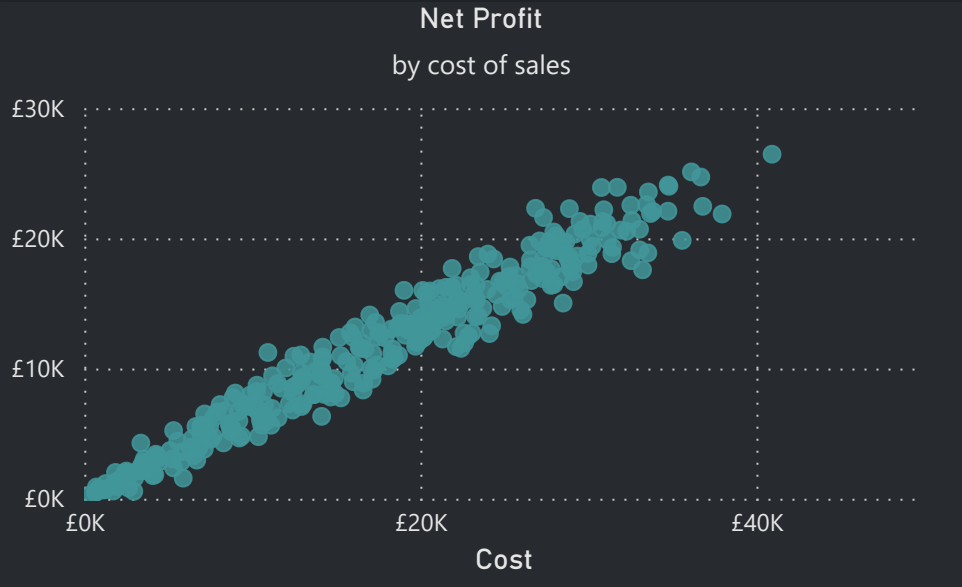
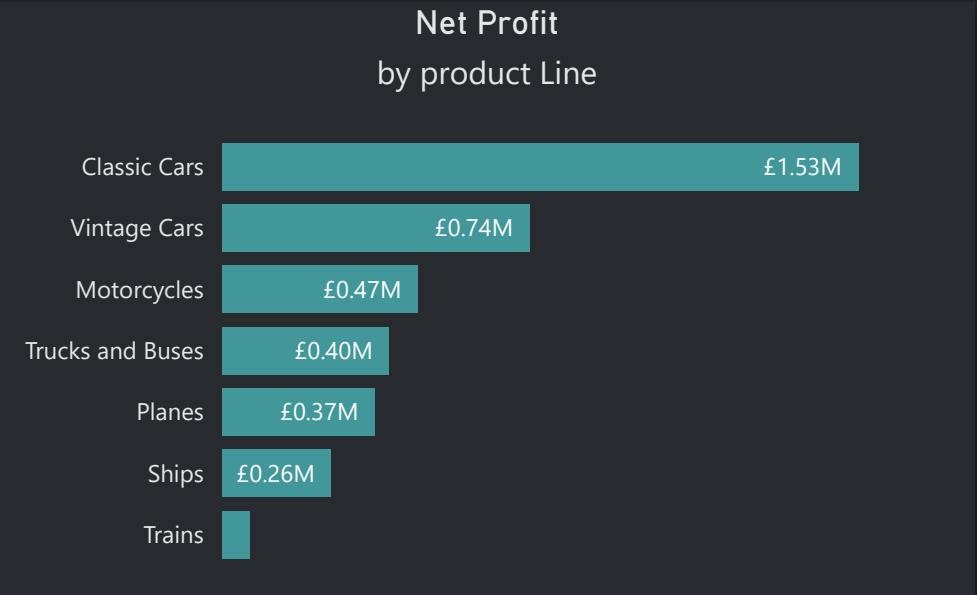


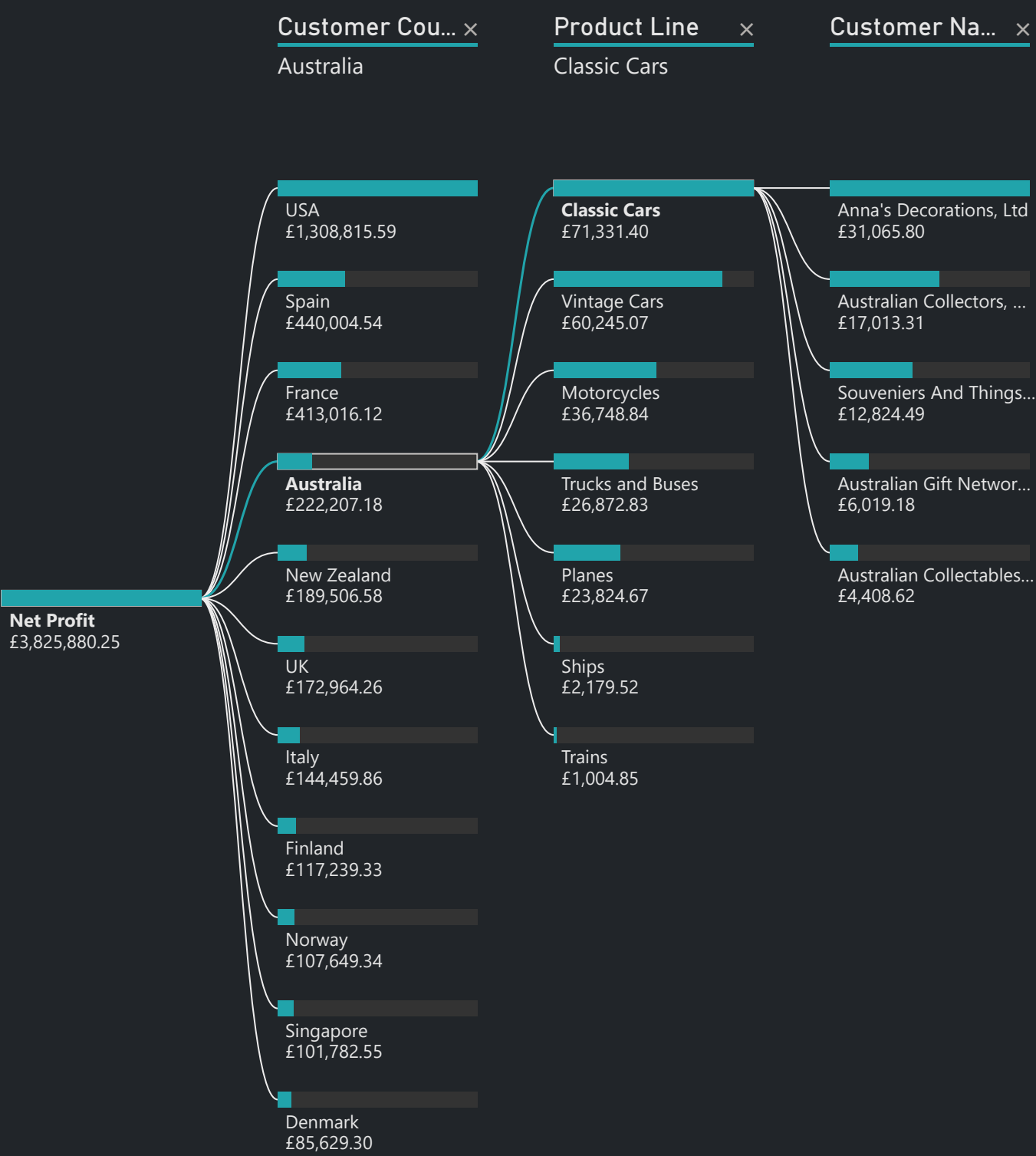
Product
All

Classic Models | Sales Dashboard

Sales

Net Profit





Sales Overview				
Year	Month	Sales Value	Sales Value MoM%	Sales Value YTD
2003	November	£988,025.15	92.10%	£3,040,625.14
2004	November	£979,291.98	95.77%	£4,087,067.34
2003	October	£514,336.21	117.30%	£2,052,599.99
2004	October	£500,233.86	76.26%	£3,107,775.36
2005	May	£441,474.94	28.03%	£1,770,936.71
2004	December	£428,838.17	-56.21%	£4,515,905.51
2004	August	£419,327.09	28.80%	£2,323,741.70
2005	March	£359,711.96	13.41%	£984,641.15
2005	April	£344,820.62	-4.14%	£1,329,461.77
2004	June	£343,370.74	38.27%	£1,578,851.12
2004	July	£325,563.49	-5.19%	£1,904,414.61
2005	February	£317,192.17	3.07%	£624,929.19
2005	January	£307,737.02	-28.24%	£307,737.02
2004	January	£292,385.21	5.66%	£292,385.21
2004	February	£289,502.84	-0.99%	£581,888.05
2004	September	£283,799.80	-32.32%	£2,607,541.50
2003	December	£276,723.25	-71.99%	£3,317,348.39
2004	May	£248,325.30	32.39%	£1,235,480.38
2003	September	£236,697.85	32.78%	£1,538,263.78
2004	March	£217,691.26	-24.81%	£799,579.31
2003	July	£201,940.36	34.21%	£1,123,308.82
2004	April	£187,575.77	-13.83%	£987,155.08
2003	April	£185,848.59	15.78%	£591,462.14
2003	May	£179,435.55	-3.45%	£770,897.69
2003	August	£178,257.11	-11.73%	£1,301,565.93
2003	March	£160,517.14	25.01%	£405,613.55
2003	June	£150,470.77	-16.14%	£921,368.46
2003	February	£128,403.64	10.04%	£245,096.41
Total		£9,604,190.61	4.82%	£1,770,936.71