

Cucumber Report

23 May, 2021 7:30:25 PM

Start : May 23, 7:29:26.348 PM

End : May 23, 7:30:23.963 PM

Duration : 57.615 s

Features

Scenarios

Steps

PASSED - 1

FAILED - 1

SKIPPED - 0

PASSED - 4

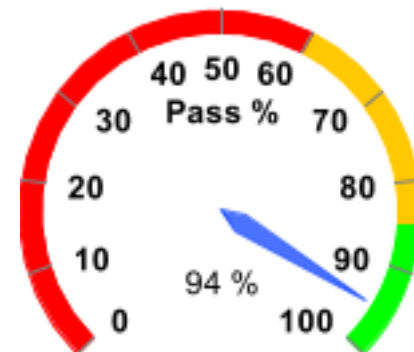
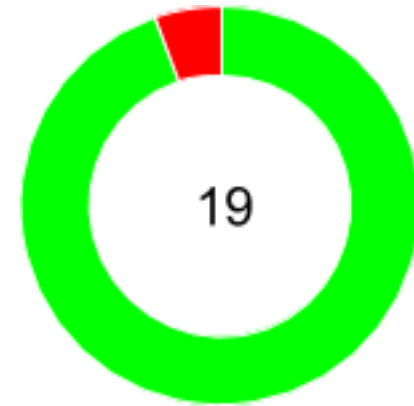
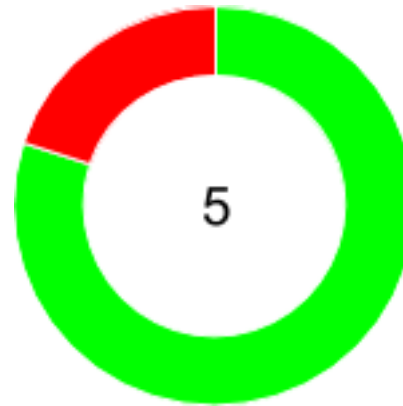
FAILED - 1

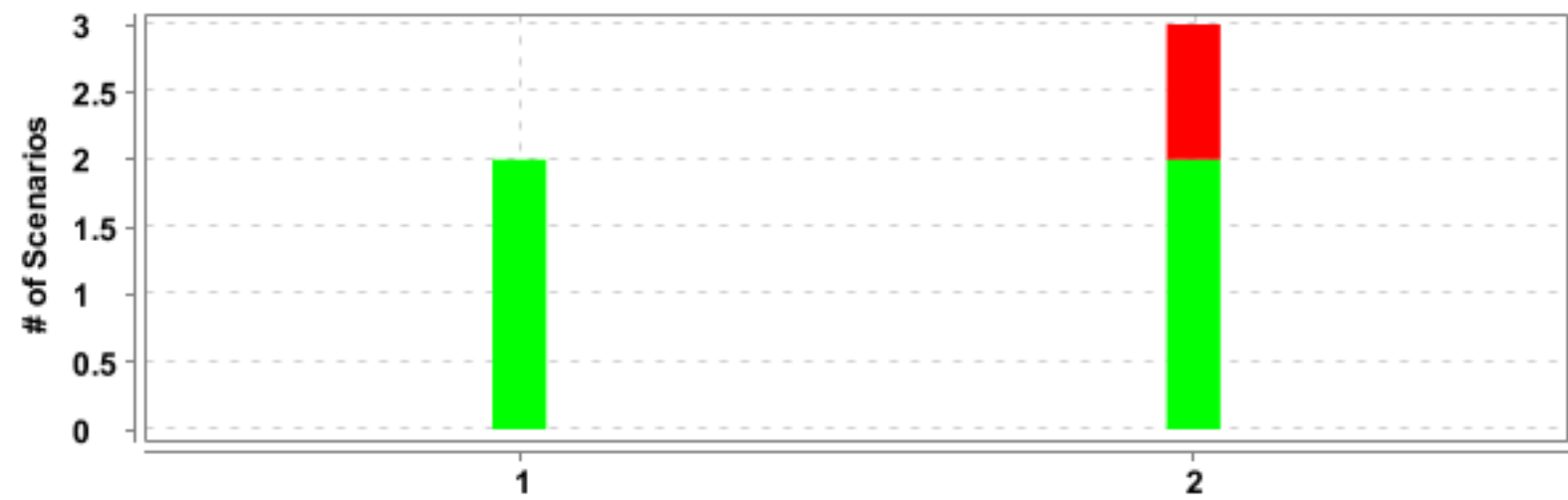
SKIPPED - 0

PASSED - 18

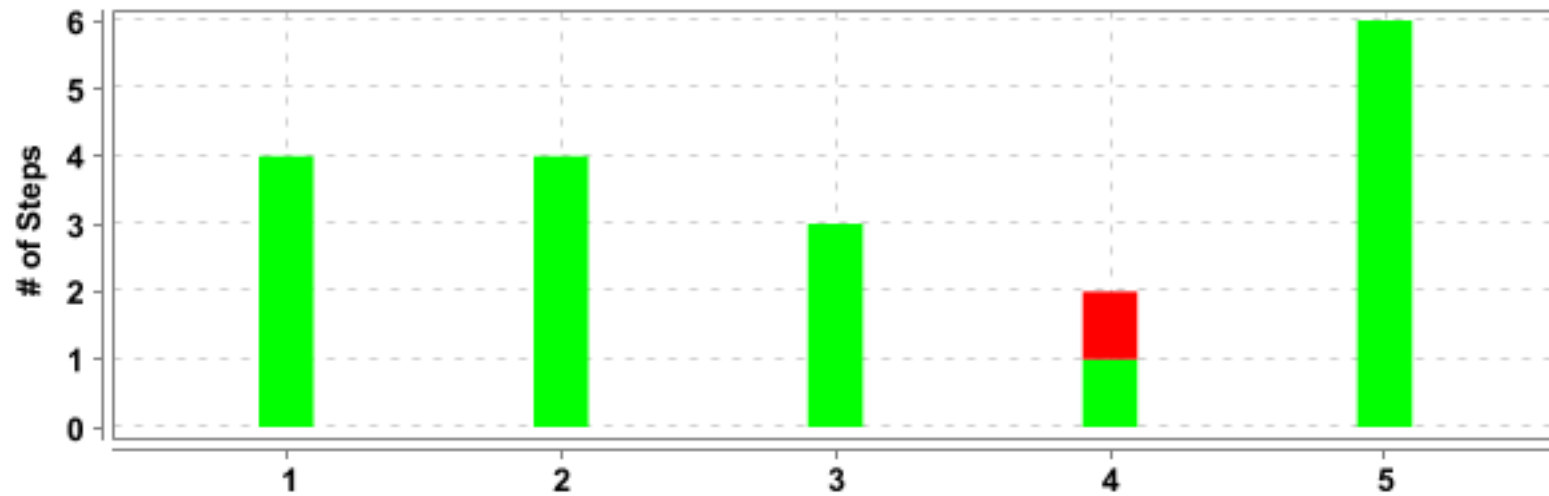
FAILED - 1

SKIPPED - 0







#	Feature Name	T	P	F	S	Duration
1	Account Page Feature	2	2	0	0	25.772 s
2	Login Page Feature	3	2	1	0	31.827 s

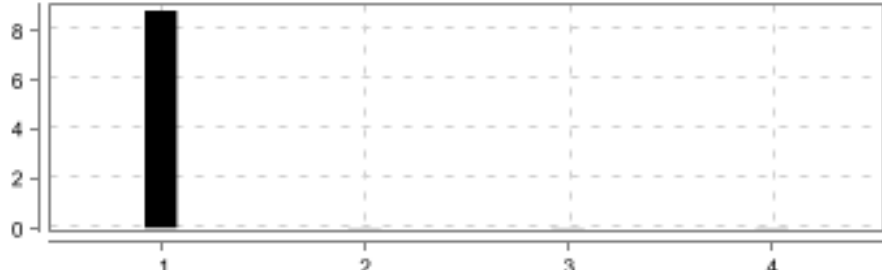



#	Feature Name	Scenario Name	T	P	F	S	Duration
1	<u>Account Page Feature</u>	<u>Accounts Page Title</u>	4	4	0	0	13.319 s
2	<u>Account Page Feature</u>	<u>Accounts section count</u>	4	4	0	0	12.398 s
3	<u>Login Page Feature</u>	<u>Login Page Title</u>	3	3	0	0	9.544 s
4	<u>Login Page Feature</u>	<u>Forgot Password Link</u>	2	1	1	0	9.429 s
5	<u>Login Page Feature</u>	<u>Login with correct credentials</u>	6	6	0	0	12.820 s

(F)- Account Page Feature

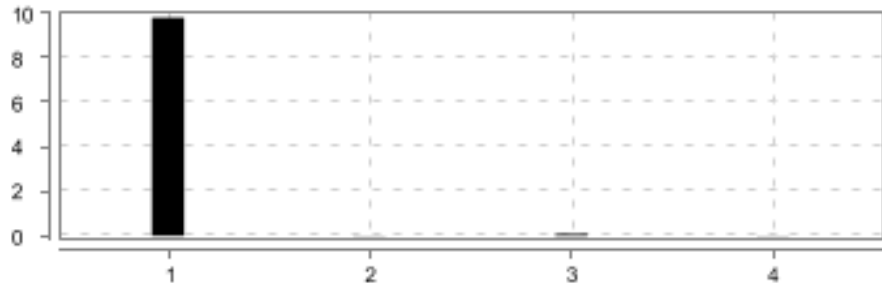

PASSED	DURATION - 25.772 s	Scenarios		Steps	
/ 7:29:26.348 PM // 7:29:52.120 PM /		Total - 2		Total - 8	
		Pass - 2		Pass - 8	
		Fail - 0		Fail - 0	
		Skip - 0		Skip - 0	

(S)- Accounts Page Title

<div>PASSED</div> <div>DURATION - 13.319 s</div>		<div>Steps</div> <div>Total - 4</div> <div>Pass - 4</div> <div>Fail - 0</div> <div>Skip - 0</div>	
/ 7:29:26.353 PM // 7:29:39.672 PM /			
Account Page Feature			


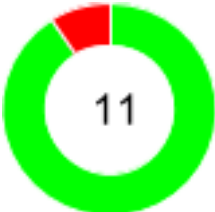
#	Step / Hook Details	Status	Duration	
1	Given user has already logged in to the application	PASSED	8.776 s	
	username			password
	emailnew@email.com			emailnew
2	Given user is on Accounts page	PASSED	0.005 s	
3	When user gets the title of the page	PASSED	0.008 s	
4	Then page title should be "My account - My Store"	PASSED	0.002 s	

(S)- Accounts section count

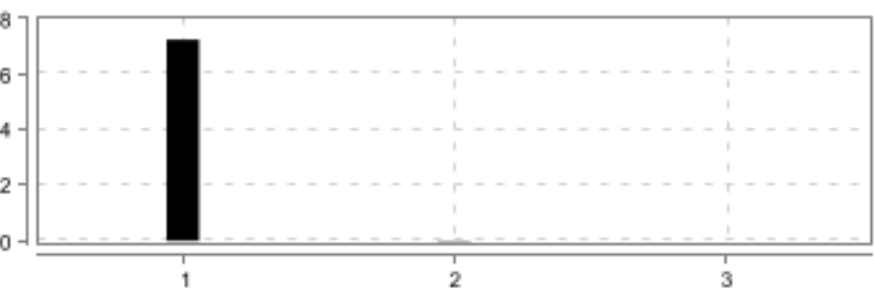

<div>PASSED</div> <div>DURATION - 12.398 s</div>			<div>Steps</div> <div>Total - 4</div> <div>Pass - 4</div> <div>Fail - 0</div> <div>Skip - 0</div>	
/ 7:29:39.722 PM // 7:29:52.120 PM /				
Account Page Feature				

#	Step / Hook Details	Status	Duration	
1	Given user has already logged in to the application	PASSED	9.795 s	
	username			password
	emailnew@email.com			emailnew
2	Given user is on Accounts page	PASSED	0.006 s	
3	Then user gets accounts section	PASSED	0.081 s	
	ORDER HISTORY AND DETAILS			
	MY CREDIT SLIPS			
	MY ADDRESSES			
	MY PERSONAL INFORMATION			
	MY WISHLISTS			
4	And accounts section count should be 5	PASSED	0.015 s	

(F)- Login Page Feature



<div>FAILED</div> <div>DURATION - 31.827 s</div>		<div>Scenarios</div> <div>Total - 3</div> <div>Pass - 2</div> <div>Fail - 1</div> <div>Skip - 0</div>	<div></div>	<div>Steps</div> <div>Total - 11</div> <div>Pass - 10</div> <div>Fail - 1</div> <div>Skip - 0</div>	<div></div>
/ 7:29:52.136 PM // 7:30:23.963 PM /					

(S)- Login Page Title

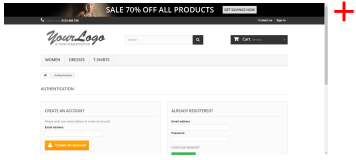
<div>PASSED</div> <div>DURATION - 9.544 s</div>		<div></div>	<div>Steps</div> <div>Total - 3</div> <div>Pass - 3</div> <div>Fail - 0</div> <div>Skip - 0</div>	<div></div>
<div>/ 7:29:52.136 PM // 7:30:01.680 PM /</div>				
<div>Login Page Feature</div>				

#	Step / Hook Details	Status	Duration
1	Given user is on login page	PASSED	7.227 s
2	When user gets the title of the page	PASSED	0.014 s
3	Then page title should be "Login - My Store"	PASSED	0.000 s

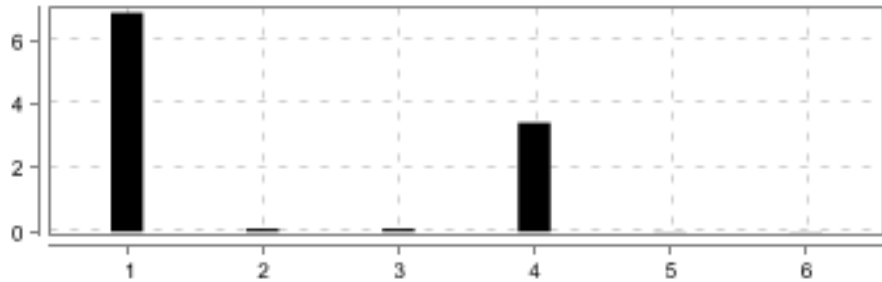

(S)- Forgot Password Link

<div>FAILED</div> <div>DURATION - 9.429 s</div>		<div></div>	<div>Steps</div> <div>Total - 2</div> <div>Pass - 1</div> <div>Fail - 1</div> <div>Skip - 0</div>	<div></div>
<div>/ 7:30:01.688 PM // 7:30:11.117 PM /</div>				
<div>Login Page Feature</div>				

#	Step / Hook Details	Status	Duration
1	Given user is on login page	PASSED	6.630 s
2	Then forgot your password link should be displayed	FAILED	0.077 s
	<pre> java.lang.AssertionError at org.junit.Assert.fail(Assert.java:87) at org.junit.Assert.assertTrue(Assert.java:42) at org.junit.Assert.assertFalse(Assert.java:65) at org.junit.Assert.assertFalse(Assert.java:75) at stepDefinitions.LoginPageSteps.forgot_your_password_link_should_be_displayed(LoginPageSteps.java:33) at ?.forgot your password link should be displayed(file:///D:/Automation/CucumberPOMFramework/src/test/resources/AppFeatures/LoginPage.feature:10) * Not displayable characters are replaced by '?'. </pre>		

#	Step / Hook Details	Status	Duration
	AFTER - AppHooks.ApplicationHooks.tearDown(io.cucumber.java.Scenario)	PASSED	0.367 s
	Forgot_Password_Link		
			

(S)- Login with correct credentials

PASSED		DURATION - 12.820 s			<div>Steps</div> <div>Total - 6</div> <div>Pass - 6</div> <div>Fail - 0</div> <div>Skip - 0</div>		
/ 7:30:11.143 PM // 7:30:23.963 PM /							
Login Page Feature							

#	Step / Hook Details	Status	Duration
1	Given user is on login page	PASSED	6.860 s
2	When user enters username "emailnew@email.com"	PASSED	0.083 s
3	And user enters password "emailnew"	PASSED	0.091 s
4	And user clicks on login button	PASSED	3.415 s
5	Then user gets the title of the page	PASSED	0.008 s
6	And page title should be "My account - My Store"	PASSED	0.001 s

(Step) AFTER - AppHooks.
ApplicationHooks.tearDown(io.cucumber.
java.Scenario)

(S) Forgot Password Link

(F) Login Page Feature

The screenshot shows a web application interface. At the top, a dark header features a woman's face on the left, a large white text announcement "SALE 70% OFF ALL PRODUCTS" in the center, and a white button "GET SAVINGS NOW" on the right. Below this, a dark navigation bar contains a phone icon and the text "Call us now 0123-456-789" on the left, and "Contact us" and "Sign in" links on the right. The main content area has a white background. On the left, there is a logo "Your Logo" with the tagline "a new experience" below it. To the right of the logo is a search bar with the placeholder "Search" and a magnifying glass icon. Further right is a shopping cart icon with the text "Cart (empty)". Below these elements is a horizontal menu with three items: "WOMEN", "DRESSES", and "T-SHIRTS". Underneath the menu is a breadcrumb trail showing a home icon followed by "Authentication". The main heading "AUTHENTICATION" is centered. Below this heading are two columns. The left column is titled "CREATE AN ACCOUNT" and contains the text "Please enter your email address to create an account." followed by a label "Email address" and an input field. At the bottom of this column is an orange button with a person icon and the text "Create an account". The right column is titled "ALREADY REGISTERED?" and contains a label "Email address" with an input field, a label "Password" with an input field, and a link "Forgot your password?" at the bottom.

Call us now 0123-456-789

Contact us Sign in

Your Logo
a new experience

Search

Cart (empty)

WOMEN DRESSES T-SHIRTS

Authentication

AUTHENTICATION

CREATE AN ACCOUNT

Please enter your email address to create an account.

Email address

Create an account

ALREADY REGISTERED?

Email address

Password

Forgot your password?