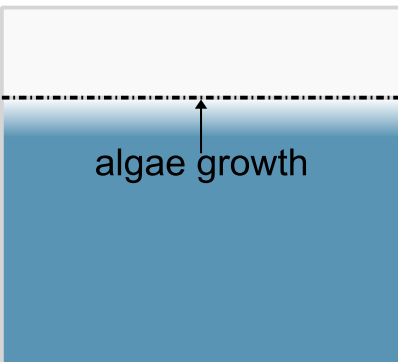
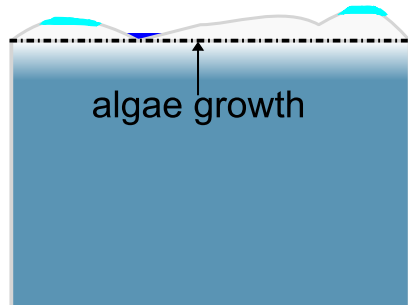


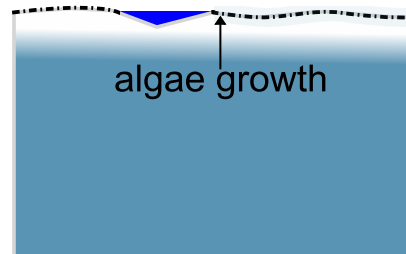
Phase 1:
Snow melt



Phase 2: removal of firm and
superimposed ice, and
meltwater accumulation.



Phase 3: exposure of bare ice,
weather crust changes,
accumuation of meltwater and
LAIs.



Phase 4: refreezing and
snowfall.

