



# ववक्ष

DSE Stock Price Predictor



BSSE09

# User Manual

## User Guide

A user guide for this website is provided here. The guide contains how to use this website manual for users.

## Home Page of DSE Prediction

DSE Prediction!  
by BSSE09

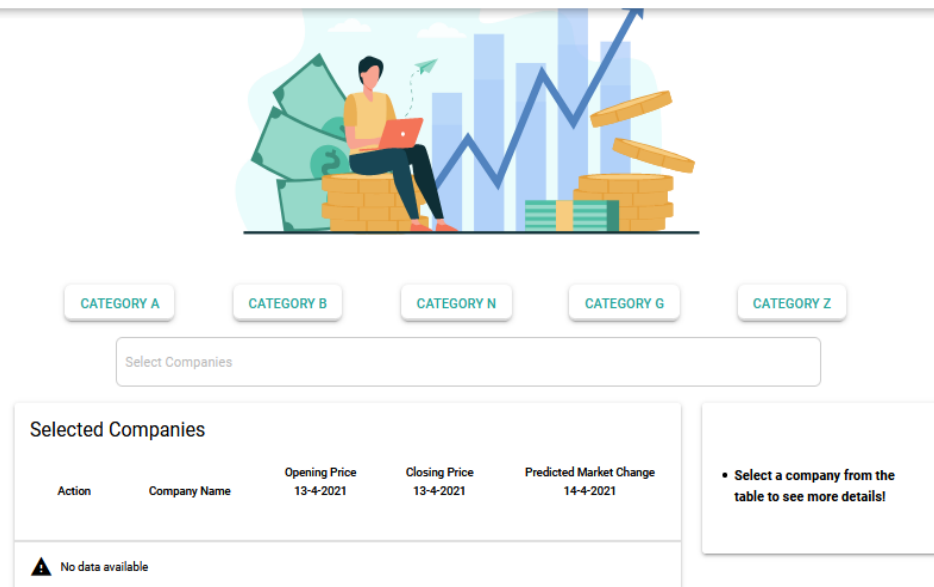


Figure 1 Home Page of DSE Prediction

To See the Category wise company list press the corresponding category button

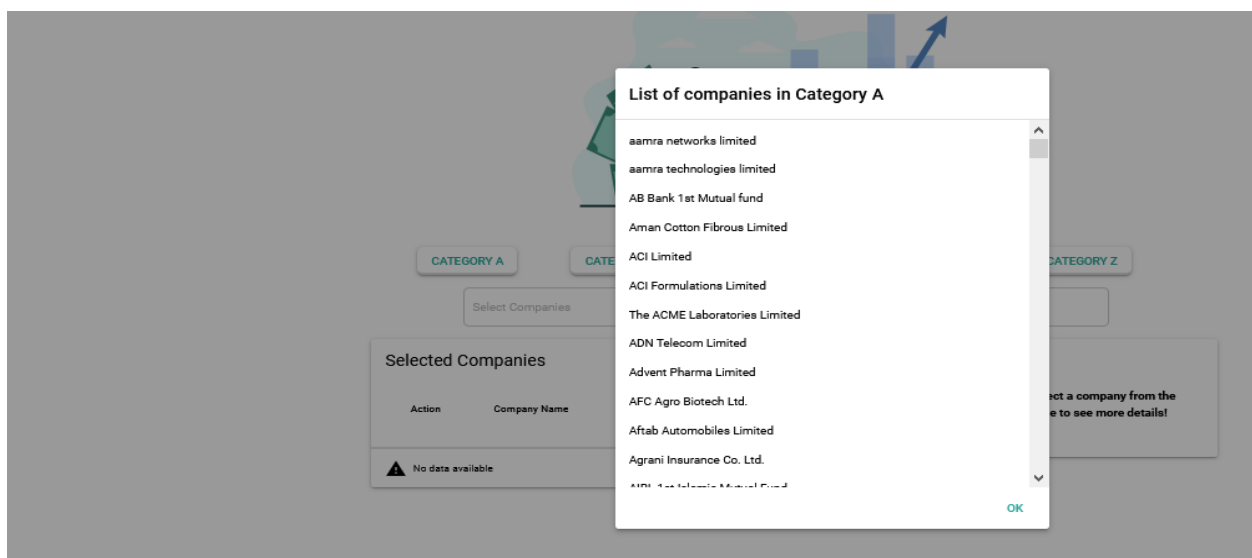



Figure 2 Category wise company list

## Select your Company in the search box

DSE Prediction!  
by BSSE09



CATEGORY A
CATEGORY B
CATEGORY N
CATEGORY G
CATEGORY Z

Select Companies


- First Janata Bank Mutual Fund (A)
- Prime Finance First Mutual Fund (A)
- aamra networks limited (A)
- aamra technologies limited (A)
- AB Bank 1st Mutual fund (A)
- AB Bank Limited (B)
- Aman Cotton Fibrous Limited (A)
- ACI Limited (A)**
- ACI Formulations Limited (A)
- The ACME Laboratories Limited (A)
- Active Fine Chemicals Limited (B)
- ADN Telecom Limited (A)
- Advent Pharma Limited (A)

any from the  
ore details!

Figure 3 Search box

## List of selected company

DSE Prediction!  
by BSSE09



CATEGORY A
CATEGORY B
CATEGORY N
CATEGORY G
CATEGORY Z

AB Bank Limited (B)

Selected Companies				
Action	Company Name	Opening Price 12-4-2021	Closing Price 12-4-2021	Predicted Market Change 14-4-2021
⊖	Apex Tannery Limited (A)	106.900	0.000	136.07%
⊖	AB Bank Limited (B)	9.400	9.200	9.55%
⊖	ACI Limited (A)	236.000	230.000	5.54%
⊖	The ACME Laboratories Limited (A)	67.500	66.700	3.5%


• Select a company from the  
table to see more details!

Records per page: 5 1-4 of 4

Figure 4 List of selected company

## There is a remove option from selected company





DSE Prediction!  
by BSSE09



CATEGORY A
CATEGORY B
CATEGORY N
CATEGORY G
CATEGORY Z

AB Bank Limited (B)

**Selected Companies**

Action	Company Name	Opening Price 12-4-2021	Closing Price 13-4-2021	Predicted Market Change 14-4-2021
	Apex Tannery Limited (A)	106.900	0.000	136.07%
	AB Bank Limited (B)	9.400	9.200	9.55%
	ACI Limited (A)	236.000	230.000	5.54%
	The ACME Laboratories Limited (A)	67.500	66.700	3.5%

Records per page: 5 ▾ 1-4 of 4

• Select a company from the table to see more details!

Figure 5 Remove option from selected company

Click on the Company name to see Corresponding company's details

DSE Prediction!  
by BSSE09



CATEGORY A

CATEGORY B

CATEGORY N

CATEGORY G

CATEGORY Z

AB Bank Limited (B)

#### Selected Companies

Action	Company Name	Opening Price 12-4-2021	Closing Price 13-4-2021	Predicted Market Change 14-4-2021
	Apex Tannery Limited (A)	106.900	0.000	136.07%
	AB Bank Limited (B)	9.400	9.200	9.55%
	ACI Limited (A)	236.000	230.000	5.54%
	The ACME Laboratories Limited (A)	67.500	66.700	3.5%

Records per page: 5 1-4 of 4

• Select a company from the table to see more details!

Figure 6 Corresponding company's details

See the corresponding company's details here

DSE Prediction!  
by BSSE09



CATEGORY A

CATEGORY B

CATEGORY N

CATEGORY G

CATEGORY Z

AB Bank Limited (B)

#### Selected Companies

Action	Company Name	Opening Price 12-4-2021	Closing Price 12-4-2021	Predicted Market Change 14-4-2021
⊖	Apex Tannery Limited (A)	106.900	0.000	136.07%
⊖	AB Bank Limited (B)	9.400	9.200	9.55%
⊖	ACI Limited (A)	236.000	230.000	5.54%
⊖	The ACME Laboratories Limited (A)	67.500	66.700	3.5%

Records per page: 5 1-4 of 4

#### ACI Limited (A)

- Opening Price: 236.000
- High Price: 237.000
- Low Price: 230.000
- Closing Price: 230.000

BAR OHLC

Figure 7 Company's details here

To see the comparison between actual data & predicted data click on the Bar button

DSE Prediction!  
by BSSE09

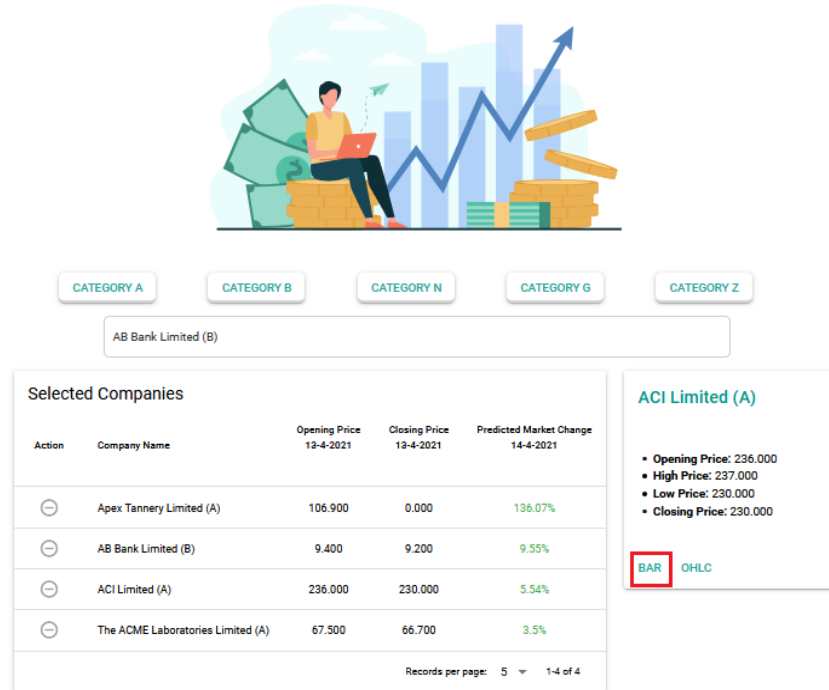


Figure 8 Comparison between actual data & predicted data

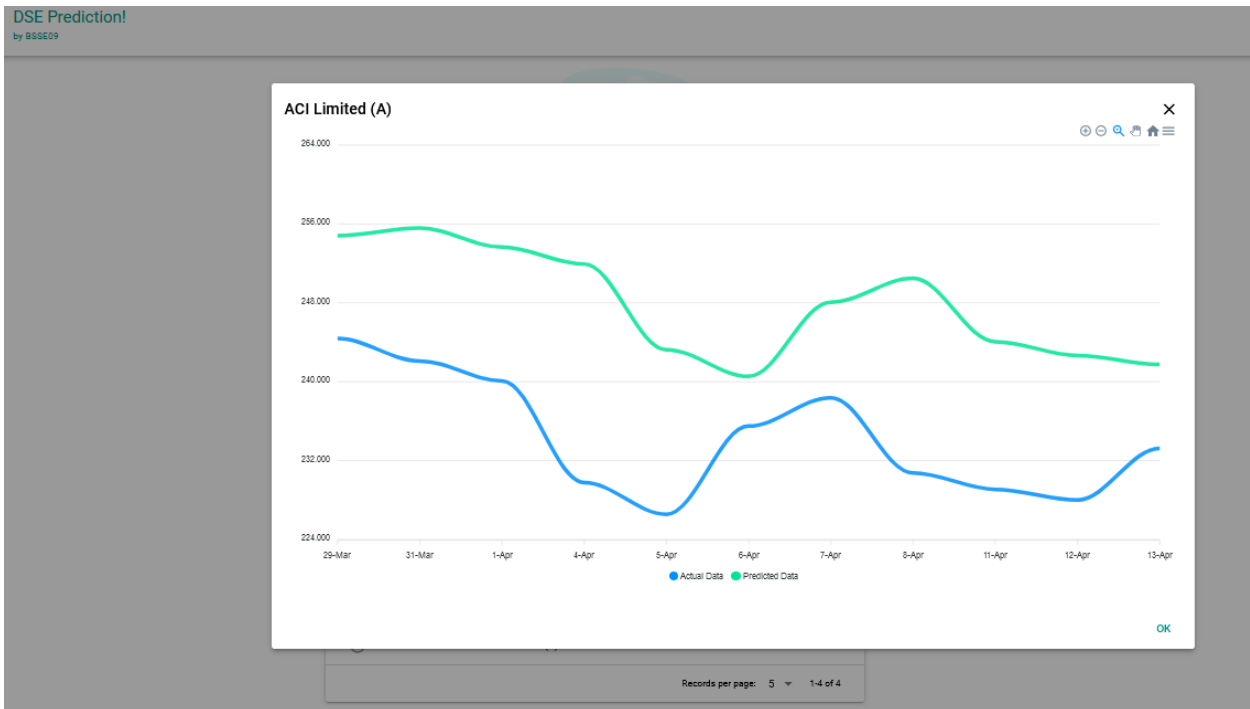


Figure 9 Bar chart

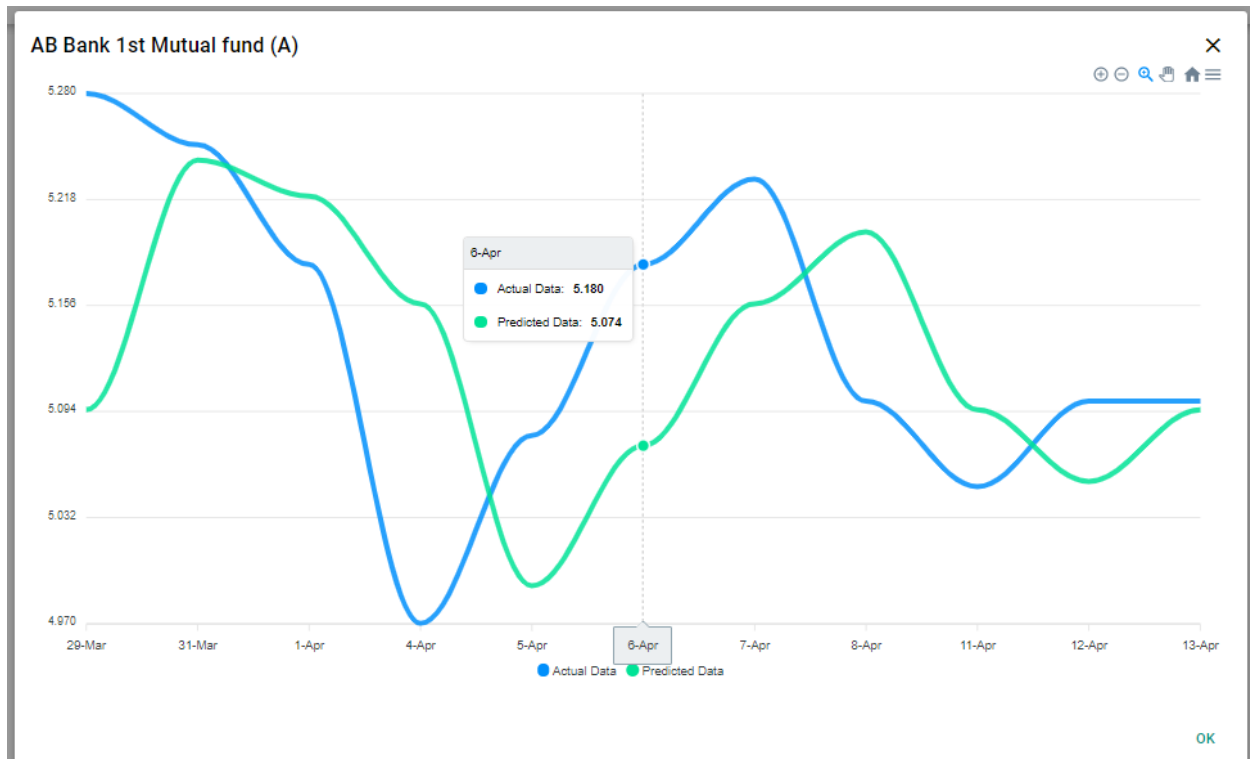


Figure 10 Bar chart (Details on Mouse Hover)

## Two buttons for Actual data And Predicted data

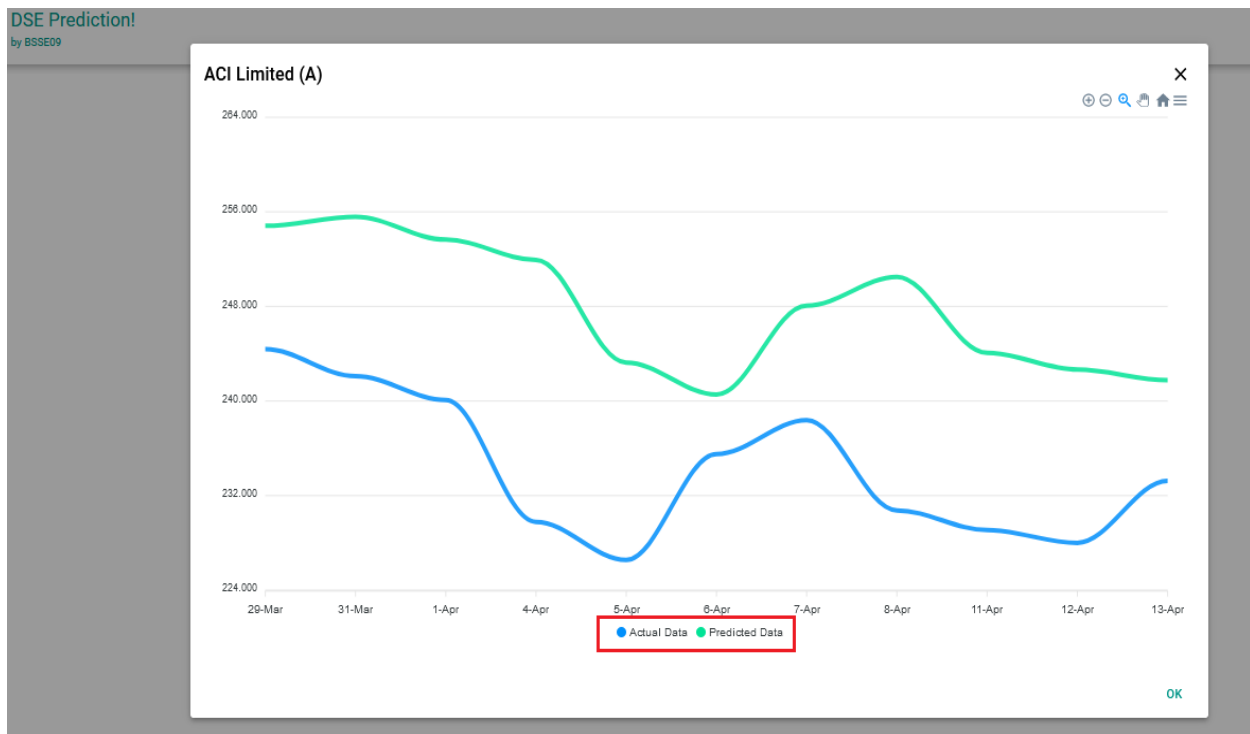


Figure 11 Actual data And Predicted data



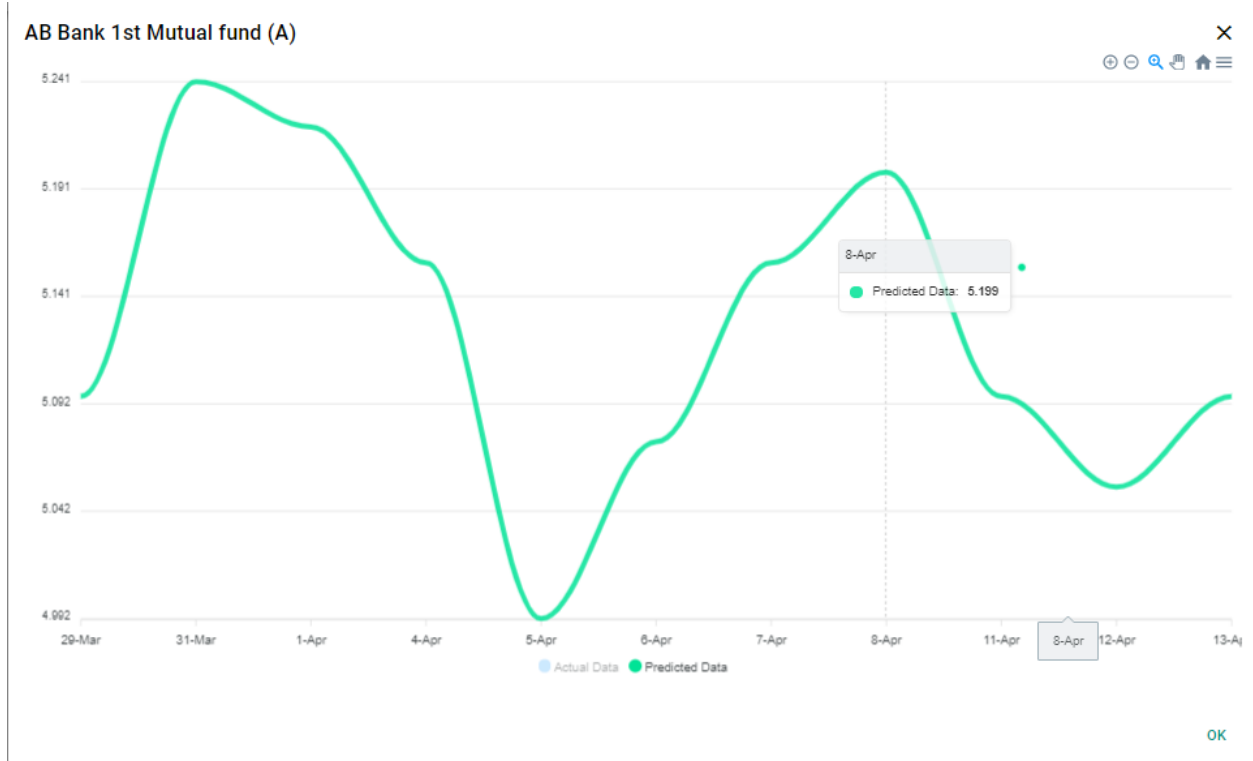


Figure 12 Predicted Data

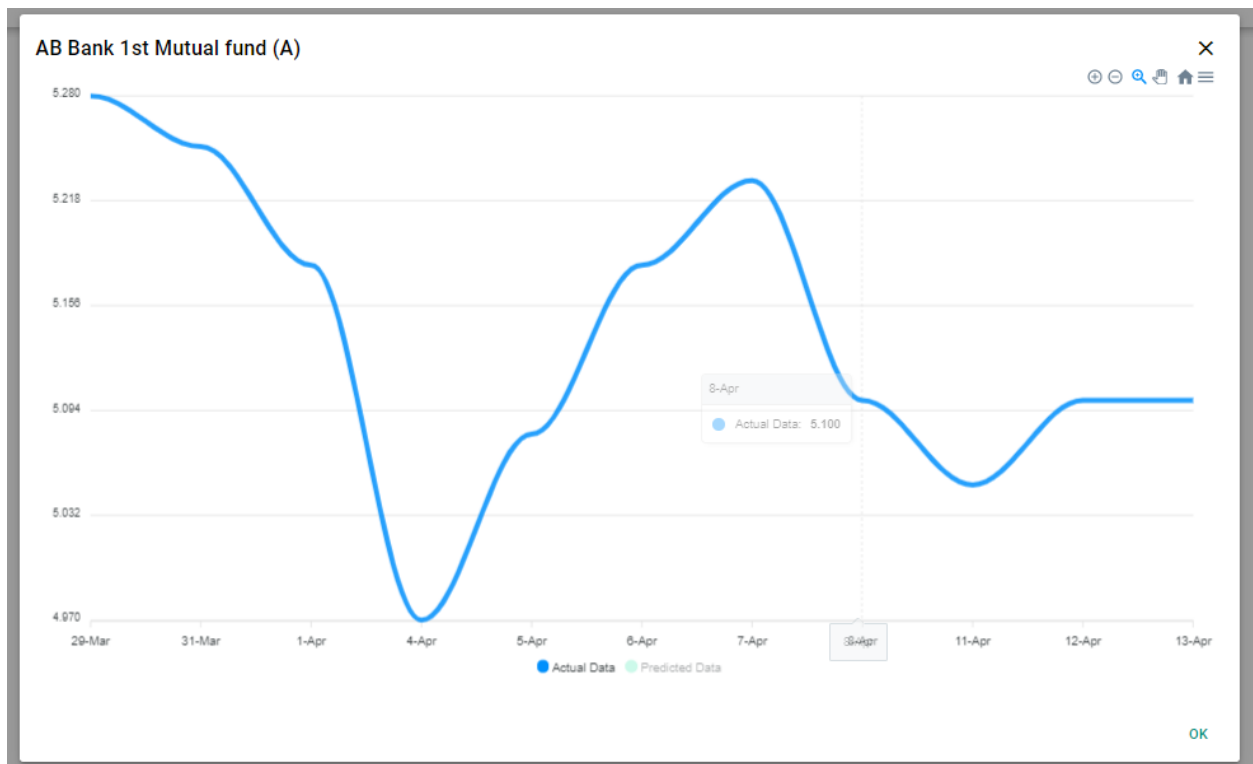


Figure 13 Actual Data

## Zoom in, Zoom out Buttons

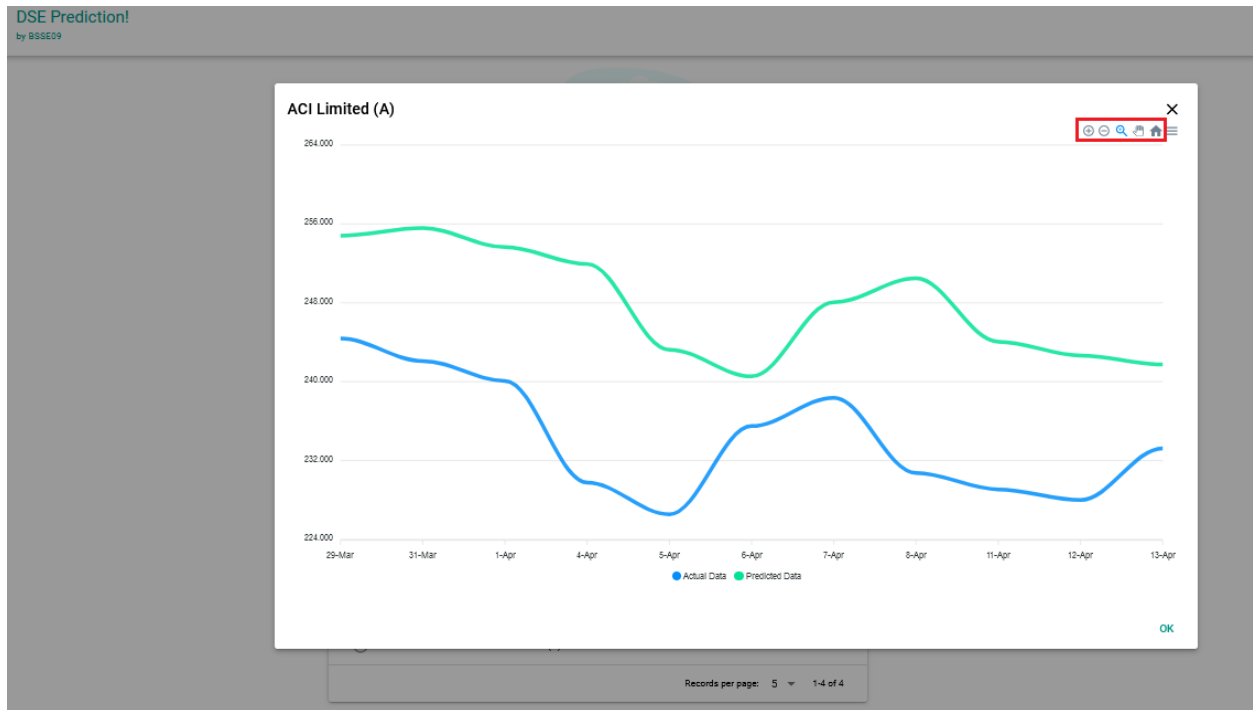


Figure 14 zoom in, zoom out

## There is a download button to save the chart as SVG/PNG/CSV

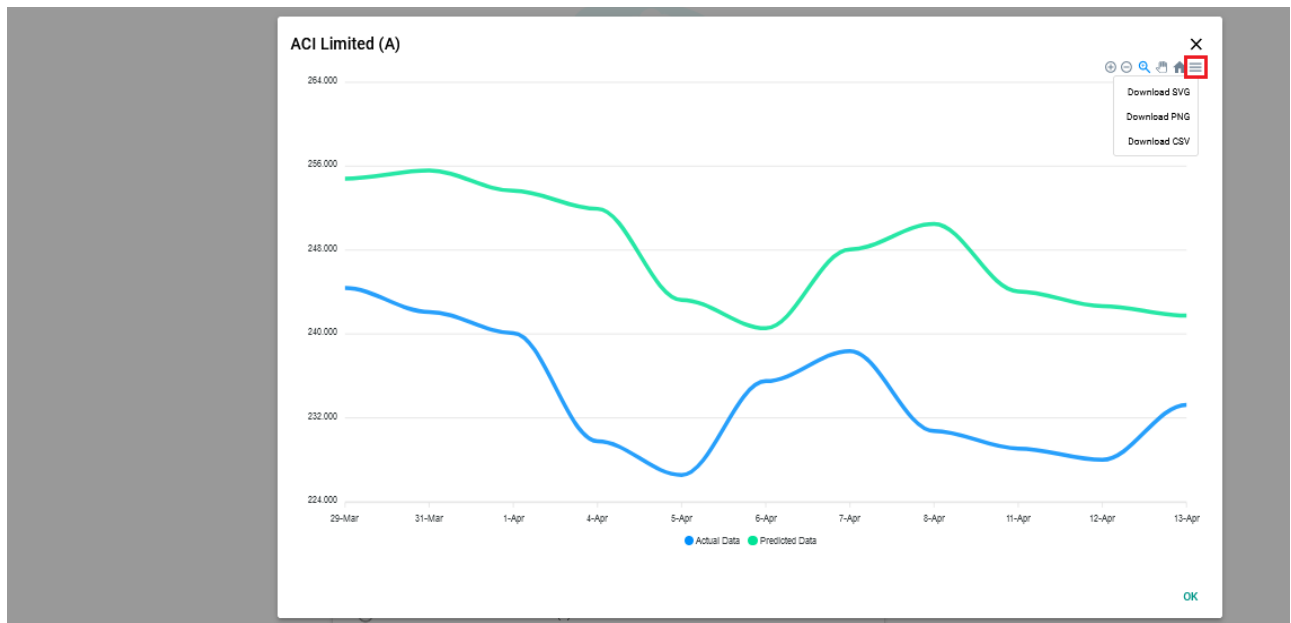


Figure 15 Save the chart

To finish this press ok button

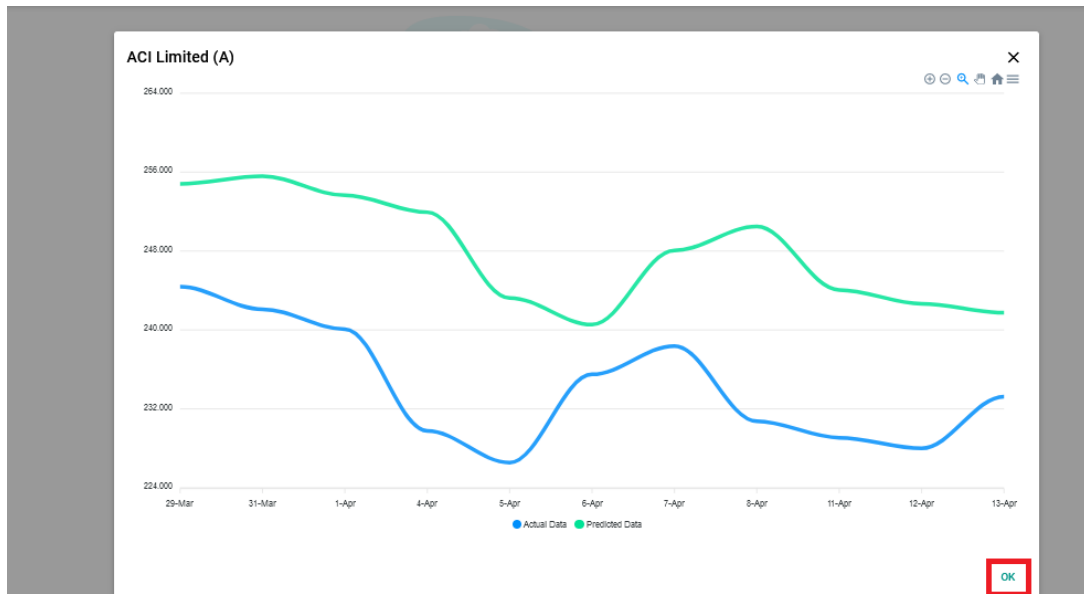


Figure 16 Ok Button Bar Chart

Now to see the following OHLC chart press OHLC

DSE Prediction!  
by BSSE09



CATEGORY A

CATEGORY B


CATEGORY N

CATEGORY G

CATEGORY Z

ACI Limited (A)

#### Selected Companies

Action	Company Name	Opening Price 13-4-2021	Closing Price 13-4-2021	Predicted Market Change 14-4-2021
	ACI Limited (A)	236.000	230.000	5.54%
Records per page: 5 1-1 of 1				

#### ACI Limited (A)

- Opening Price: 236.000
- High Price: 237.000
- Low Price: 230.000
- Closing Price: 230.000

BAR

OHLC

Figure 17 OHLC Button

Here is the corresponding OHLC chart

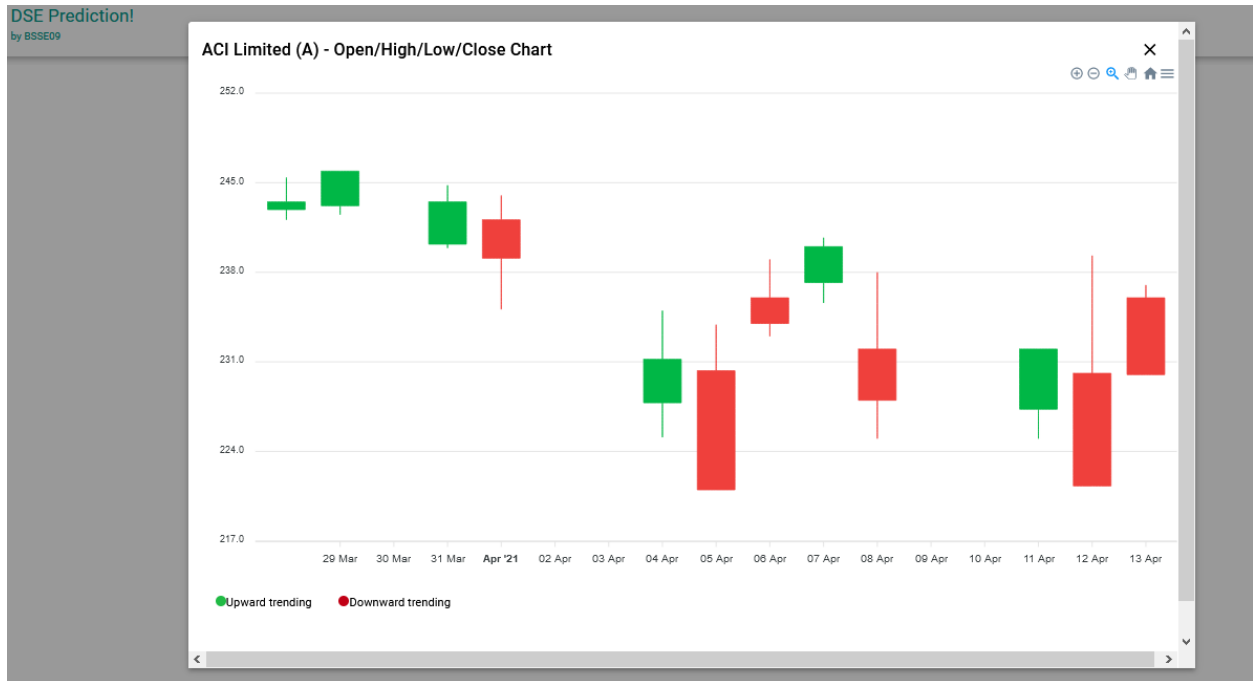


Figure 18 OHLC chart



Figure 19 OHLC Details(Mouse Hover)

Here are the two indicators for Upward trending & Downward trending

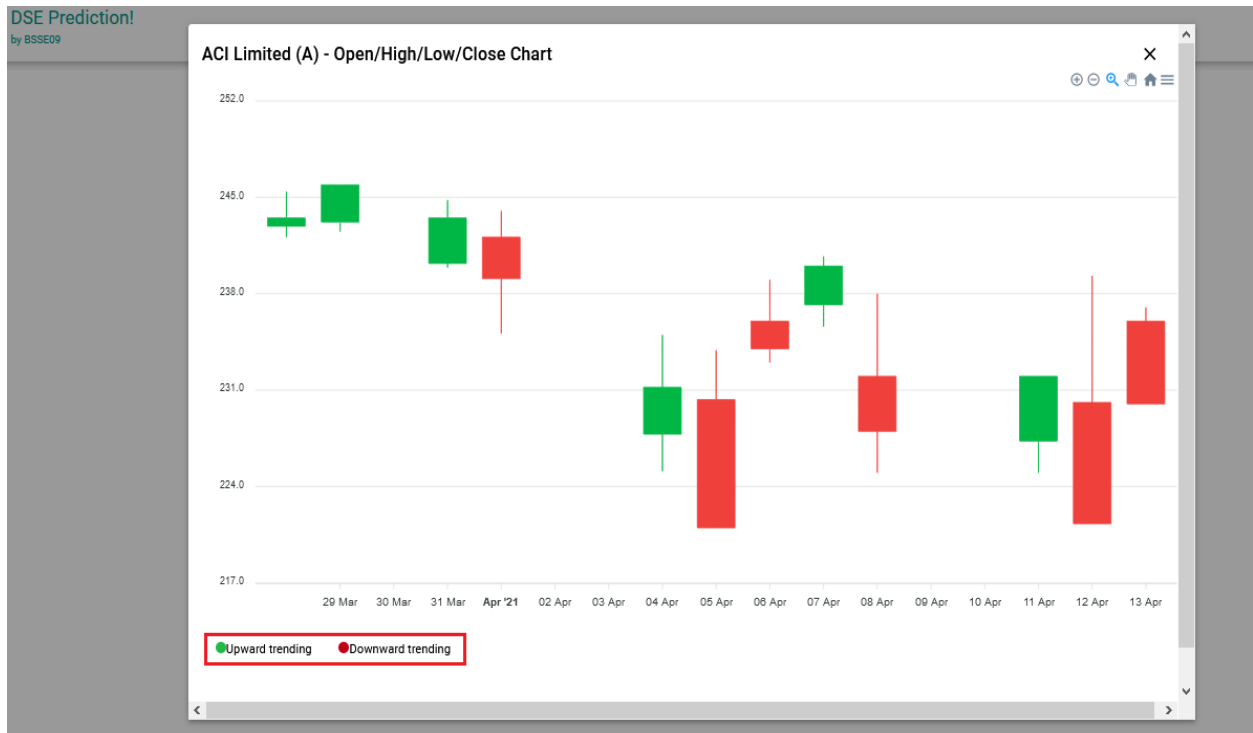


Figure 20 Label Indicator

It has some button (zoom in, zoom out, download)



Figure 21 Buttons OHLC Chart

To finish this press ok

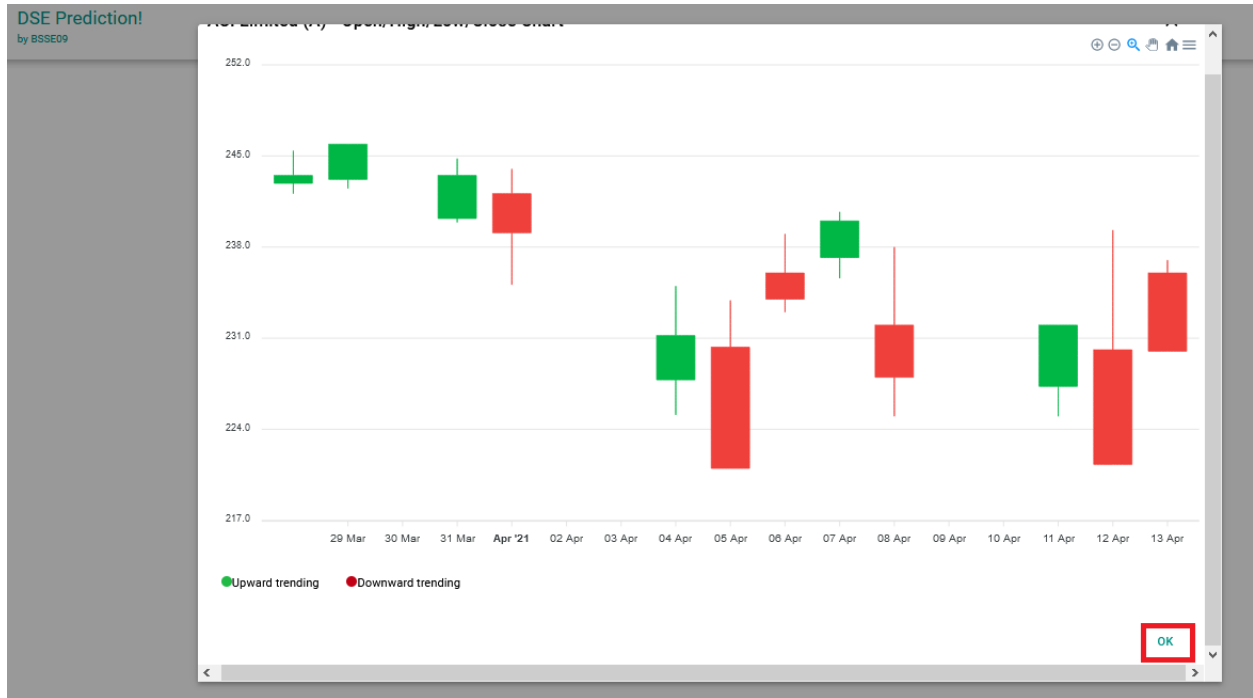


Figure 22 OHLC Chart 1