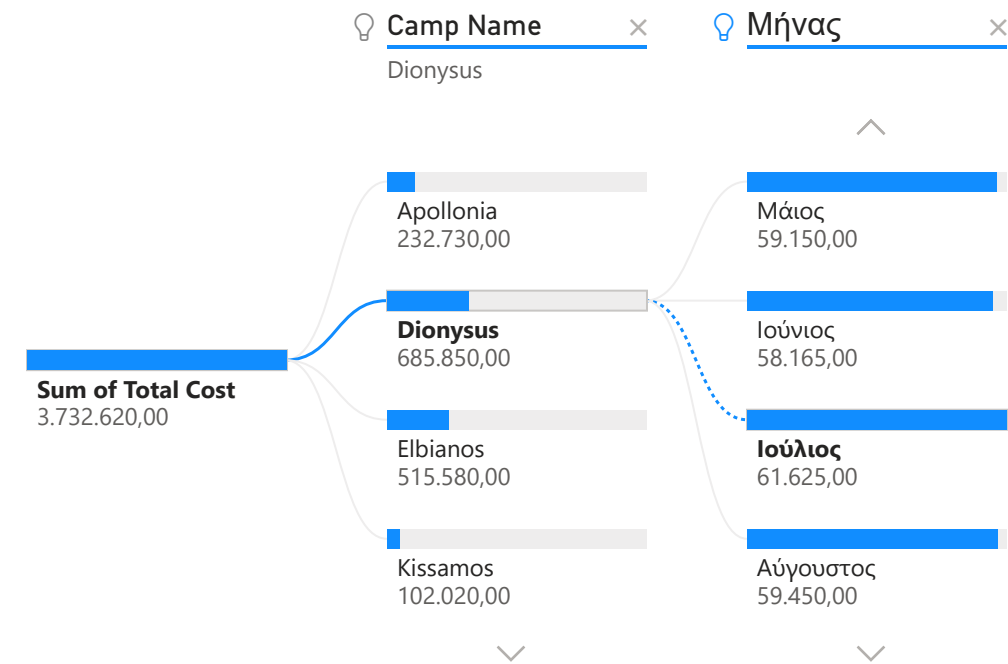


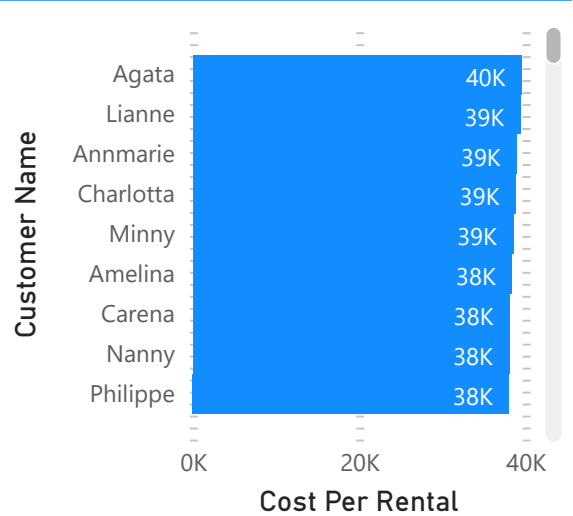
Total value of reservations per camping on a monthly basis for the year 2018



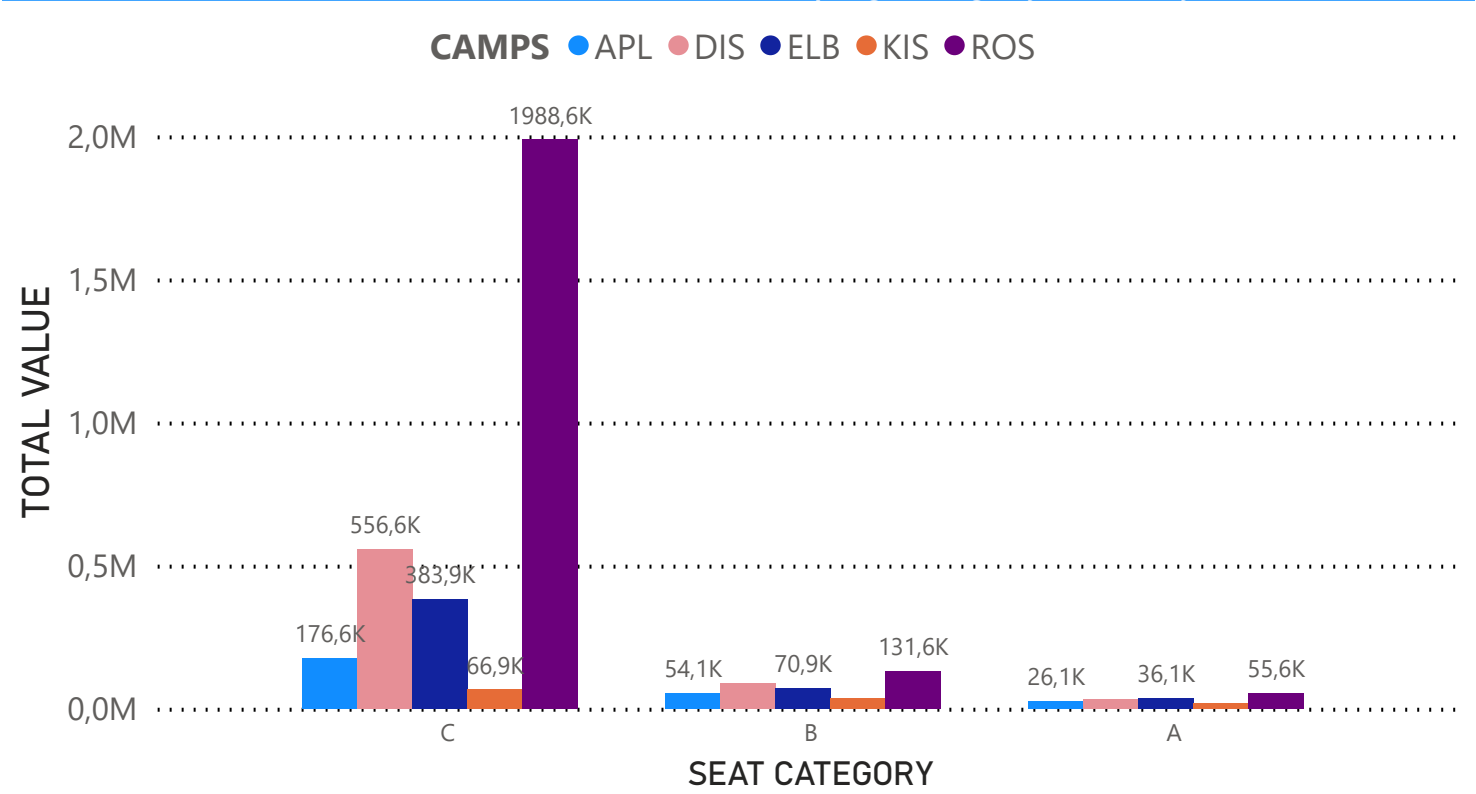
Reservations Value by Year, Camping, and Position Category

Έτος	Camp Name	Seat Category	Sum of Total Cost
1970	Apollonia	A	260,00
1970	Apollonia	B	5.110,00
1970	Dionysus	B	12.900,00
1970	Dionysus	C	46.065,00
1970	Elbianos	A	16.515,00
1970	Kissamos	A	3.565,00
1970	Rosibos	A	2.345,00
1970	Rosibos	B	2.415,00
1970	Rosibos	C	42.925,00
1971	Apollonia	A	4.610,00
Total			151.528.370,00

Top 100 customers



Total value of reservations for each camping category for the year 2000



Renting Trends Summary

Έτος	Apollonia	Dionysus	Elbianos	Kissamos	Rosibos	Total
2016	2376	6137	4695	1122	18138	32468
2007	2479	5971	4592	1152	18249	32443
2011	2453	6095	4593	1139	18147	32427
2018	2323	6012	4775	1070	18223	32403
2013	2370	6121	4556	1162	18169	32378
2010	2451	6026	4661	1062	18165	32365
2017	2325	6086	4628	1063	18253	32355
2014	2360	6058	4589	1132	18197	32336
Total	110444	252905	191862	66307	689589	1311107