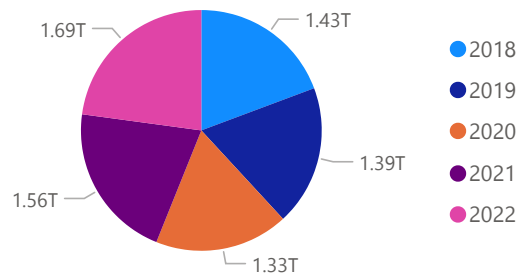


Economic Overview of Australia

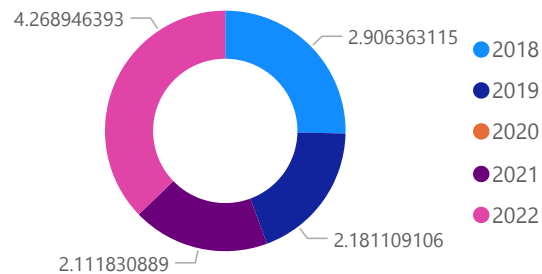
GDP Current (2022)
\$1.69 trillion

GDP (current US\$) by years

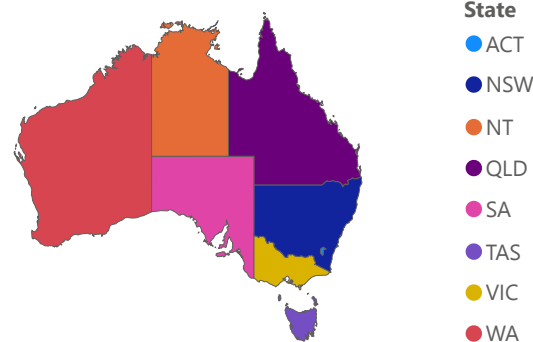


GDP Growth (annual %)
4.3

GDP growth (annual %) by years

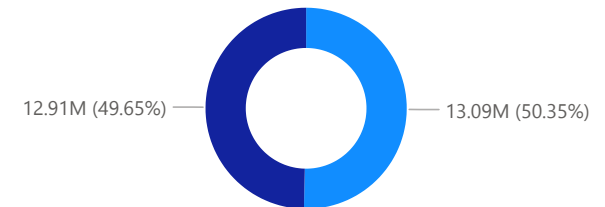


Australia



Population (2022)

Indicator ● Population, female ● Population, male

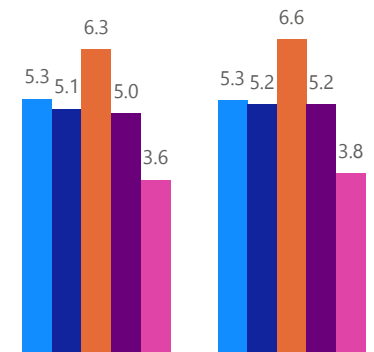


Total Population
26,005,540

Population Growth (annual %)

% Unemployed

● 2018 ● 2019 ● 2020 ● 2021 ● 2022

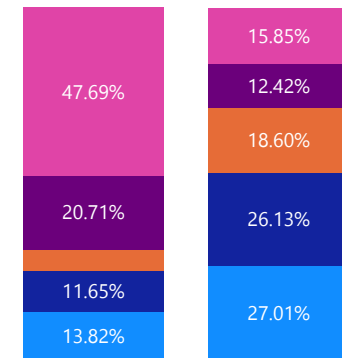


Unemployment, female (% of female labor force) (national estimate)

Unemployment, male (% of male labor force) (national estimate)

Inflation & Personal Remittances

● 2018 ● 2019 ● 2020 ● 2021 ● 2022



Inflation, consumer prices (annual %)

Personal remittances, received (% of GDP)