






HOW TO RETURN YOUR NIKE ORDER:

1. Place the items you're returning inside a box and seal it shut.
2. Cut the return label below along the dotted line.
3. Tape the label to the outside of the box using clear shipping tape. Make sure the shipping information is clearly visible and the label doesn't cover corners or box seams.
4. Drop the box at any UPS location, schedule a UPS pickup or simply hand it to any UPS driver. Please also make note of the below tracking number.

YOUR TRACKING NUMBER: 1Z7V80869029950430

Once your package ships, you can use the tracking number to keep tabs on its progress. You also can check the status of your return anytime in the Nike App or by signing in to your Nike Member profile on Nike.com and going to your Orders page.



<p>KRISTINA IANKOVSKAIA 2316206220 55 SW 9TH ST APT 2904 APO FL 33130</p> <p>SHIP TO: REBOUND DIGITAL 145 S. MOUNT ZION RD. LEBANON IN 46052</p>	<p>4 LBS RS</p> <p>1 OF 1</p>
 <p>IN 462 9-03</p> 	<p>UPS GROUND</p> <p>TRACKING #: 1Z 7V8 086 90 2995 0430</p> 
<p>BILLING: P/P DESC: Return Order #R100005071948 RETURN SERVICE</p>	
<p>Reference No.1: R100005071948</p> <p>XOL 21.03.15 NV45-45.0A 04/2021*</p> 