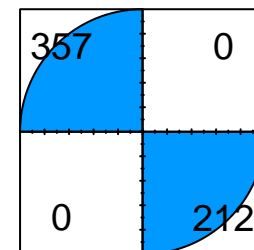
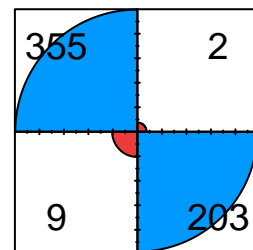
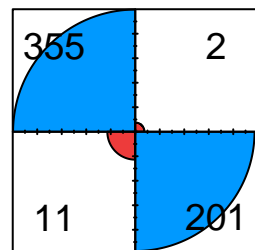
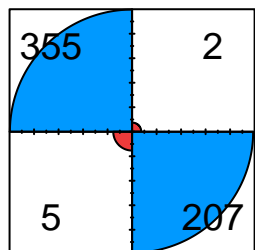
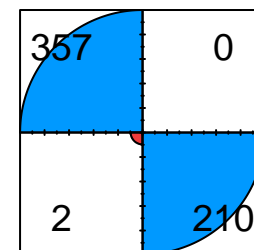
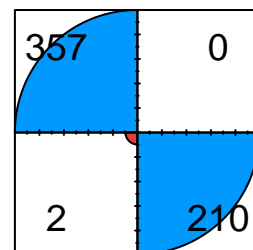
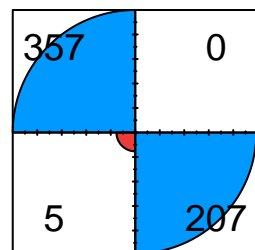
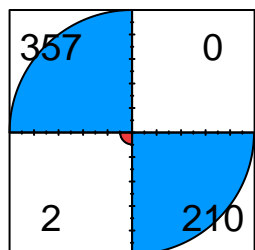


Reg Logística (96.15%)   SVM Linear (97.02%)   KNN 7 (96.67%)   C5.0 (96.66%)



MLP (6,3,12) (98.42%)   MLP (3,18,3) (98.25%)   MLP (9,6) (98.25%)   MLP (15,6,3) (98.25%)



MLP (6,6) (98.25%)   MLP (6,6,9) (98.25%)   MLP (6,12,18) (98.25%)   MLP (3,6,6) (98.07%)

