

Accounts Payable Automation Benchmark Report



Table of content

Summary

Key take-aways

Methodology

Accounts Payable Automation KPIs

Total invoice processing cycle time (Non-PO invoices)

Touchless capture rate (Non-PO invoices)

Automatic routing rate (Non-PO invoices)

Average approval time (Non-PO invoices)

Total invoice processing cycle time (PO invoices)

Touchless capture rate (PO invoices)

Touchless processing rate (PO invoices)

AP Automation Benchmarks at a glance

About Medius

Key take-aways



Great improvement opportunities for AP teams

While nearly all KPI benchmarks show a steady improvement trend there is still a wide gap between the average and best-in-class performers. This is good news for AP teams! This means that there are vast opportunities to optimize processes and introduce more automation. In this report you'll hear directly from some of the best performing companies and learn how they've achieved their outstanding KPI levels.



AI expands automation throughout the AP process

The AP automation benchmarks show that invoices are being processed faster than ever, automated routing gets smarter every single day and the number of invoices that are captured without any human interaction is accelerating. One of the reasons for this is that the reach of artificial intelligence (AI) and machine learning technology in the AP process is growing rapidly. Smart automation tools can extract invoice data correctly, suggest coding, tax groups and approver. More automation means the AP team can focus on the tasks that really need professional attention.



E-invoice mandates accelerate touchless capture

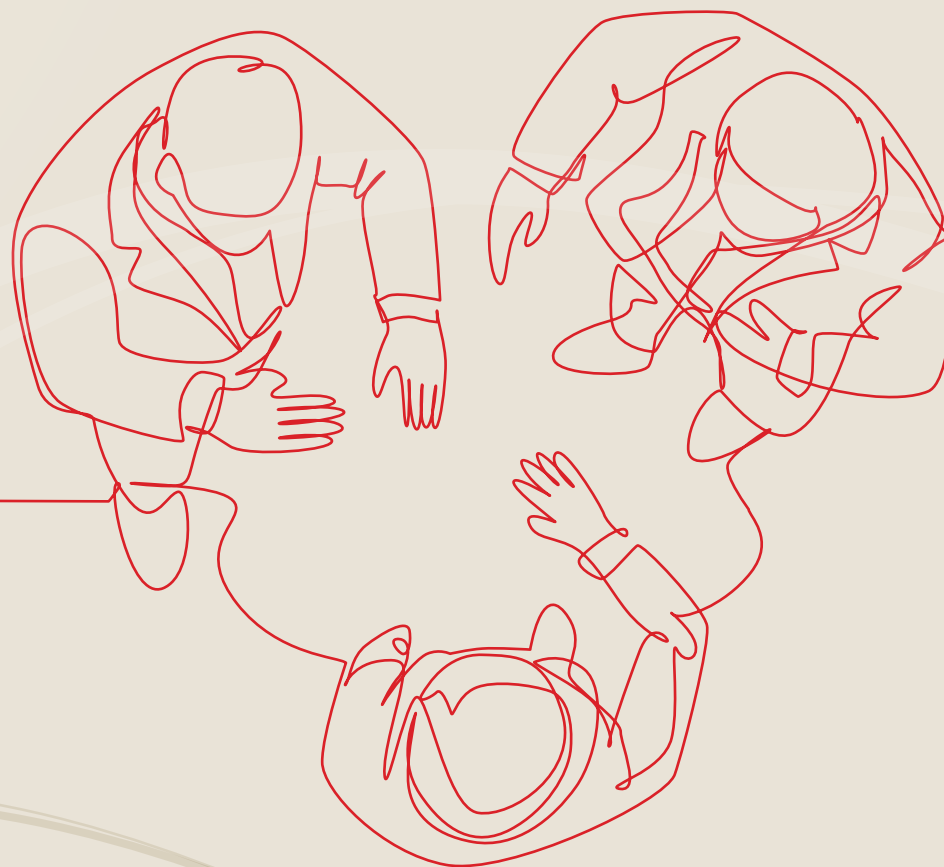
The touchless invoice capture KPI has shown an impressive improvement. As many European countries have now introduced mandates for e-invoices, organizations are forced to move towards a more structured way to receive supplier invoices. Still, enabling e-invoices alone does not mean you have a touchless process. Often you need a layer of smart automation on top to reach the best-in-class levels.

Methodology

The benchmarks presented in this report are based on anonymized and aggregated invoice processing data from the global Medius customer community. The research includes millions of invoices that have been processed through the Medius AP Automation solution by AP teams using the same standardized process.

The Medius customer base includes organizations in all regions of the world, operating in a variety of industries and handling invoice volumes ranging from 10,000 to more than 1 million supplier invoices annually.

The average performance benchmark takes into account all companies in the database whereas the best-in-class benchmark represents an average of the top 10% best performing organizations.



The Accounts Payable Automation KPIs

In this report you'll find benchmarks for the most commonly used AP process KPIs covering both PO invoices and non-PO invoices. The difference between these invoice types lies in the purchase that generated the invoice. When a purchase requisition is in place, the purchase will be triggered by a pre-approved purchase order (PO) that is sent to the supplier. In the case of purchases made outside the regulated purchase process, a non-PO invoice, also called expense invoice, will be sent from the supplier.

The KPI metrics used to measure process efficiency will differ slightly depending on the invoice type. For both types, the KPIs will help monitor how fast invoices are processed and where manual tasks are slowing you down.

For each KPI we've included a clear definition of the metric, the average and best-in-class benchmarks, as well as tips for AP organizations who wish to improve the KPI performance.

Learn more about the accounts payable process on medius.com



Total invoice processing cycle time (Non-PO invoices)

The KPI explained

Definition

The number of days it takes from when a non-PO invoice is entered in the AP system for data capture until it is completely approved and ready for payment.



LOWER IS BETTER

Medius Benchmarks

7.4
DAYS

AVERAGE

2.1
DAYS

BEST-IN-CLASS



Trend

The average processing time for non-PO invoices has been stable at around 7 days while the best-in-class performers dipped marginally by less than a decimal point. These relatively unchanged results indicate that AP teams who put an effort into continuously optimizing the invoice through payment process can achieve fantastic results.

Total invoice processing cycle time (Non-PO invoices)

The story behind the numbers

Top tips: How to improve

- ✓ Automate the data capture process and work with suppliers to send e-invoices.
- ✓ Implement automated routing and coding, work with your AP automation solution provider to ensure the configuration is optimized for your organization's structure.
- ✓ Offer approvers easy ways to review and approve invoices wherever they are – via mobile devices and email.

Business benefits



Save time:

Free up time in AP for more business-critical tasks.



Do more with less:

Support business growth by handling larger volumes of invoices and suppliers without adding AP resources.



Improve cash flow:

Free up working capital and/or leverage early pay discounts.



Lower supplier risk:

Minimize supply chain risk and keep supplier relationships healthy by paying invoices on time.

Success story

As a luxury brand selling fashion, beauty and home products sourced from distinguished sources around the world, Liberty London had invoices coming in across multiple locations. And with a completely manual process, that meant invoices were frequently delayed or lost altogether. Medius reduced manual intervention and improved visibility across one end-to-end process, and provided hands-on guidance for continuous improvements.

LIBERTY.



We struggled a little with the bigger picture thinking and that was something Medius helped us discover. The results - we initially achieved a 79% touchless rate which was great and a cycle time of less than five days - previously we were looking at two weeks to get anything approved.

Touchless capture rate (Non-PO invoices)

The KPI explained

Definition

The percentage of invoices where invoice data is extracted and captured fully automatically by a system without any user interaction whatsoever.*

HIGHER IS BETTER



**Touchless capture is manually enabled per supplier in the invoice capture solution. Hence touchless capture will be lower when onboarding new suppliers. Once a number of invoices has run through the system, it will learn the data structure and build a confidence level high enough to turn on touchless capture. E-invoices (EDI and similar) will increase the touchless capture rate significantly.*

Medius Benchmarks

76.6%

AVERAGE

100%

BEST-IN-CLASS 

Trend

The average touchless capture rate has increased by several percentage points over the last 12 months, while the best-in-class has finally reached 100%. The increasing adoption of e-invoices in combination with advanced invoice capture tools leveraging AI and machine learning technologies have accelerated this development.

Touchless capture rate (Non-PO invoices)

The story behind the numbers

Top tips: How to improve

- ✓ Work with suppliers to drive high level of e-invoices, all digital formats will help drive accuracy in the capture process.
- ✓ Analyze your process data/analytics and review capture rate per data field to identify bottlenecks. Then work with your suppliers to improve invoice data compliance.
- ✓ Implement an intelligent capture solution leveraging machine learning technology that continuously learns how to interpret data and thus automatically improves touchless capture over time.

Business benefits



Save time:

Free up time in AP for more business-critical tasks.



Do more with less:

Support business growth by handling larger volumes of invoices and suppliers without adding AP resources.



Risk mitigation:

Eliminate the risk of manual data entry errors and apply system control functions to identify potential fraudulent invoices.

Success story

By transitioning from a manual system to one that's fully automated, Puma now has complete visibility to track the invoice process from capture to archive. Staff can see exactly how long the process takes, identify where bottlenecks occur, and remedy the situation. Not only have they eliminated wasteful paper, but faster payments mean better vendor relationships.



We started as fully manual processing data entry, paper pushing and now we don't have any paper so we're seamlessly capturing things, automating and stepping into the future with Medius.

Vanessa Gomez, AP Manager

Automatic routing rate (Non-PO invoices)

The KPI explained

Definition

The percentage of non-PO invoices that are automatically routed to the correct approver within the organization without any user intervention.

HIGHER IS BETTER



Medius Benchmarks

65.7%

AVERAGE

99.3%

BEST-IN-CLASS 

Trend

The average benchmark for automation has steadily increased, while the best-in-class metric has remained somewhat stable above 99%. Yet, the gap between the average and best-in-class performers is relatively large, indicating that there is an opportunity for many companies to improve configurations of their AP solution and aim for those top automation levels.

Automatic routing rate (Non-PO invoices)

The story behind the numbers

Top tips: How to improve

- ✓ Configure your AP automation solution with business logic and rules to enable automatic routing of invoices according to your organization's approval hierarchy.
- ✓ Work with your suppliers to ensure they understand your required invoice fields and formats.
- ✓ Analyze invoice process data to research where automatic routing fails and identify needs for further configurations or supplier invoice compliance issues.
- ✓ Implement an intelligent solution that can learn the right approver based on previous user inputs.

Business benefits



Save time:

Free up time in AP for more business-critical tasks.



Do more with less:

Support business growth by handling larger volumes of invoices and suppliers without adding AP resources.



Risk mitigation:

Ensure supplier invoices are reviewed and approved by the appropriate staff according to the organization's approval hierarchy.

Success story

Medius connected the company's four administration hubs, providing faster access to information about supplier payments. Automated 2-way and 3-way matching relieved staff of a previously complex and time consuming process. With a 42% touchless capture rate, the company saved nearly 300 hours in the first four months alone.



FURST-MCNESS COMPANY



Medius allowed us to reallocate three staff members to more productive tasks. It's a better use of their energy and creativity, so everyone benefits.

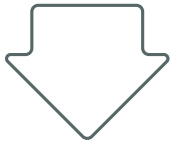
Joel Flemming, VP of Information Technology

Average approval time (Non-PO invoices)

The KPI explained

Definition

The average time (in days) that it takes an Approver of a non-PO invoice to approve the invoice, typically the person who bought the product or service, and/or the budget owner, reviews the invoice content and coding to ensure all details are correct.



LOWER IS BETTER

Medius Benchmarks

**3.3
DAYS**

AVERAGE

**1
DAY**

BEST-IN-CLASS 

Trend

The average performance remain unchanged over the last 12 months, while the best-in-class rose slightly by half of a percentage point, though still at an impressively fast time. The pandemic lockdown period drove adoption of digital invoice approvals. Now we see the results of companies not just digitizing but optimizing automation of invoice approvals.

Average approval time (Non-PO invoices)

The story behind the numbers

Top tips: How to improve

- ✓ Offer approvers easy, convenient ways to review and approve the invoices via mobile devices and through a single click in an email.
- ✓ Ensure invoices are pre-coded when they hit the approver's inbox, leveraging AI-powered technology that automatically applies coding based on historical data.
- ✓ Analyze invoice process data to understand which specific invoices or approvers cause lengthy approval times and work with them to find ways to speed up the process.

Business benefits



Save time:

Free up time for approvers throughout the organization that can be used for more business-critical tasks.



Improve cash flow:

Free up working capital and/or leverage early pay discounts and avoid late payment fees.



Risk mitigation:

Minimize supply chain risk and keep supplier relationships healthy by paying invoices on time.

Success story

As Viking Line continued to grow, its on-premise AP software needed to be upgraded with a cloud-based solution that offered modern features and scalable functionality. Medius AP Automation replaced Viking Line's manual workflows with a fully automated system, allowing staff to work remotely and process invoices faster and more efficiently. As a result, late payments and penalties have been virtually eliminated.

VIKING LINE



Staff is completely satisfied with Medius. For approvers, especially workflows, are much more efficient and less prone to errors.

Jan Lindholm, Head of Development, Finance

Total invoice processing cycle time (PO invoices)

The KPI explained

Definition

The number of days it takes from when a PO invoice is entered in the AP system for data capture until it is completely approved and ready for payment.



LOWER IS BETTER

Medius Benchmarks

5.1
DAYS

AVERAGE

1.4
DAYS

BEST-IN-CLASS



Trend

The average processing cycle time for PO-based invoices decreased over the last 12 months, showing that invoices which can be matched to purchase orders, goods receipts and/or contracts can move quickly through the AP process. However, the best-in-class cycle time increased by a half of a day, which is something to watch in the year ahead.

Total invoice processing cycle time (PO invoices)

The story behind the numbers

Top tips: How to improve

- ✓ Automate the data capture process and work with suppliers to send e-invoices.
- ✓ Leverage reporting in your AP solution to identify why deviations occur during invoice matching and take appropriate action.
- ✓ Offer buyers easy ways to review and approve deviating invoice items – via mobile devices and email.

Business benefits



Save time:

Free up time in AP for more business-critical tasks.



Do more with less:

Support business growth by handling larger volumes of invoices and suppliers without adding AP resources.



Improve cash flow:

Free up working capital and/or leverage early pay discounts.



Lower supplier risk:

Minimize supply chain risk and keep supplier relationships healthy by paying invoices on time.

Success story

A highly manual process had NIC Global employees routing invoices by hand and email, leading to a frustrating process and delayed payments. By replacing this broken system with Medius AP Automation, they have improved overall speed and efficiency, implemented an approval hierarchy to logically route invoices and now have no trouble capturing early payment discounts.

NIC Global
Manufacturing Solutions



Before, it felt like we were missing something, but Medius gives us peace of mind. We feel confident that we're handling all invoices in a timely manner.

Jason Mayfield, Director of Accounting, NIC Global

Touchless capture rate (PO invoices)

The KPI explained

Definition

The percentage of invoices where invoice data is extracted and captured fully automatically by a system without any user interaction whatsoever.*

HIGHER IS BETTER



**Touchless capture is manually enabled per supplier in the invoice capture solution. Hence touchless capture will be lower when onboarding new suppliers. Once a number of invoices has run through the system, it will learn the data structure and build a confidence level high enough to turn on touchless capture. E-invoices (EDI and similar) will increase the touchless capture rate significantly.*

Medius Benchmarks

77%

AVERAGE

100%

BEST-IN-CLASS 

Trend

The average touchless capture rate made a significant jump to its current rate, and best-in-class has finally reached an even 100%, after hovering a few decimals short for the past few years. The increasing adoption of e-invoices in combination with advanced invoice capture tools leveraging AI and machine learning technologies have accelerated this development.

Touchless capture rate (PO invoices)

The story behind the numbers

Top tips: How to improve

- ✓ Work with suppliers to drive high level of e-invoices, all digital formats will help drive accuracy in the capture process.
- ✓ Analyze your process data/analytics and review capture rate per data field to identify bottlenecks. Then work with your suppliers to improve invoice data compliance.
- ✓ Implement an intelligent capture solution leveraging machine learning technology that continuously learns how to interpret data and thus automatically improves touchless capture over time.

Business benefits



Save time:

Free up time in AP for more business-critical tasks.



Do more with less:

Support business growth by handling larger volumes of invoices and suppliers without adding AP resources.



Risk mitigation:

Eliminate the risk of manual data entry errors and apply system control functions to identify potential fraudulent invoices.

Success story

Global spare parts specialist TVH has appointed dedicated AP resources to actively identify suppliers where touchless capture can be turned on, allowing the AP system to automatically extract the invoice data without human intervention. The Medius solution makes this process easy by indicating when all invoice fields have been captured correctly and providing a confidence percentage level for automated capture.



Usually we only need to run three invoices from a new supplier for the system to learn the data format and indicate a high enough confidence level that we can turn on automatic touchless capture.

Renate Mortier, Finance & Support Manager

Touchless processing rate (PO invoices)

The KPI explained

Definition

The percentage of PO invoices that are automatically processed, matched to supporting data and approved for payment by the AP system without any user intervention whatsoever.

HIGHER IS BETTER



Medius Benchmarks

68.9%

AVERAGE

96.3%

BEST-IN-CLASS 

Trend

The average touchless processing rate made some significant improvements in the last 12 months, as did the best-in-class rates. However, average performers still have a way to go to reach the highest levels of touchless processing with extensive opportunities to improve. It's important to note that large volumes of new organizations that implement AP automation for the first time might have a negative effect on the average metric in the short term. The reason is that it usually takes some time for these AP teams to configure the solution to optimize automatic matching and work with suppliers to ensure invoice data compliance.

Touchless processing rate (PO invoices)

The story behind the numbers

Top tips: How to improve

- ✓ Identify which invoices fail to automatically connect to purchase orders, then work with those suppliers to fix invoice data errors.
- ✓ Continuously monitor price deviations and put processes in place to update price lists in internal systems (ERP and procurement solution) as well as with suppliers.
- ✓ Configure your AP automation solution with tolerance levels to automatically approve certain levels or types of deviations, such as freight and administrative fees.

Business benefits



Save time:

Free up time in AP for more business-critical tasks.



Do more with less:

Support business growth by handling larger volumes of invoices and suppliers without adding AP resources.



Increase control:

Eliminate the risk of manual errors and apply system control functions to identify incorrect invoice data.



Improve cash flow:

Free up working capital and/or leverage early pay discounts.

Success story


Prior to automation, invoices were received on paper or email, distributed for approval, and stored in binders. With the majority of Møbelringen's invoices requiring two-way matching, this manual process was extremely time consuming. Medius AP Automation now captures invoices in a centralized, digital system where data is synchronized and matching is automated.



Before Medius we had reached 52% touchless processing. By working with our dedicated advisor and ongoing process optimizations, we now hit well over 80% touchless!

Gisle Weberg, Accounting Manager

AP Automation Benchmarks at a glance

KPI		AVERAGE	BEST-IN-CLASS 
Non-PO invoices	Total invoice processing cycle time	7.36 days	2.05 days
	Touchless capture rate	76.6%	100.0%
	Automatic routing rate	65.69%	99.48%
	Average approval time	3.26 days	0.97 days
PO invoices	Total invoice processing cycle time	5.12 days	1.37 days
	Touchless capture rate	77.0%	100.0%
	Touchless processing rate	68.86%	96.29%

About **Medius**

Medius links invoice capture, processing and payment to replace the worry and wondering of managing AP with calm and confidence. Medius goes far beyond basic automation by using artificial intelligence to do most of the work – so invoices get confirmed, coded and paid; AP teams get to go home and rest easy; and businesses can trust their budgets and forecasts. Medius has more than 4,000 customers across 102 countries and processes \$180 billion in annual spend through its system.

Visit medius.com to learn more.



www.mediust.com

© Copyright 2025 Medius. All rights reserved.

The information contained in this document is general in nature and provided as reference material only.

This document is furnished as is without warranty of any kind. Specifications are subject to change without notice.