

sal

Autogenerated data summary from dataMaid

2022-04-01 17:59:02

# Data report overview

The dataset examined has the following dimensions:

Feature	Result
Number of observations	397
Number of variables	6

## Checks performed

The following variable checks were performed, depending on the data type of each variable:

	character	factor	labelled	haven labelled	numeric	integer	logical	Date
Identify miscoded missing values	×	×	×	×	×	×		×
Identify prefixed and suffixed whitespace	×	×	×	×				
Identify levels with < 6 obs.	×	×	×	×				
Identify case issues	×	×	×	×				
Identify misclassified numeric or integer variables	×	×	×	×				
Identify outliers					×	×		×

Please note that all numerical values in the following have been rounded to 2 decimals.

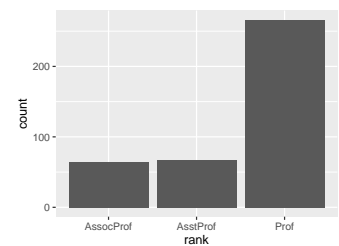
# Summary table

	Variable class	# unique values	Missing observations	Any problems?
rank	character	3	0.00 %	
discipline	character	2	0.00 %	
yrs.since.phd	integer	53	0.00 %	
yrs.service	integer	52	0.00 %	
sex	character	2	0.00 %	
salary	integer	371	0.00 %	×

# Variable list

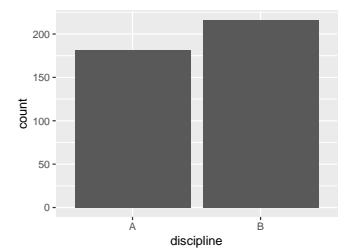
## rank

Feature	Result
Variable type	character
Number of missing obs.	0 (0 %)
Number of unique values	3
Mode	"Prof"



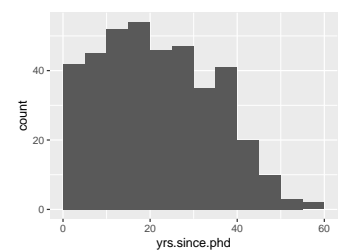
## discipline

Feature	Result
Variable type	character
Number of missing obs.	0 (0 %)
Number of unique values	2
Mode	"B"



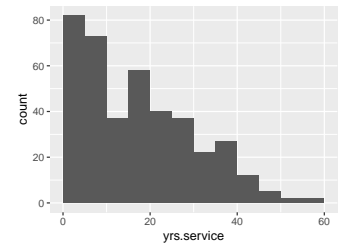
## yrs.since.phd

Feature	Result
Variable type	integer
Number of missing obs.	0 (0 %)
Number of unique values	53
Median	21
1st and 3rd quartiles	12; 32
Min. and max.	1; 56



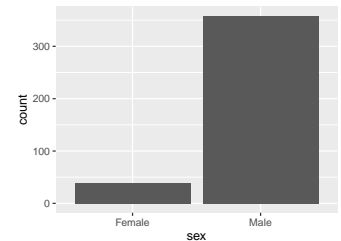
## yrs.service

Feature	Result
Variable type	integer
Number of missing obs.	0 (0 %)
Number of unique values	52
Median	16
1st and 3rd quartiles	7; 27
Min. and max.	0; 60



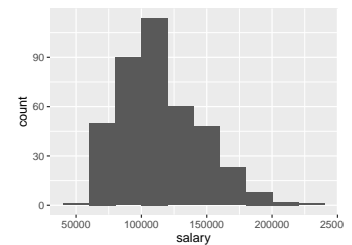
## sex

Feature	Result
Variable type	character
Number of missing obs.	0 (0 %)
Number of unique values	2
Mode	"Male"



## salary

Feature	Result
Variable type	integer
Number of missing obs.	0 (0 %)
Number of unique values	371
Median	107300
1st and 3rd quartiles	91000; 134185
Min. and max.	57800; 231545



- Note that the following possible outlier values were detected: "57800", "62884", "63100", "63900".

### Report generation information:

- Created by: Miguel Portela (username: exu0o9).
- Report creation time: sex abr 01 2022 17:59:02
- Report was run from directory: C:/Users/exu0o9/Documents/GitHub/R\_Training/EDA
- dataMaid v1.4.1 [Pkg: 2021-10-08 from CRAN (R 4.1.3)]
- R version 4.1.3 (2022-03-10).
- Platform: x86\_64-w64-mingw32/x64 (64-bit)(Windows 10 x64 (build 18363)).
- Function call: makeDataReport(data = sal)