



Sales Report



118,73 Mi

Total de Vendas

1,13 Mi

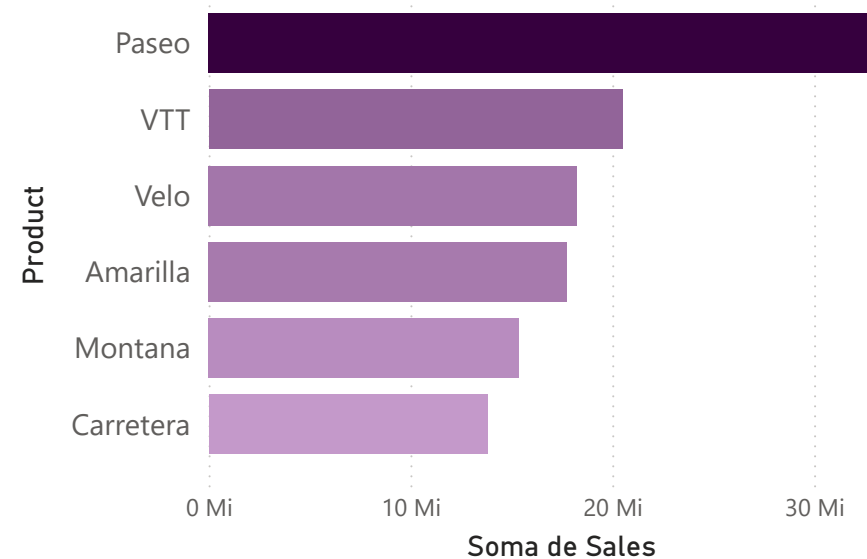
Unidades Vendidas

Visão Segmento

Visão Produto

Sales x Produto

Soma de Sales 13,82 Mi 33,01 Mi



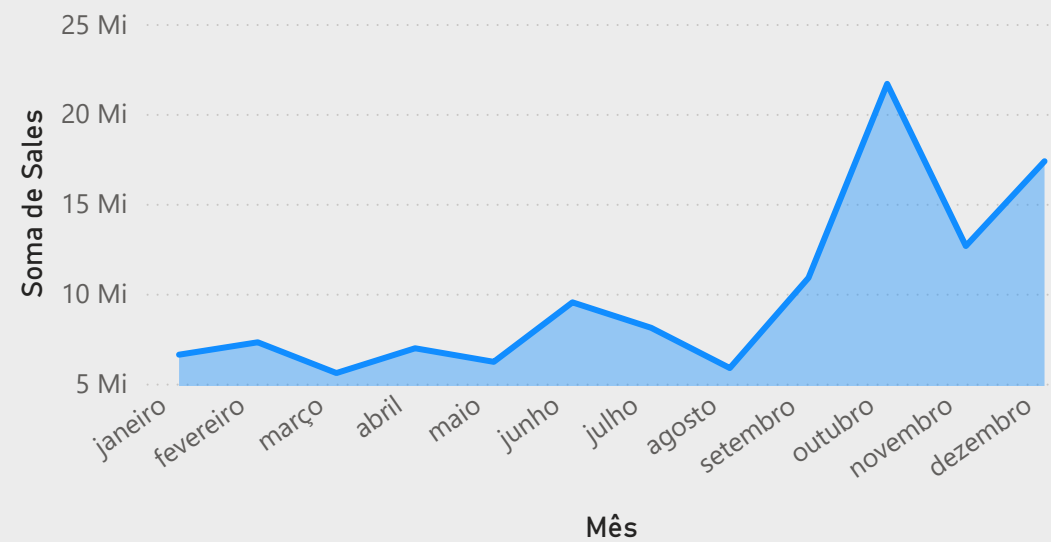
Selecione a data

01/09/2013

01/12/2014



Vendas por Período



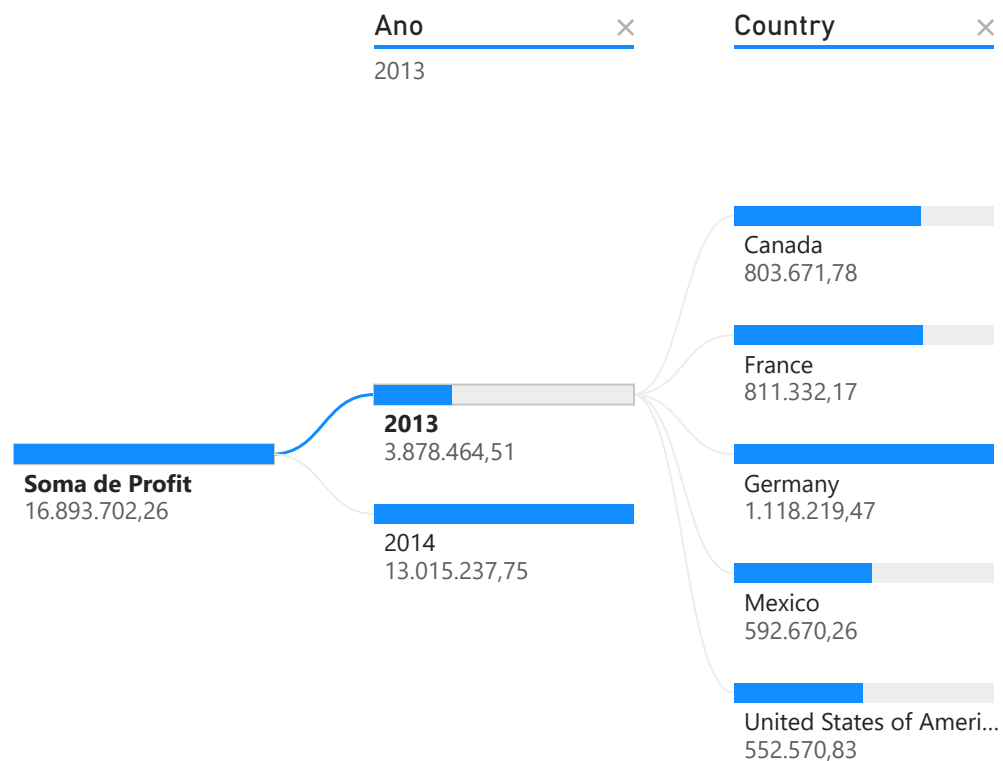
Trimestre	2013	2014	Total
⊕ Trim 1		19.492.152,94	19.492.152,94
⊕ Trim 2		22.693.879,95	22.693.879,95
⊕ Trim 3	4.484.000,03	20.366.239,84	24.850.239,87
⊕ Trim 4	21.931.255,48	29.758.822,02	51.690.077,50
Total	26.415.255,51	92.311.094,75	118.726.350,26



Report de Lucro Detalhado

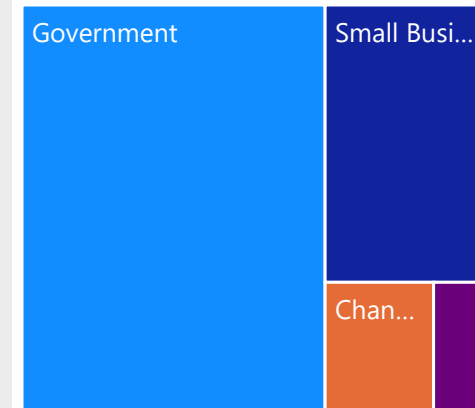
2013

2014



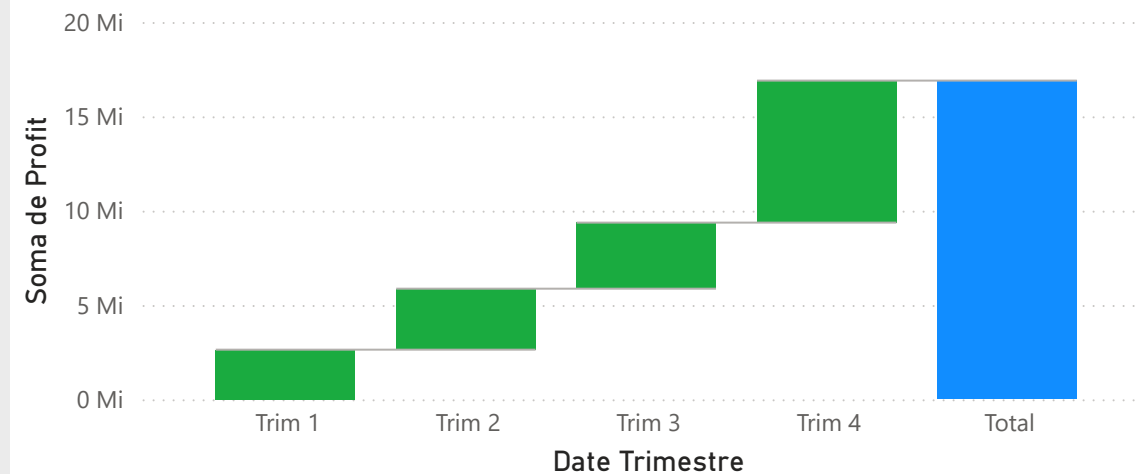
Para ver este visual personalizado, adicione-o a este relatório primeiro:
RadarChart1446119667547 [Ver detalhes](#)

Soma de Profit por Segment



Soma de Profit por Trimestre

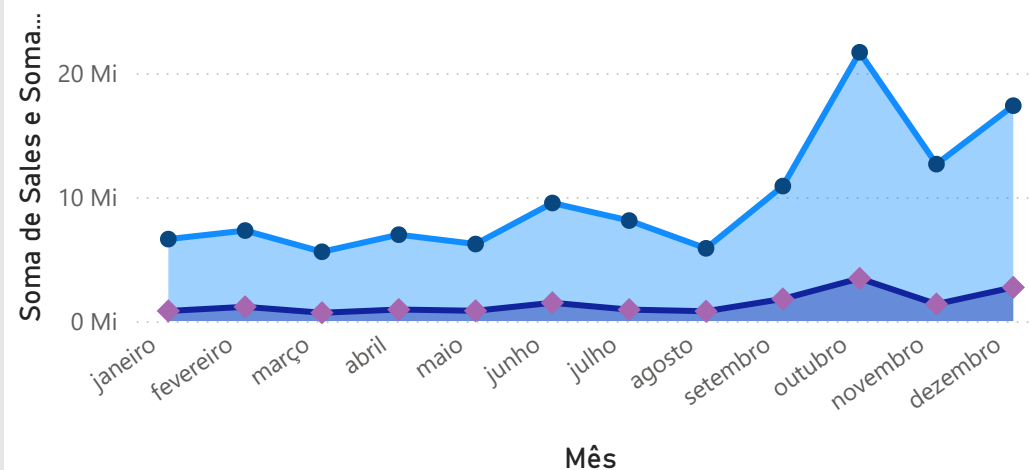
● Aumentar ● Diminuir ● Total



Report de Vendas Detalhado

Vendas por Período

● Soma de Sales ◆ Soma de Profit



Trimestre	2013	2014	Total
Trim 4	3.114.861,48	4.412.352,02	7.527.213,50
Trim 3	763.603,03	2.738.064,34	3.501.667,37
Trim 2		3.232.378,45	3.232.378,45
Trim 1		2.632.442,94	2.632.442,94
Total	3.878.464,51	13.015.237,75	16.893.702,26

Vendas e Gross x Período

● Soma de Sales ● Soma de Gross Sales

