



# Formação Power BI Analyst

Desafio de Projeto - DIO

Versão 1.0

Gabrielli Vieira

## Sales Report

Informe uma data:

01/09/2013

30/11/2014



Total de Vendas

106,73 Mi

Unidades Vendidas

1,02 Mi

Total de Descontos

8,70 Mi

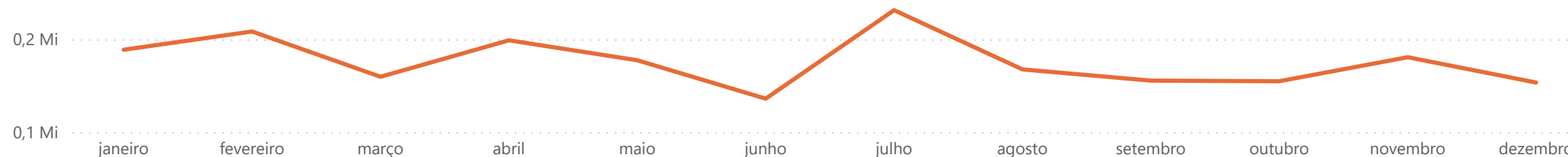
Media dos preços

118,43

Total de Boas Vendas

91,86 Mi

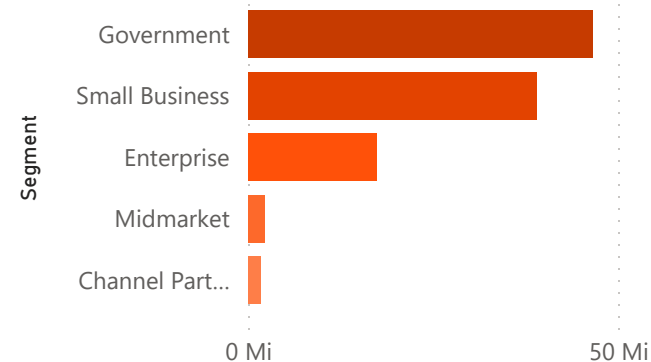
### Média de Sales por Mês



### Vendas por Segmento

Bar Chart

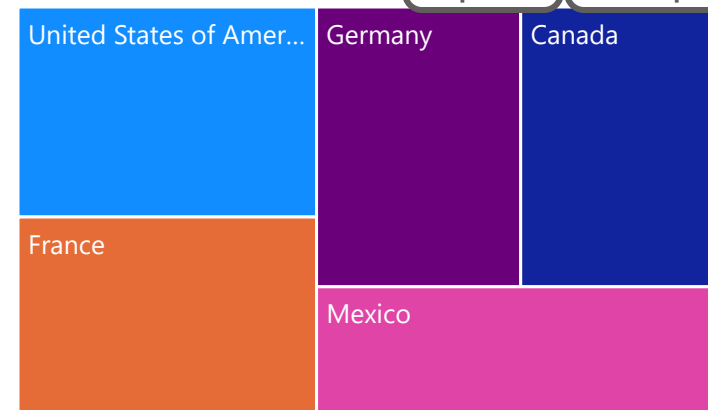
Pie Chart



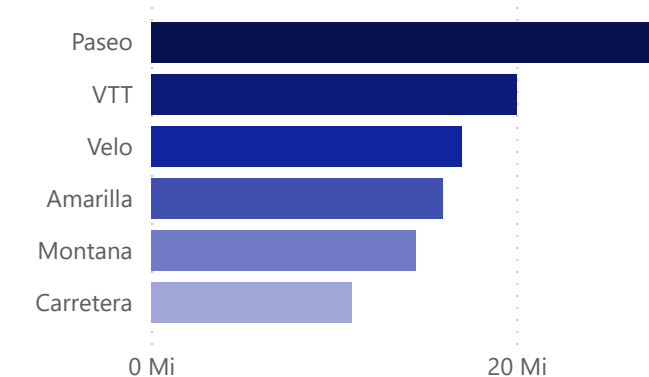
### Venda por Pais

Map Chart

Tremap...



### Vendas por Produto





# Formação Power BI Analyst

Desafio de Projeto - DIO

Versão 1.0

Gabrielli Vieira

## Report de Lucro

2013

2014

Ano

Country

2014

**Soma de Profit**  
13.015.237,75

**2014**

13.015.237,75

Canada  
2.725.557,11

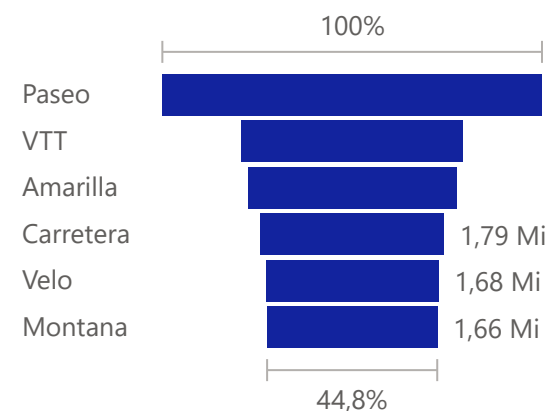
France  
2.969.688,61

Germany  
2.562.169,35


Mexico  
2.314.852,85

United States of Ameri..  
2.442.969,84

### Lucro por Produto



### Lucro por Segmento



### Lucro por Trimestre

● Aumentar ● Diminuir ● Total

