



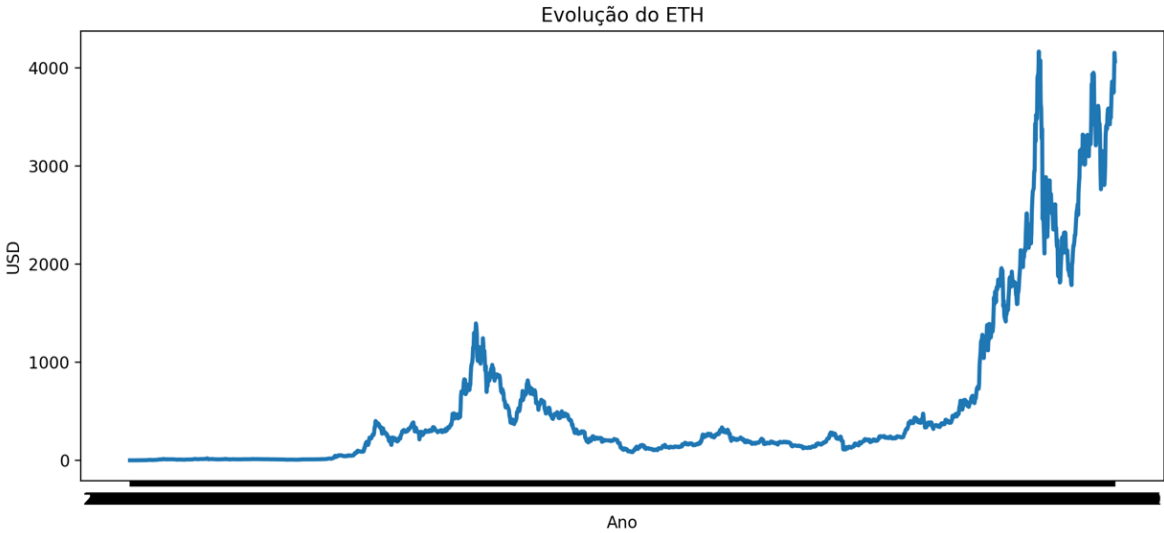
Análise de Criptomoedas

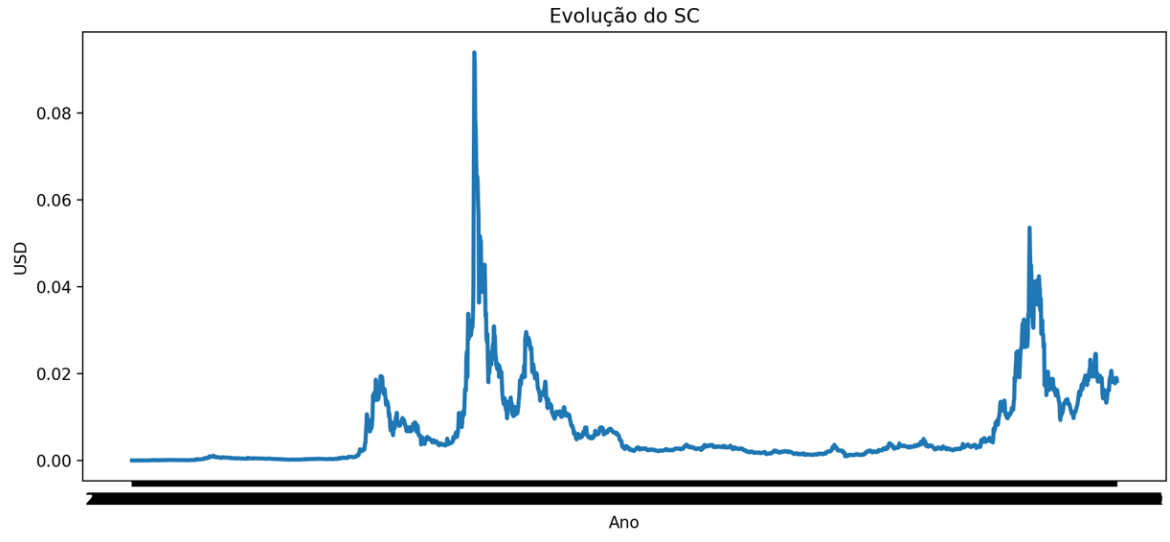
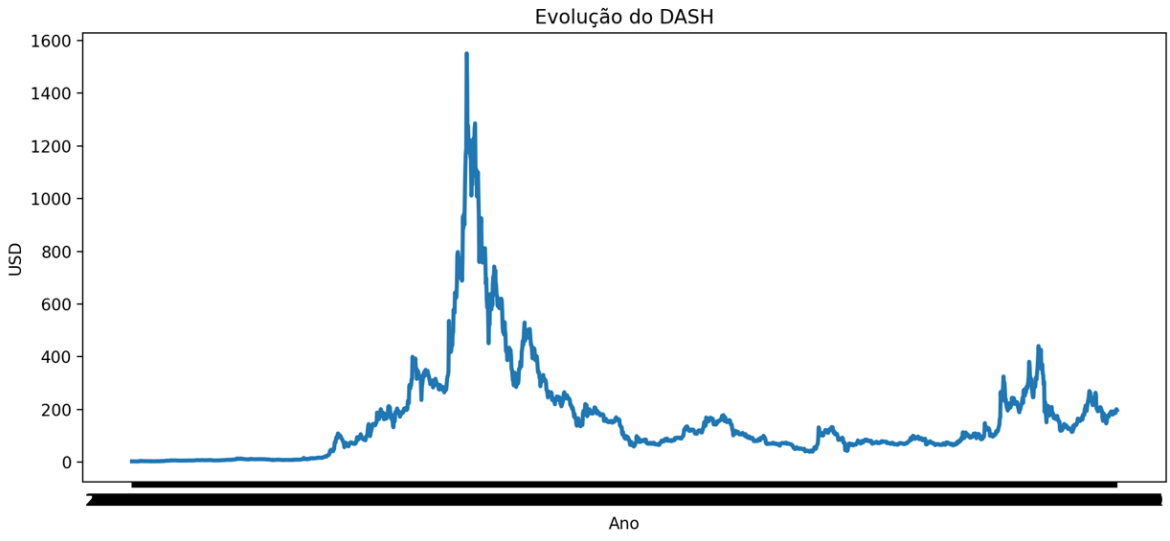
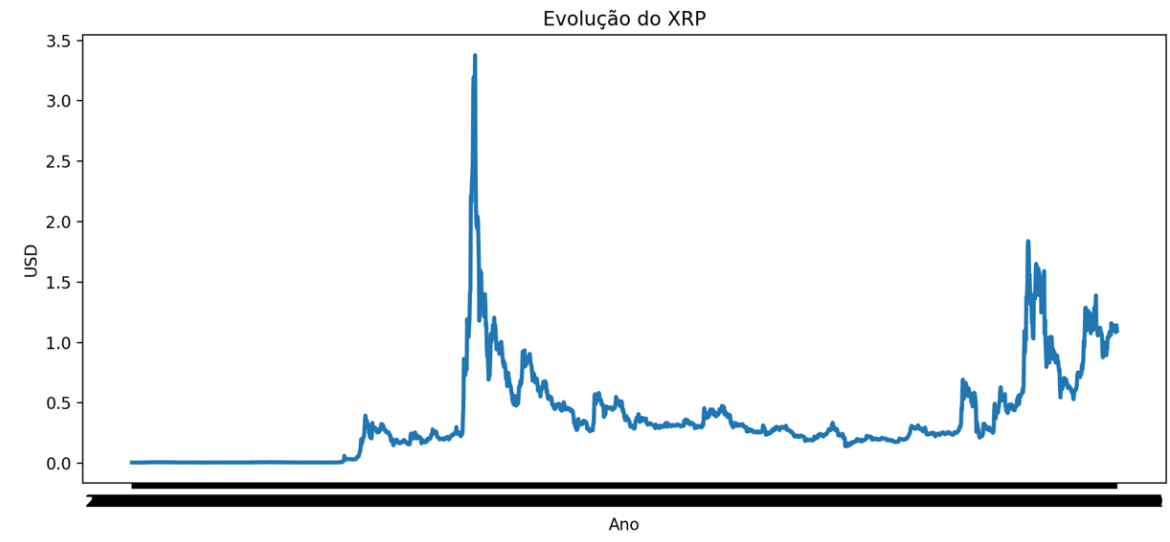
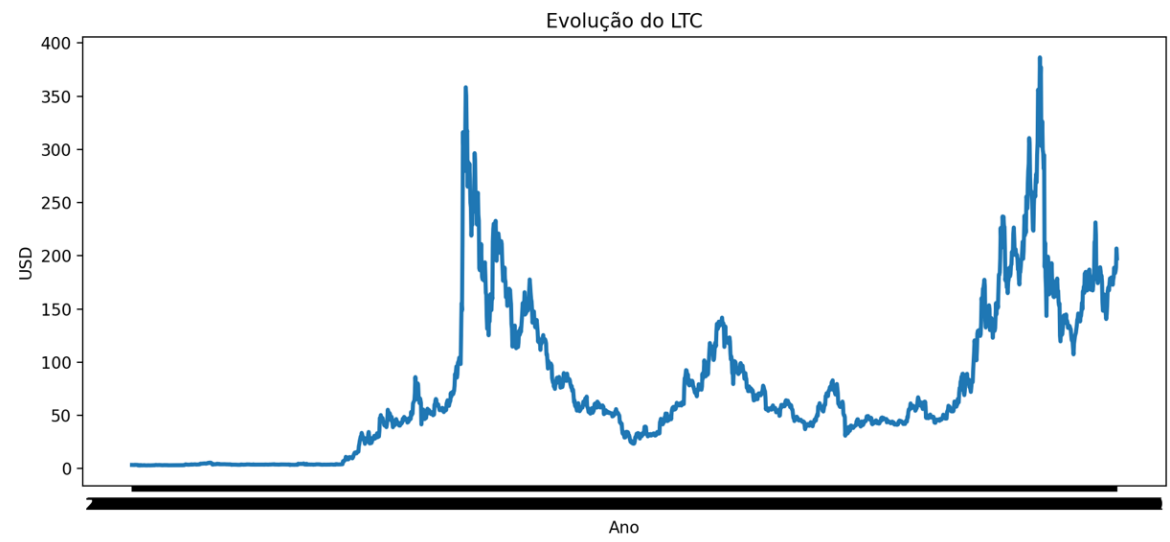
Lista de tickers

BTC × ETH × LTC × XRP × DASH × SC ×

Histórico de preços em Dólar

	Date	BTC	ETH	LTC	XRP	DASH	SC
0	2016-01-01	434.3340	0.9480	3.5090	0.0060	3.3770	0.0000
1	2016-01-02	433.4380	0.9371	3.5022	0.0061	3.2802	0.0000
2	2016-01-03	430.0110	0.9719	3.4831	0.0060	3.2401	NaN
3	2016-01-04	433.0910	0.9545	3.4954	0.0060	3.3190	0.0000
4	2016-01-05	431.9600	0.9502	3.4697	0.0060	3.3258	0.0000
5	2016-01-06	429.1050	0.9509	3.4536	0.0060	3.3777	0.0000
6	2016-01-07	458.0480	0.9420	3.6041	0.0060	3.3818	0.0000
7	2016-01-08	453.2300	0.9868	3.5689	0.0059	3.3050	0.0000
8	2016-01-09	447.6110	0.9868	3.5606	0.0060	3.1793	0.0000
9	2016-01-10	447.9910	0.9992	3.5367	0.0060	3.2947	0.0000
10	2016-01-11	448.4280	1.0616	3.5566	0.0059	3.1495	0.0000





Variação Diária

	BTC	ETH	LTC	XRP	DASH	SC
0	NaN	NaN	NaN	NaN	NaN	NaN
1	-0.0021	-0.0115	-0.0019	0.0185	-0.0287	0
2	-0.0079	0.0371	-0.0055	-0.0079	-0.0122	0
3	0.0072	-0.0179	0.0035	-0.0098	0.0243	-0.2273
4	-0.0026	-0.0045	-0.0074	0.0144	0.0020	0
5	-0.0066	0.0007	-0.0046	-0.0068	0.0156	0

6	0.0674	-0.0093	0.0436	0.0060	0.0012	0.0588
7	-0.0105	0.0475	-0.0098	-0.0176	-0.0227	0
8	-0.0124	0.0000	-0.0023	0.0083	-0.0380	0.2222
9	0.0008	0.0126	-0.0067	-0.0043	0.0363	0.2273
10	0.0010	0.0624	0.0056	-0.0102	-0.0441	0



Made with [Streamlit](#)