

PIZZA SALES REPORT

JAN - DEC

pizza_category

All

01-01-2015

31-12-2015

Total Price with Target 150K

193.69K ✓
(+29.13%)

Total Revenue

817.86K

Avg order value

38.31

Total pizzas Sold

50K

Total Order

21K

Avg pizzas per order

2.32

Top 5 Revenue by pizza name

The Thai Ch... 43.43K

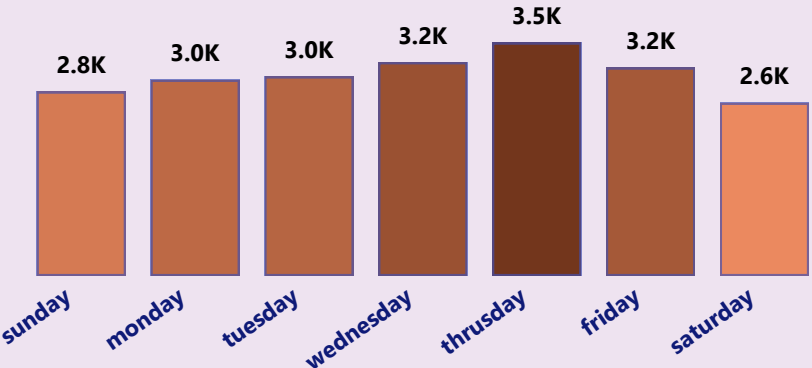
The Barbec... 42.77K

The Califor... 41.41K

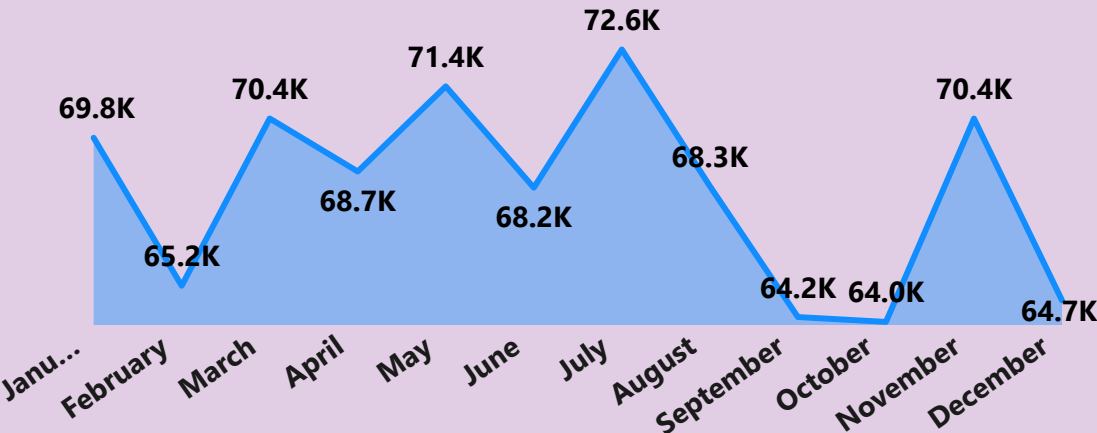
The Classic ... 38.18K

The Spicy It... 34.83K

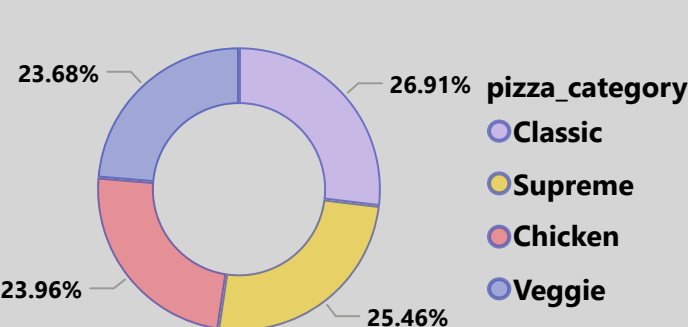
Daily Trend for Total Orders



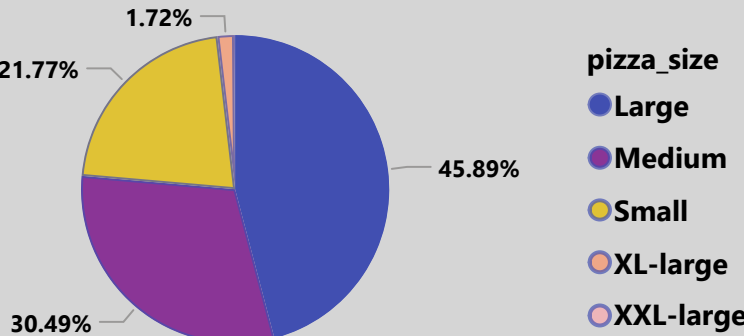
Total Revenue by Month



Total Revenue by Pizza Category



Percentage Revenue by Pizza Size



Total Pizzas sold by pizza Category

