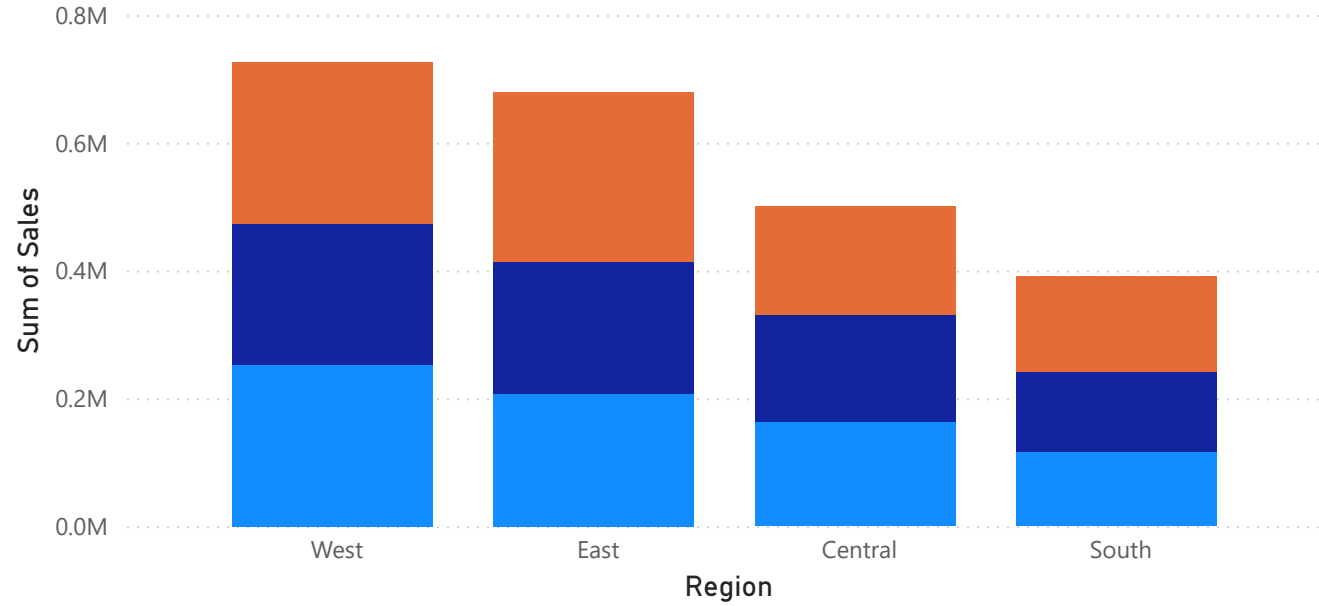
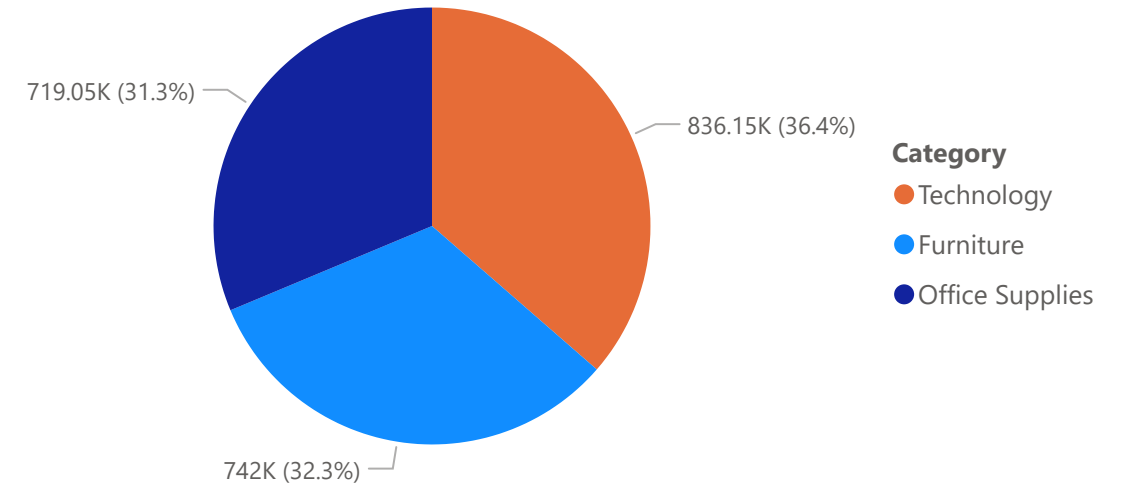


Sum of Sales and Sum of Profit by Region and Category

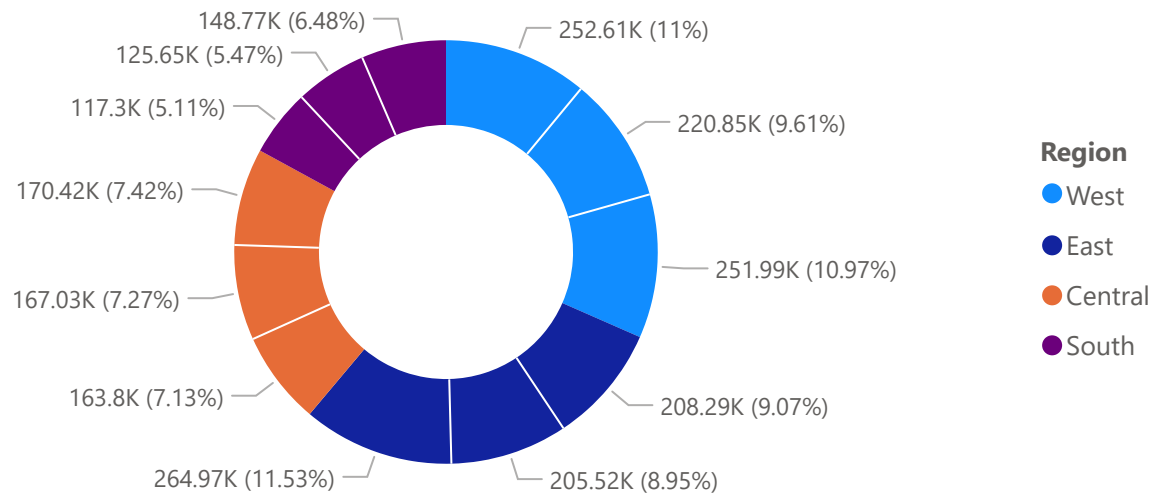
Category ● Furniture ● Office Supplies ● Technology



Sum of Sales, Sum of Quantity, Sum of Profit and First City by Category

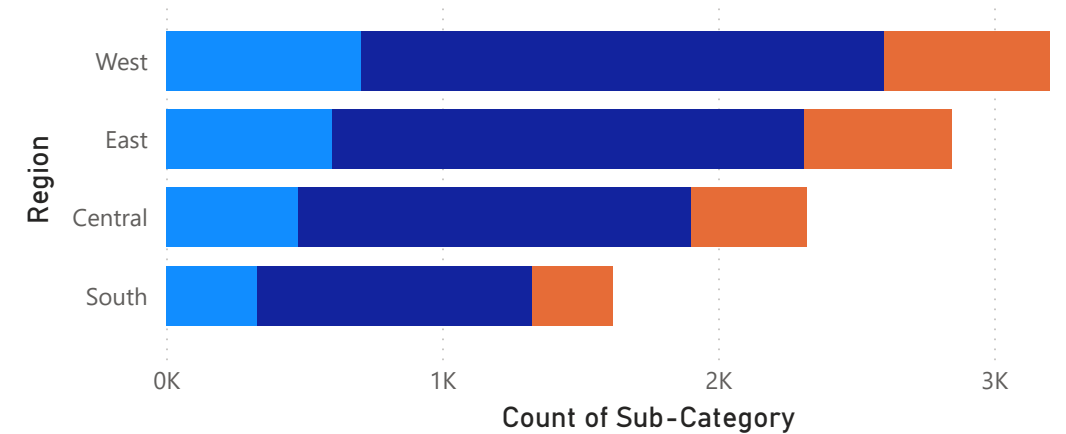


Sum of Sales and Sum of Profit by Region and Category



Count of Sub-Category, Sum of Profit and Sum of Quantity by Region and Category

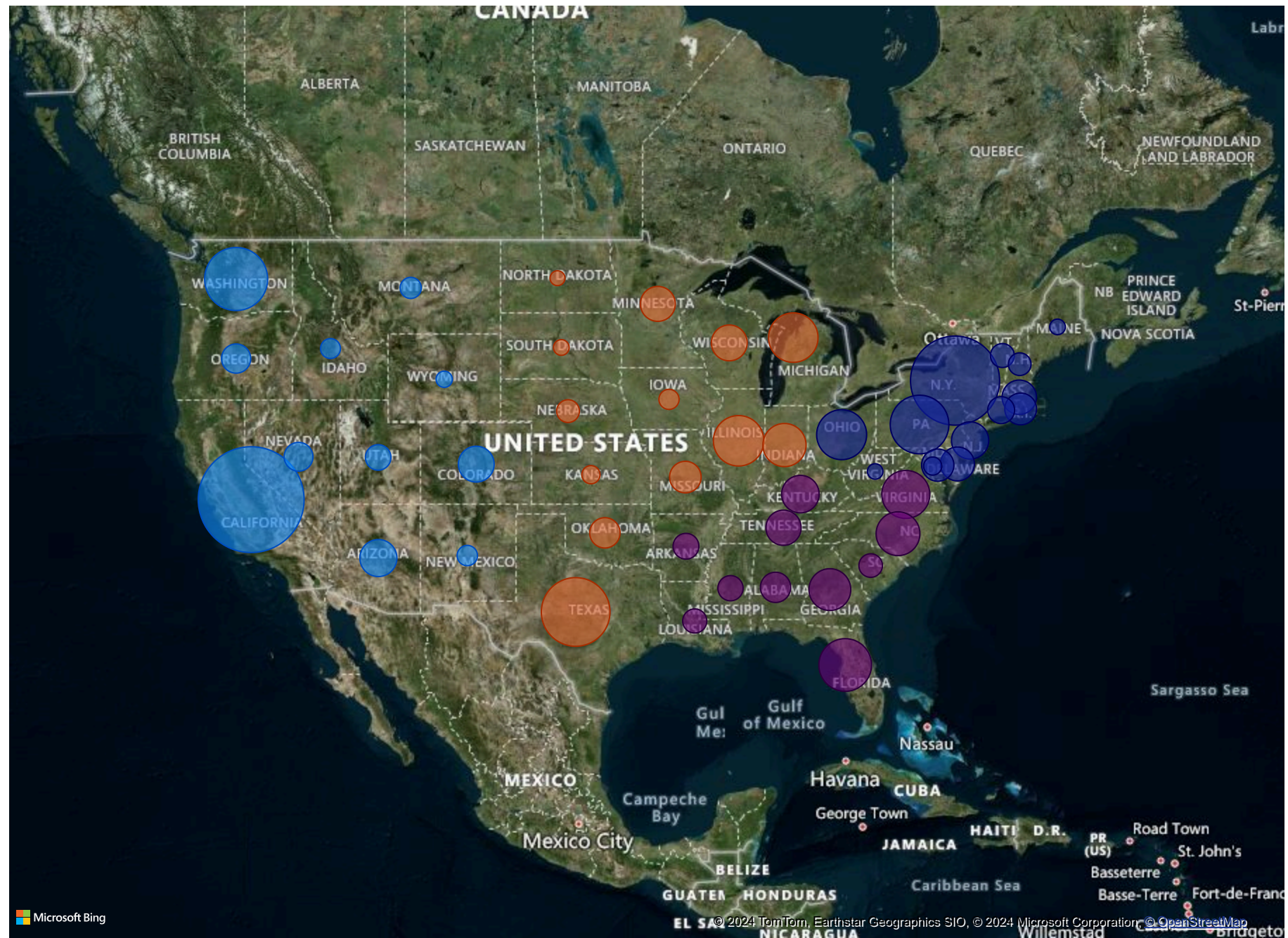
Category ● Furniture ● Office Supplies ● Technology



Auto recovery contains some recovered files that haven't been opened.

[View recovered files](#)




















































Region ● Central ● East ● South ● West



 Auto recovery contains some recovered files that haven't been opened.

[View recovered files](#)



Accessories	 2976	 1,67,380.32	 41,936.64
Appliances	 1729	 1,07,532.16	 18,138.01
Art	 3000	 27,118.79	 6,527.79
Binders	 5974	 2,03,412.73	 30,221.76
Bookcases	 868	 1,14,880.00	 -3,472.56
Chairs	 2356	 3,28,449.10	 26,590.17
Copiers	 234	 1,49,528.03	 55,617.82
Envelopes	 906	 16,476.40	 6,964.18
Fasteners	 914	 3,024.28	 949.52
Furnishings	 3563	 91,705.16	 13,059.14
Labels	 1400	 12,486.31	 5,546.25
Machines	 440	 1,89,238.63	 3,384.76
Paper	 5178	 78,479.21	 34,053.57
Phones	 3289	 3,30,007.05	 44,515.73
Storage	 3158	 2,23,843.61	 21,278.83
Supplies	 647	 46,673.54	 -1,189.10
Tables	 1241	 2,06,965.53	 -17,725.48
Total	37873	22,97,200.86	2,86,397.02