

Hospital Emergency Room Analytics Dashboard

Date

April 1, 2019 - October 31, 2020 ✕

Gender *

3 selections

Race *

7 selections

Hospital Emergency Room Analytics Dashboard

9,216

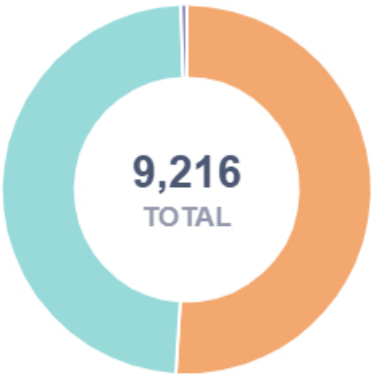
Number of Patients

35.26

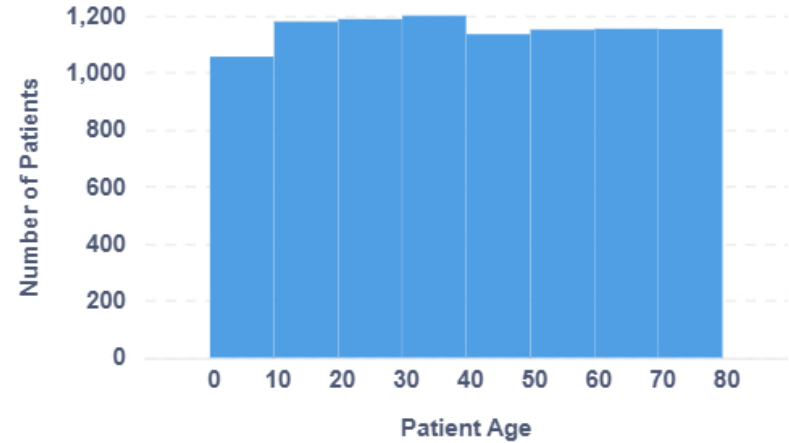
Average Patient Wait-time

Gender Proportion

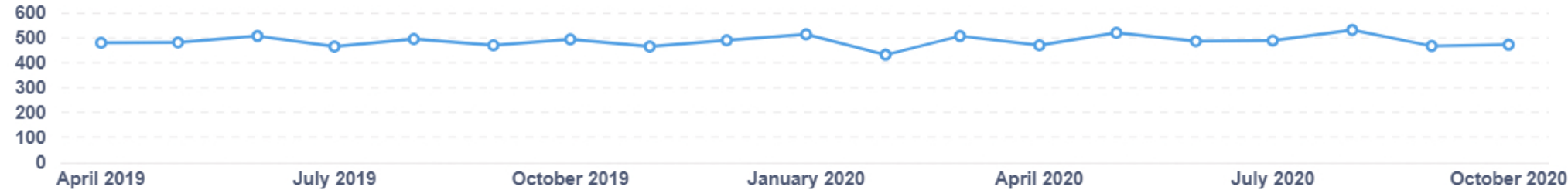
M 51.05%
F 48.69%
NC 0.26%



Number of Patients for Each Age Bracket



Patients per Month



Race Proportion

Percentage of Patients Percentage of Population

